

Credit Card Transaction Report

Q4

Q3

Q2

Q1

Week_Start_Date

All

Revenue

55M

Total Transaction

45M

Transaction Amount

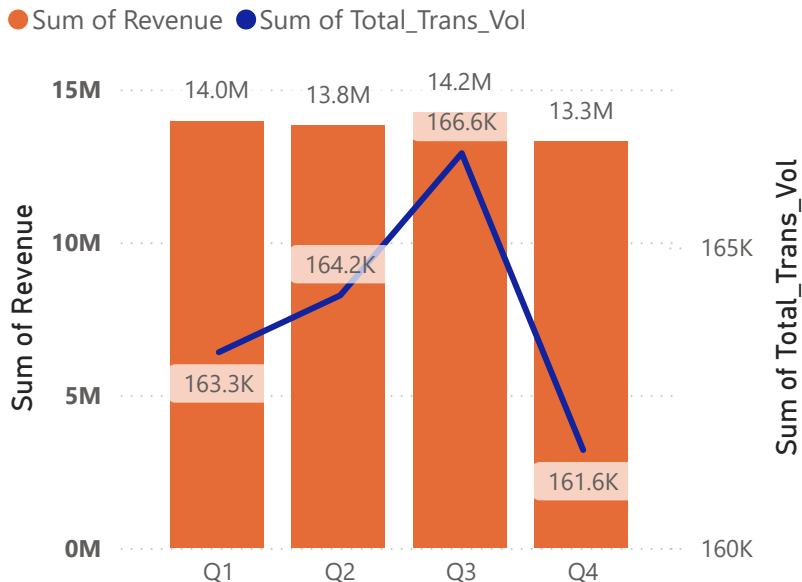
8M

Transaction Count

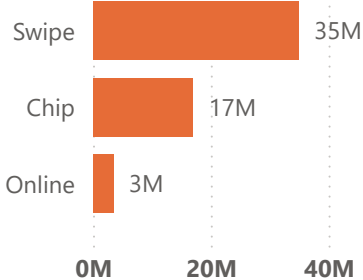
656K

Card_Category	Sum of Revenue	Sum of Total_Trans_Amt	Sum of Interest_Earned
Blue	46,139,397.74	36957875	6495888
Gold	2,454,072.16	2024078	373784
Platinum	1,135,608.05	953314	161629
Silver	5,586,332.28	4586746	812081
Total	55,315,410.23	44522013	7843382

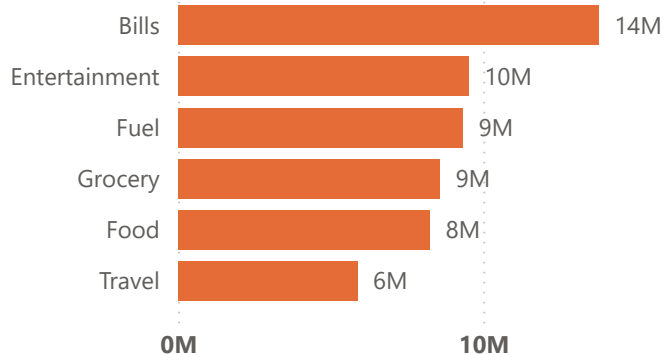
QTR Revenue and total trans count



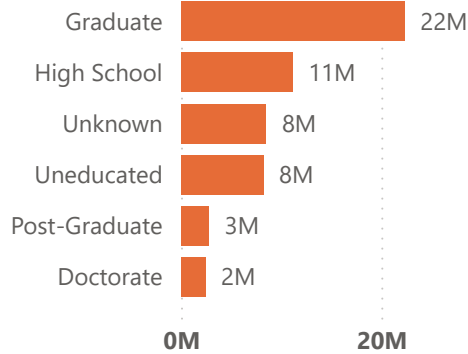
Revenue by Use Chip



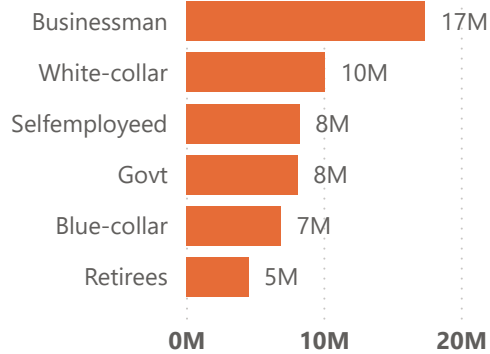
Revenue by Expenditure Type



Revenue by Education Type



Revenue by Customer Job



Customer Acq Cost

