



- ☐ After 5G
- ☐ Before 5G

city\_name



Month After and Before 5G

All



All



3.19K

Total Revenue

1.59K

TR After 5G

190.23

Average ARPU

1.62K

Active Users

56.33

Unsubscribed Users

Monthly trend by Average Revenue

City Name	AR After 5G	AR Before 5G	AR
Mumbai	245.15	244.40	0.31
Delhi	190.82	196.38	-2.8
Kolkata	191.84	192.55	-0.3
Bangalore	169.94	168.67	0.75
Chennai	146.24	150.13	-2.5
Pune	130.12	129.64	0.37
Hyderabad	117.10	118.63	-1.2
Ahmedabad	92.58	94.49	-2.0
Jaipur	70.78	70.09	0.98
Lucknow	66.01	64.83	1.82
Patna	49.46	48.74	1.48
Coimbatore	45.72	45.67	0.11
Chandigarh	30.51	30.68	-0.5
Gurgaon	27.53	27.12	1.51
Raipur	15.86	15.68	1.15

Monthly trend by Avg. Revenue Per User

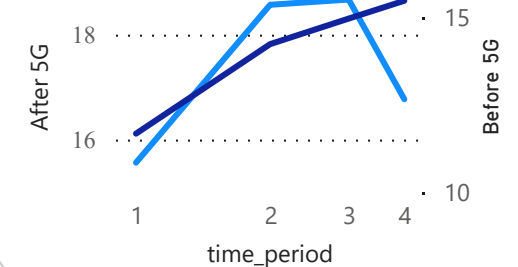
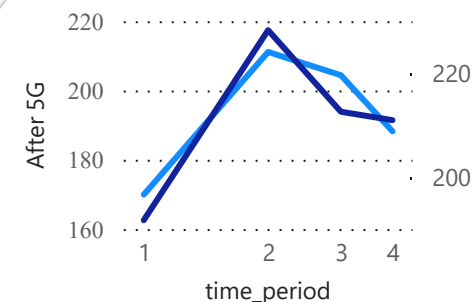
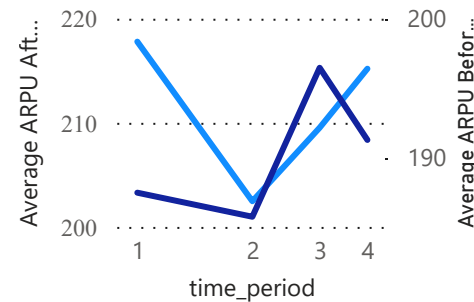
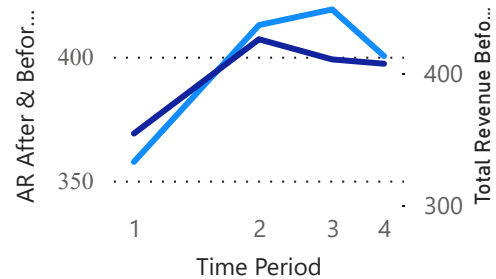
City Name	After 5G	Before 5G	ARPU %
Ahmedabad	214.75	176.25	1.93
Bangalore	209.00	174.75	1.89
Chandigarh	200.75	182.50	1.86
Chennai	197.75	203.00	2.00
Coimbatore	216.50	200.00	2.07
Delhi	214.50	181.50	1.96
Gurgaon	214.50	183.50	1.98
Hyderabad	217.25	196.50	2.02
Jaipur	209.25	195.00	2.00
Kolkata	193.00	183.75	1.89
Lucknow	219.50	203.25	2.04
Mumbai	231.00	196.75	2.10
Patna	231.50	192.50	2.10
Pune	174.25	200.00	1.85
Raipur	225.25	184.25	2.01

Monthly trend by Active Users

City Name	After 5G	Before 5G	AU
Raipur	7.15	8.58	15.73
Gurgaon	12.81	14.74	27.55
Chandigarh	16.01	16.85	32.86
Coimbatore	21.02	23.17	44.19
Patna	21.35	25.45	46.80
Lucknow	32.55	31.71	64.26
Jaipur	34.14	36.14	70.28
Ahmedabad	43.38	53.51	96.89
Hyderabad	56.07	60.60	116.67
Pune	76.16	64.51	140.67
Chennai	74.17	73.91	148.08
Bangalore	83.08	96.54	179.62
Delhi	89.10	108.17	197.27
Kolkata	99.36	104.31	203.67
Mumbai	107.35	125.34	232.69

Monthly trend by Unsubscribed Users

City Name	After 5G	Before 5G	UU%
Ahmedabad	3.86	3.32	7.18
Bangalore	6.89	5.71	12.60
Chandigarh	1.50	1.03	2.53
Chennai	7.08	5.17	12.25
Coimbatore	1.96	1.55	3.51
Delhi	8.98	7.70	16.68
Gurgaon	1.02	0.91	1.93
Hyderabad	5.33	3.86	9.19
Jaipur	3.40	2.23	5.63
Kolkata	8.86	6.93	15.79
Lucknow	3.06	1.72	4.78
Mumbai	8.37	9.58	17.95
Patna	1.89	1.71	3.60
Pune	6.74	4.34	11.08
Raipur	0.63	0.57	1.20





☐ After 5G  
☐ Before 5G

city\_name  
All

Month After and Before 5G  
All

1.95K

Revenue

83.04K

Market Value

