

# Analysis of Crime Data and The UK Police is bias?

Jay Patel  
dept. Mathematical Sciences  
University of Essex  
jp20503@Essex.ac.uk

**Abstract**—In the United Kingdom, since 2011 data concerning singular police recorded wrongdoings are made plainly offered to the overall population by means of the police. The UK site. To monitor the arrangement protection of casualties this data is put away in such a way that the security of this information is kept up in all regards. This paper looks at the conduct of different cops and attempts to dissect the police individual follow up on different factors like sexual orientation, age, identity, and so on For the legitimate information investigation, some pre-preparing has been done on information that is openly accessible. The focal point of the work is to understanding the components at a few time spans to enquire about future confusions. It ought to conjointly work with put forth a defense for why a few officials don't methodically apply best practices (for example strong contingent convictions) versus officials World Health Organization constantly apply writing predictable practices to their meetings (for example information reliable convictions). This paper is coordinated into the accompanying areas: Introduction – It indicates the need and the inspiration driving the examination. Writing Survey – It indicates the foundation work that has been completed for the examination. It additionally gives a definite portrayal of the past works and exploration did work now. Results and Analysis – It indicates the exploratory aftereffects of the work been done and furthermore gives the results of the examination.

**Index Terms**—The UK police, bias, Behaviour, city of London, Data analyses, and visualisation.

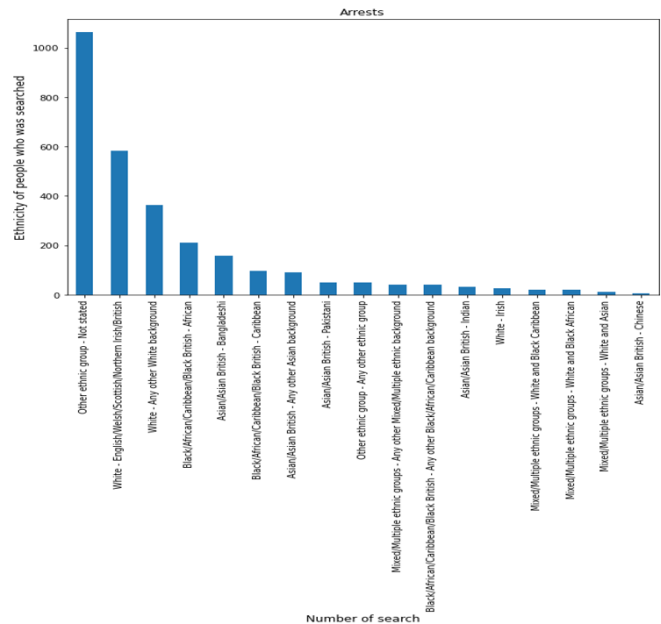
## I. INTRODUCTION

In the United Kingdom, white individuals have more freedom contrast with Black and Asian individuals which are bound to be halted and looked by police. In this work, two pattern factors are centered, for example, ethnic creations for wrongdoing through which police can bargain and the territories at which police can watch, in view of a board of not many quests by a few law requirement authorities at a genuine English law authorization office. We have a pattern to show that by far most of officials direct unnecessary historical verifications on ethnic minorities. Nonetheless, we should take note of that individual officials' over-looking can't represent the entirety of the over-portrayal of ethnic minorities in pause and search: over watching of minority zones is likewise a critical issue. spoiled the pursuit predisposition, we find that the over-portrayal of Asian individuals in pause and search is to a great extent due to over-watching, while the over-portrayal of Black individuals could be because of a combination of official and watch sway, with official inclinations contributing the most.

Identify applicable funding agency here. If none, delete this.

In the present situation, wrongdoing is expanding step by step, and the quantity of cases in different criminal operations is expanding dramatically. Because of this enormous crime percentage, the examination done on the conduct of the police on different viewpoints can assist different authorities with anticipating police activities as False or True. The primary target of this examination is to break down the informational index which is freely accessible and attempts to determine whether the UK police is one-sided or impartial.

The informational collections utilized for the investigation are accessible on the authority site <https://data.police.uk/information/>. This informational collection incorporates different records of various sorts of crimes being recorded in different urban areas.



## II. BACKGROUND

Many exploration has been done to research the wrongdoing occurring around the country. A new report was finished by Prieto-Hodge et al. addresses the different strategy recommendations which can inspect the issue of police viciousness. [1]. Spatial wrongdoing investigation has been finished by Lisa Thompson et al. with the wrongdoing information and the paper focuses on ensuring the casualties that have occurred in various areas and furthermore diminishing the spatial precision. [2]. Anthony Quinn et al. has proposed a work that has been identified with how police officer has been

responded to the wrongdoing winning across the city. [3]. A few different works have additionally been done to diminish the viciousness and to diminish the police mediation's in the ordinary public. With the investigation of those examination works some exploration questions can be outlined and are as given underneath:

- Which part or location has been affected by the crime the most?
- What type of crime activity has been happened?
- Whether the crime has reduced or increased over the period of years?

The above questions can be addressed using the analysis of the publicly available data using some tools and techniques of data.

### III. METHODOLOGY

#### A. Data Preparation

Wrongdoing information that were recorded by police were given by the Police of West Midlands for the years 2017 to 2020. There are information about numerous wrongdoings that occurred in that specific area is taken for investigation. The information has been assessed to discover the various classes of Crime and their mix which could be utilized for correlation investigation. The wrongdoing information which depends on postcode, OA, LSOA, and MSOA has been finished. The distribution of Crime information occurs for the accompanying three reasons as indicated by the arrangement of Chaney. The arrangement is summed up as underneath:

- To increase the crime statistics in the mind of public.
- To improve the service of police to the public.
- To make the public to engage and make the public to participate in crime prevention methods.

According to the data of Police, the number of crimes that have happened around a particular geographic location is as shown in the figure.

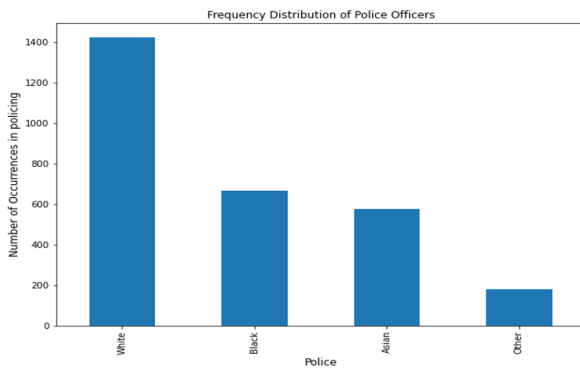


Figure 3: Ethnicity wise distribution

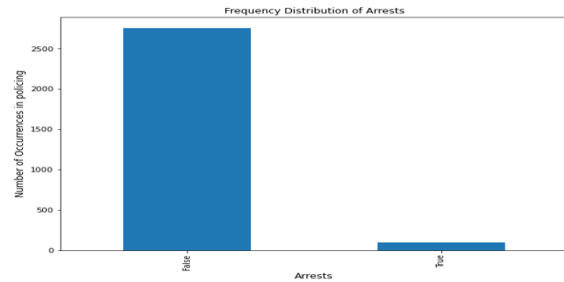


Figure 4: Number of True and False arrests

#### B. Data Analysis

In this way the information has been envisioned and now it tends to be dissected through many AI models. The information can be applied to a strategic relapse classifier to check for information uprightness and it is utilized to discover a connection between the quantities of factors in the informational index.

### IV. RESULT

This segment indicates the outcome which is produced during the exploration. I'm doing some information perception and statics utilizing the table and charts while It incorporates different sort of data, for example, the quantity of Male or Female police people, age-wise number of Person, identity insightful number of people, and so on . Directly on the information I use partner work system to breakdown the qualities like Gender, race, and Officer-characterized nationality. at last, discover UK police predisposition information through sex and race.

As per the examination done in the exploration, it is indicated that there is 1052 man in the age gathering of 18 to 24, 954 people in the age gathering of 25 to 34, 646 people have age over 34, 213 people had matured in the scope of 10 to 17 and 3 people were there younger than 10. From the examination done it is seen that the bogus capture rate is very high when contrasted with the genuine cases, in this manner we can infer that the strategy used by the police for different wrongdoing examinations isn't

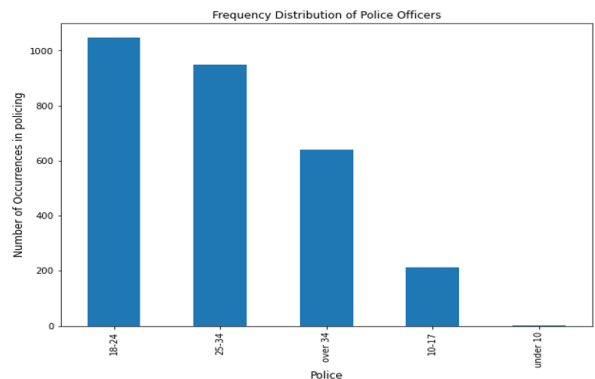


Figure 2: Age wise distribution of Persons

right.

Out[77]:

	n_total	n_warnings	n_penalty	n_arrests	penalty_per_warning	arrest_rate
Gender						
Female	269.0	16.0	2.0	47.0	0.125000	0.174721
Male	2581.0	149.0	10.0	466.0	0.067114	0.180550

**Figure 6: Male and Female Ratio**

	n_total	n_warnings	n_penalty	n_arrests	penalty_per_warning	arrest_rate
Officer-defined ethnicity						
Asian	577.0	36.0	5.0	94.0	0.138889	0.162912
Black	668.0	37.0	2.0	136.0	0.054054	0.203593
Other	181.0	4.0	2.0	38.0	0.500000	0.209945
White	1424.0	88.0	3.0	245.0	0.034091	0.172051

**Figure 9: Ethnicity Wise data**

As a result, I am doing some information representation and statics utilizing the table and charts while on the sex, race, age, and Officer-characterized identity get some repeatable information on it. Directly on the information, I use partner work strategy to separate the qualities like Gender, race, and Officer-characterized nationality. at long last, discover UK police predisposition information through sex and race.

## V. CONCLUSIONS

The result of the exploration is that the police of the United Kingdom are sex one-sided just as Racial Biased. The aftereffect of the examination can be used in starting the cycle of the examination for any crime. Later on, some further developed procedures can be utilized to determine the degree of business.

## VI. REFERENCES

- 1) P. Hodge, "A Tale of force: Examining Policy Proposals to address the issue of Police Violence," SSRN, 2020.
- 2) L. Thompson, "UK open-source crime data: accuracy and possibilities for research," Cartography and Geographic Information Science, pp. 97-111, 2015.
- 3) A. Quinn, "An exploration of the progress of open crime data: how do ongoing limitations with the Police.UK website restrict a comprehensive understanding of recorded crime?" Policing and Society, pp. 455-470, 2019.
- 4) S. a. L. T. Chaney, "Engagement, Empowerment, and Transparency: Publishing Crime Statistics Using Online Crime Mapping," Policing: A Journal of Policy and Practice, vol. 6, no. 3, pp. 228-239, 2012.