

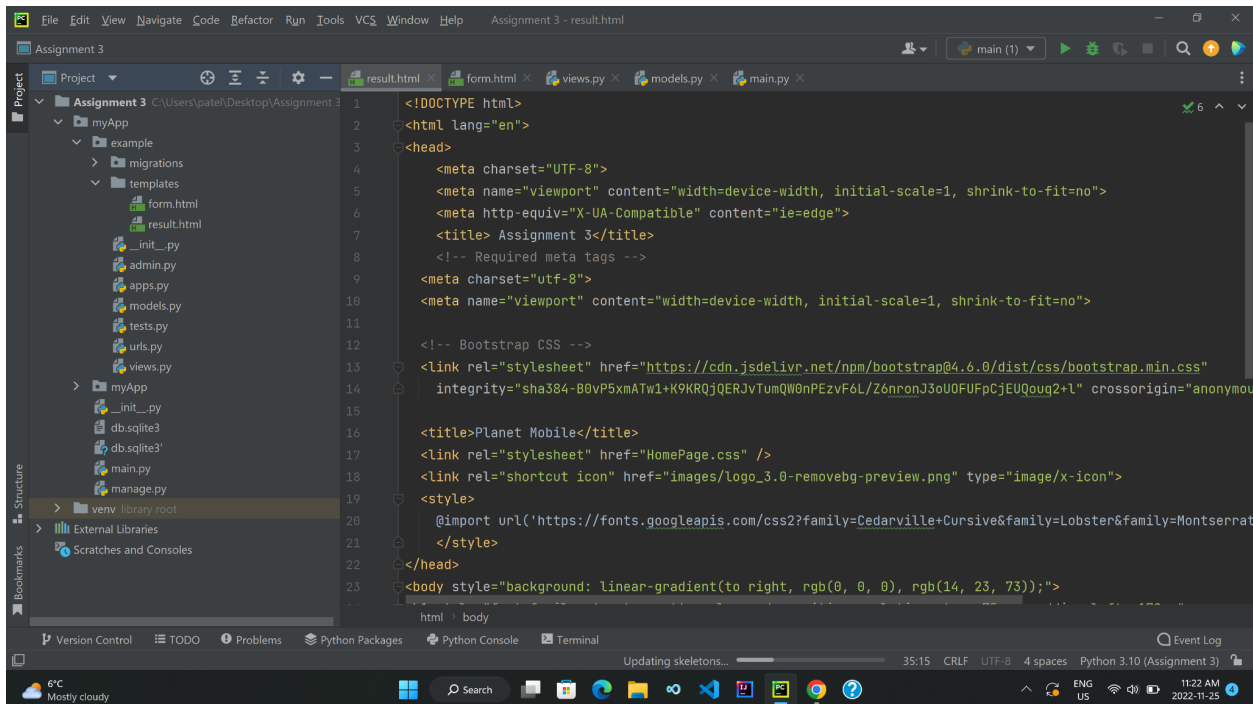


Software Design & Architecture  
Assignment - 3

CRN - 43963  
Group 30

Aqsa Asif  
Meet Patel  
Shahab Zafar

# 1. Screenshots for the code:

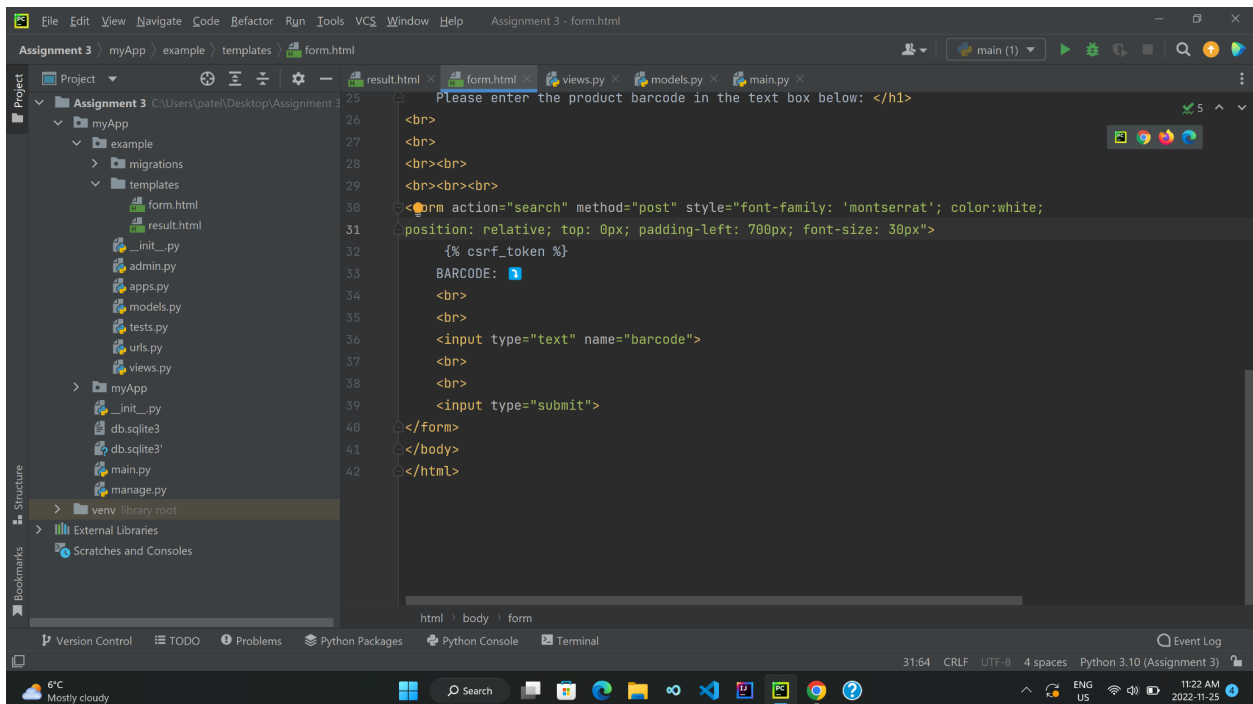


This screenshot shows the VS Code editor with the 'result.html' file open. The file contains HTML code for a web page titled 'Planet Mobile'. The code includes a DOCTYPE declaration, HTML and head tags, meta tags for charset, viewport, and compatibility, a Bootstrap CSS link, a title, a stylesheet link, a shortcut icon link, a style tag with a Google Font import, and a body tag with a background gradient. The project structure on the left shows a 'myApp' directory with 'example' and 'templates' subdirectories, and a 'myApp' directory with various Python files.

```
<!DOCTYPE html>
<html lang="en">
<head>
  <meta charset="UTF-8">
  <meta name="viewport" content="width=device-width, initial-scale=1, shrink-to-fit=no">
  <meta http-equiv="X-UA-Compatible" content="ie=edge">
  <title> Assignment 3</title>
  <!-- Required meta tags -->
  <meta charset="utf-8">
  <meta name="viewport" content="width=device-width, initial-scale=1, shrink-to-fit=no">

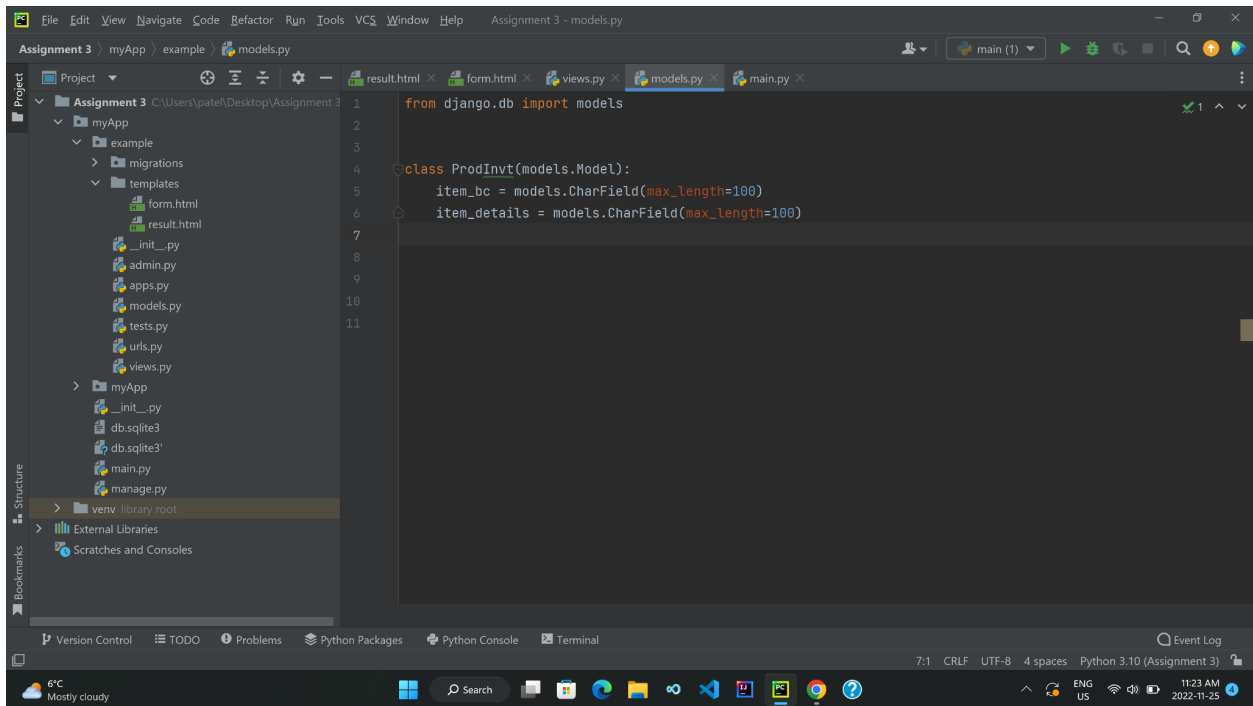
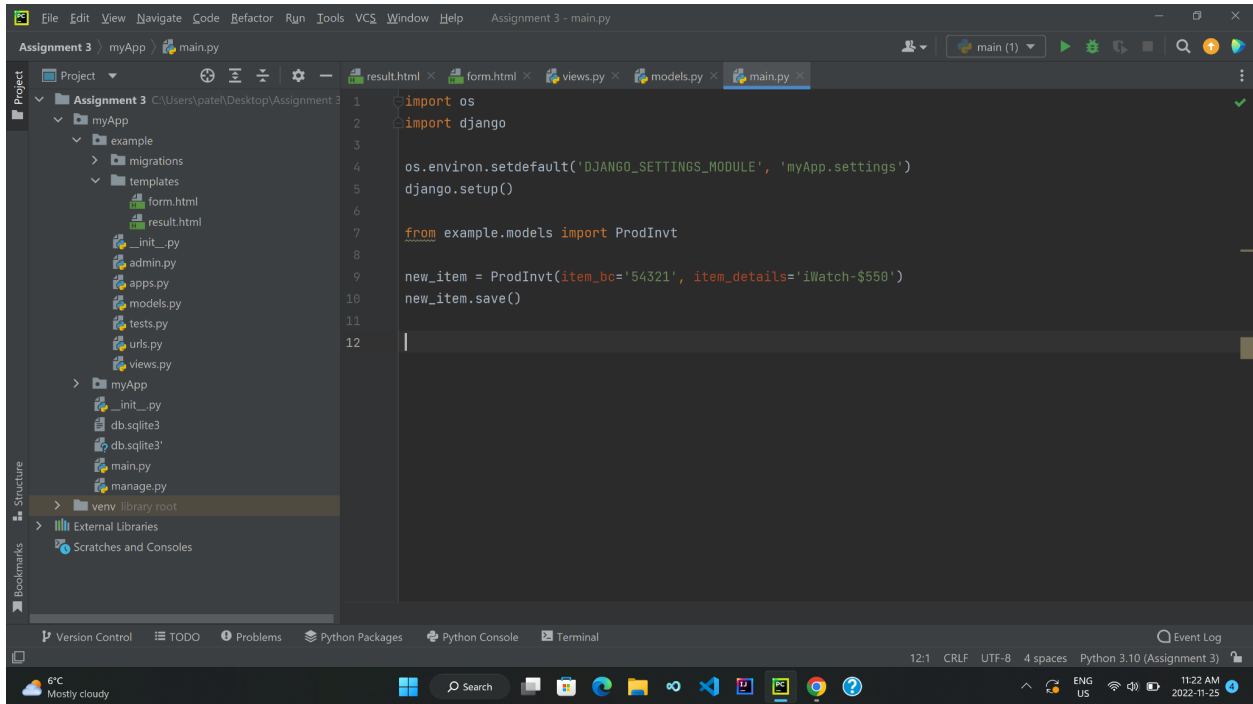
  <!-- Bootstrap CSS -->
  <link rel="stylesheet" href="https://cdn.jsdelivr.net/npm/bootstrap@4.6.0/dist/css/bootstrap.min.css"
    integrity="sha384-B0vP5xmATw1+K9KRQjQERjvTumQW0nPEzvF6L/Z6nronJ3oU0FupcJcEUGouq2+L" crossorigin="anonymous">

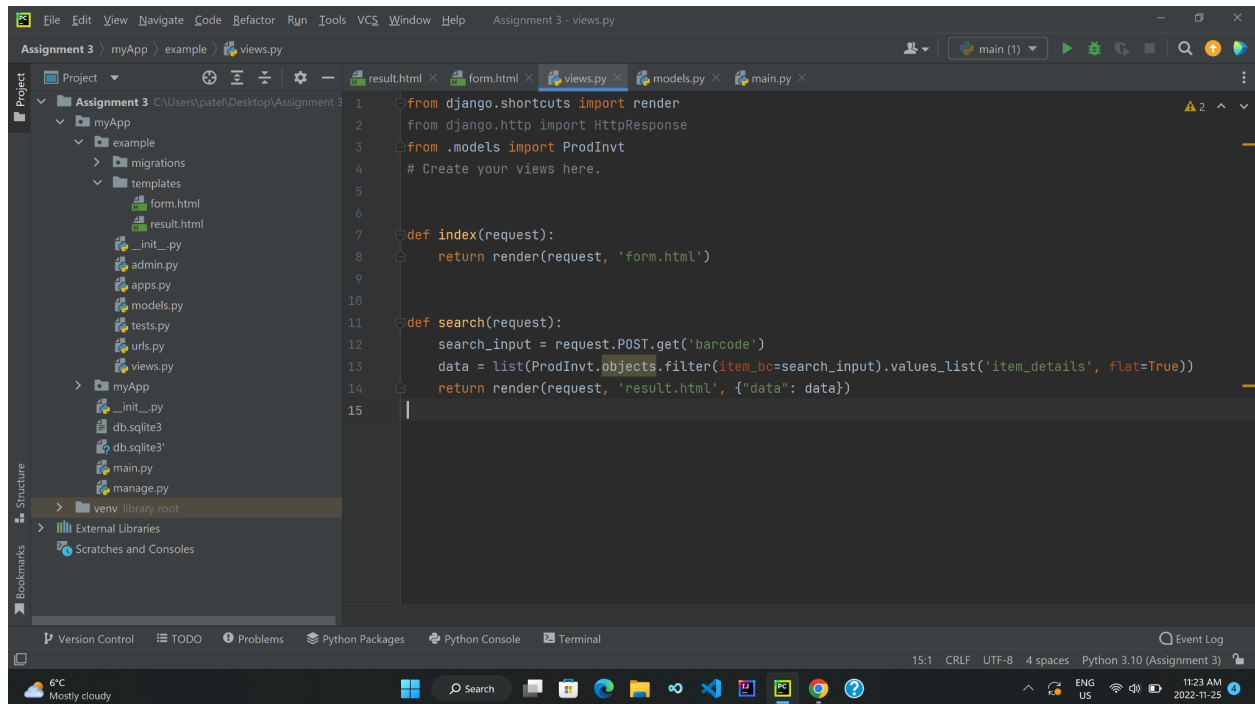
  <title>Planet Mobile</title>
  <link rel="stylesheet" href="HomePage.css" />
  <link rel="shortcut icon" href="images/logo_3.0-removebg-preview.png" type="image/x-icon">
  <style>
    @import url('https://fonts.googleapis.com/css2?family=Cedarville+Cursive&family=Lobster&family=Montserrat');
  </style>
</head>
<body style="background: linear-gradient(to right, rgb(0, 0, 0), rgb(14, 23, 73));">
```

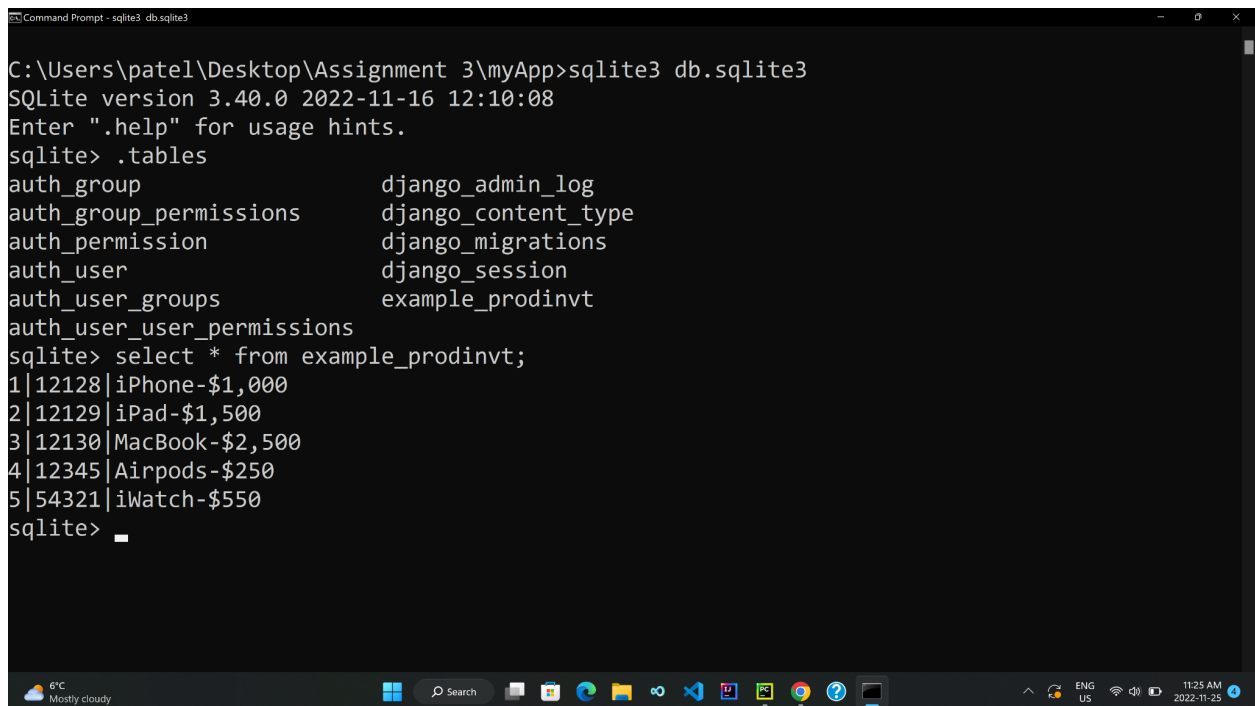
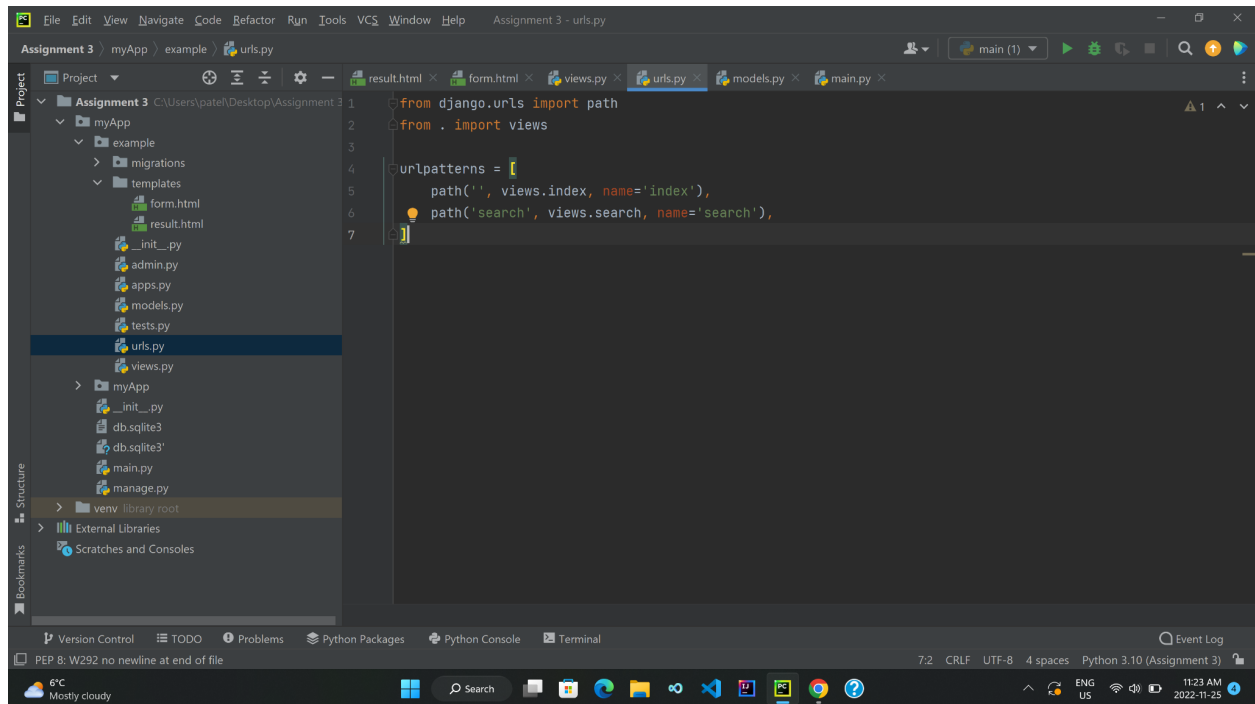


This screenshot shows the VS Code editor with the 'form.html' file open. The file contains HTML code for a form titled 'Please enter the product barcode in the text box below:'. The code includes a form with a search button, a text input field, and a submit button. The form is styled with a font-family of 'montserrat' and a color of white. The project structure on the left shows a 'myApp' directory with 'example' and 'templates' subdirectories, and a 'myApp' directory with various Python files.

```
Please enter the product barcode in the text box below: </h1>
<br>
<br>
<br><br>
<form action="search" method="post" style="font-family: 'montserrat'; color:white;
position: relative; top: 0px; padding-left: 700px; font-size: 30px">
  {% csrf_token %}
  BARCODE:
  <br>
  <br>
  <input type="text" name="barcode">
  <br>
  <br>
  <input type="submit">
</form>
</body>
</html>
```







## 2. Screenshots for the Output:

