

# Credit Card Transaction Report

Revenue

55M

Amount

45M


Total Interest

7.8M

Count

656K

Card_Category	Sum of Revenue	Sum of Total_Trans_Amt	Sum of Interest_Earned
Blue	46139398	36957875	6,495,887.74
Gold	2454072	2024078	373,784.16
Platinum	1135608	953314	161,629.05
Silver	5586332	4586746	812,081.28
Total	55315410	44522013	7,843,382.23



Week\_Start\_Date

All

Silver Blue Gold Platinum

F

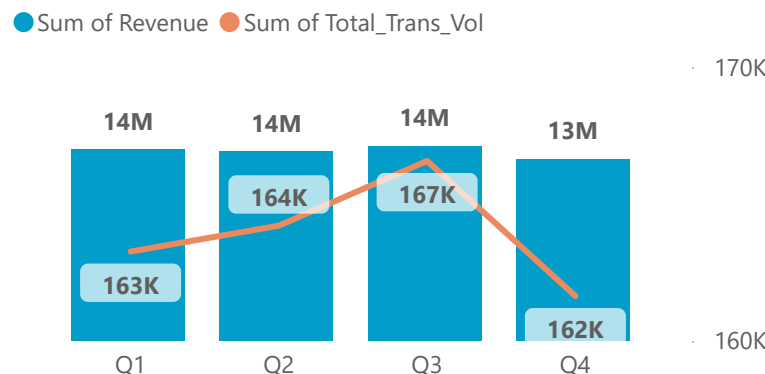
M

Medium

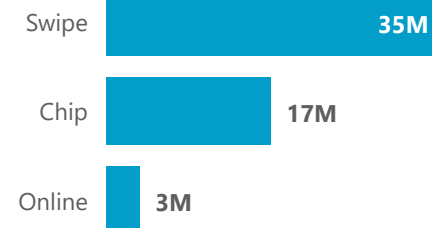
Low

High

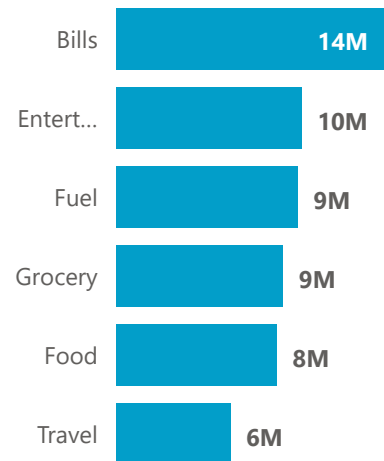
QTR Revenue and Total Transaction Count



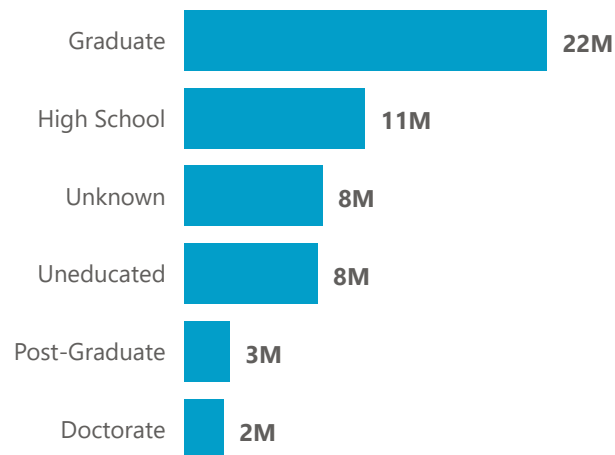
Revenue by Use Chip



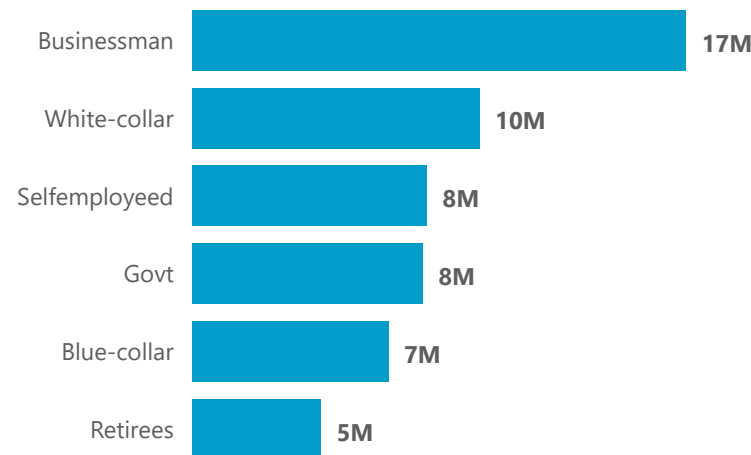
Revenue by Exp Type



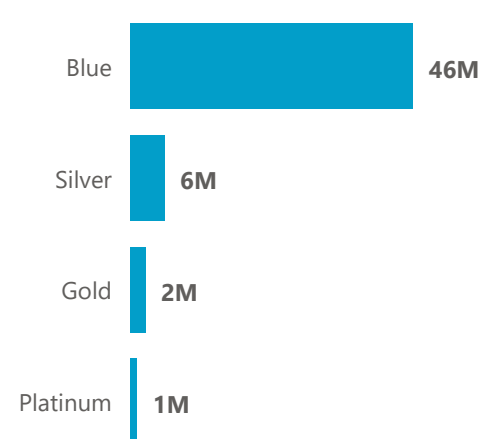
Revenue by Education\_Level



Revenue by Customer\_Job



Revenue by Card\_Category



# Credit Card Customer Report

Revenue

55M

Total Interest

7.8M

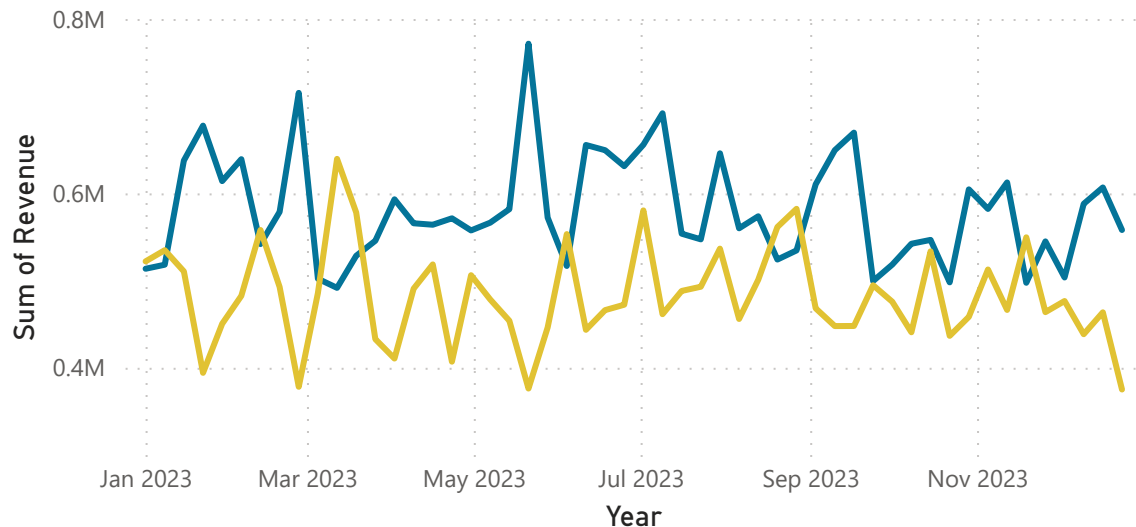
Total Income

576M

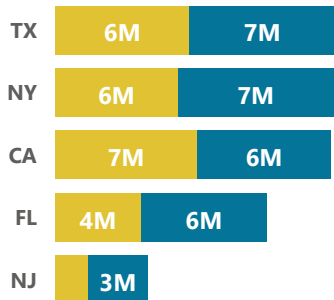
CSS

3.19

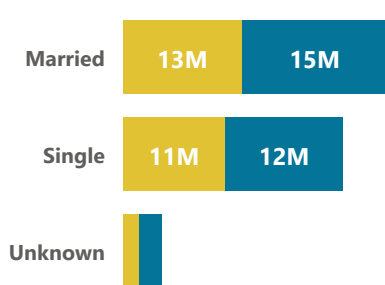
Revenue by Week



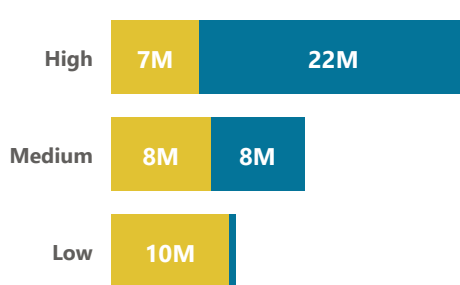
Top 5 States by Revenue



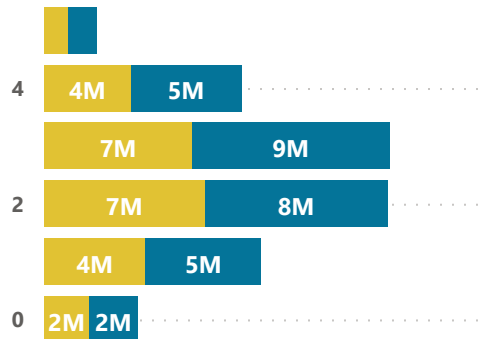
Revenue by Martial Status



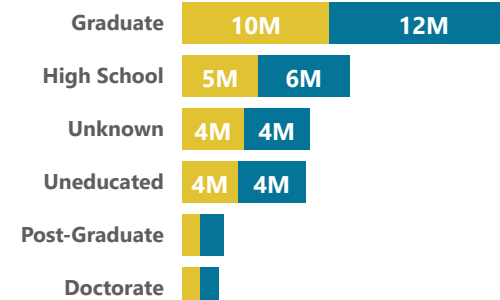
Revenue by Income Group



Revenue by Dependent Count



Revenue by Education Level



Q4

Q3

Q2

Q1

Week\_Start\_Date

All

Swipe

Online

Chip

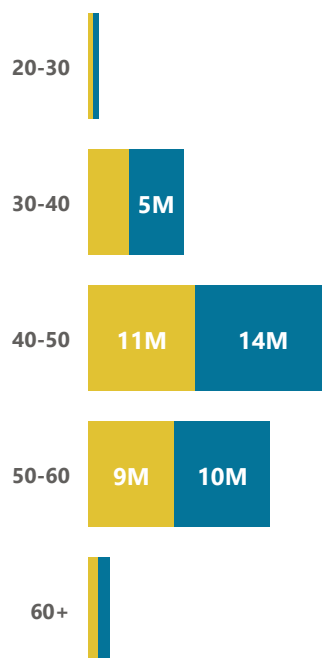
Silver

Blue

Gold

Platinum

Revenue by Age\_Group



M

30M

F

25M

Customer_Job	Sum of Revenue	Sum of Interest_Earned	Sum of I
Blue-collar	6904279	952,800.57	722
Businessman	17387832	2,539,390.31	1869
Govt	8111701	1,160,016.37	887
Retirees	4535184	630,359.24	486
Selfemployed	8261758	1,119,741.81	753
White-collar	10114656	1,441,073.93	1039
Total	55315410	7,843,382.23	5759