






भारतीय विमानपत्तन प्राधिकरण
('ए' मिनी रत्न – श्रेणी - 1 सार्वजनिक क्षेत्र का उद्यम)
AIRPORTS AUTHORITY OF INDIA
('A' MINI RATNA – CATEGORY – 1 PUBLIC SECTOR ENTERPRISE)
राजीव गांधी भवन, सफदरजंग हवाई अड्डा, नई दिल्ली – 110003
RAJIV GANDHI BHAWAN, SAFDARJUNG AIRPORT, NEW DELHI-110003
ADVERTISEMENT NO. 05/2023

ADMIT CARD

NAME OF THE CANDIDATE: PATIL CHAITANYA RAJIV SUNITA	Post Applied:	Junior Executive (Air Traffic Control)	
	Candidate's Roll No:	135038014349	
	Application Ref No:	AAI230316764	
	D.O.B.:	16-03-2002	
FATHER'S NAME: RAJIV	Category:	UR	 (Signature of Candidate)
	Subcategory:	N.A	
	Gender:	Male	
NAME & ADDRESS OF TEST / EXAM CENTRE: ION Digital Zone IDZ Powai Aurum IT Park, Morarji nagar, near Hotel Ramada,Powai, Mumbai, Maharashtra, India - 400087	Date, Day and Time of Examination:	27/12/2023 WEDNESDAY 4:30 PM - 6:30 PM	 (Examination Authority)
	Reporting Time:	03:00 PM	
	Gate Closing Time: (No late coming will be allowed)	04:00 PM	

A PARAGRAPH WILL APPEAR ON YOUR COMPUTER SCREEN IMMEDIATELY BEFORE STARTING THE EXAM. THIS PARAGRAPH CONTAINS SOME SENTENCES/WORDS, NUMERICALS AND JUMBLED WORDS. THIS PARAGRAPH MAY BE REPRODUCED VERBATIM IN THE SPACE GIVEN BELOW:

Please write the statement in the box right below:

"I do hereby declare that all the information furnished above is true to the best of my knowledge and I am the same candidate appearing in the exam whose photograph & sign are appearing above"

(Signature of candidate)
[To be done in presence of Invigilator]

(Invigilator Signature)

Admit Card to be collected by Invigilator

PLEASE READ THE FOLLOWING IMPORTANT INSTRUCTIONS CAREFULLY






Things to be brought compulsorily for the CBT to examination centre

- | | |
|----------------------------------|--|
| ✓ Printed copy of E-Admit Card | ✓ Original Photo ID proof as mentioned at instructions below |
| ✓ PET water bottle (transparent) | ✓ Ball point pen with 2 Passport size photographs |

1. The candidate must bring printout of this E-Admit Card to the allocated examination centre on the Date and Time mentioned above along with at least one valid **ORIGINAL PHOTO IDENTIFICATION CARD** viz. Voter Identity Card, Driving License, PAN Card, Passport, Aadhaar Card, Employer ID (Government) issued by Government Authorities. **(NO COLOUR PHOTOCOPY / SCANNED COPY / SOFT COPY OF THE IDENTITY CARD SHALL BE ACCEPTED UNDER ANY CIRCUMSTANCES)**. No candidate will be allowed entry without valid E-Admit Card and Photo Identification Card (in original).
2. The E-Admit Cards are also made available on AAI website: www.aai.aero for downloading and printing by candidates. In case your E-Admit card is without photograph/showing blur photo, you are advised to bring 02 recent passport / stamp size photographs at the examination centre along with photo identification proof for pasting in attendance sheet / admit card by the Invigilator.
3. **NO REQUEST FOR CHANGE IN EXAMINATION DATE/SESSION/CENTRE/VENUE/CITY WILL BE CONSIDERED UNDER ANY CIRCUMSTANCES.** The Computer Based Test will be held as per the Date/Day/Time mentioned above and the candidate is required to reach/report at examination centre as per reporting time mentioned above.
4. The Online Examination will be of 120 Minutes and shall consist of Objective Type 120 Questions with 4 Multiple Choice Responses (Answers) out of which candidate has to choose one correct response (answer) only. Each question shall carry One Mark. **There shall be No Negative Marking for given any wrong answer.**
5. Candidates are advised to reach their allotted examination centre on or before reporting time as mentioned in E-Admit Card so that entry formalities i.e., Registration of candidates and frisking can be done prior to allotment of computer nodes for appearing in examination. The entry gates of examination centre will be closed half an hour before the exam commencement time. **NO LATE COMING IS ALLOWED UNDER ANY CIRCUMSTANCES.**
6. The candidates should check the particulars viz., Name, Date of Birth, Category, Sub-category, etc. mentioned in this E-Admit Card carefully and eligibility in all respects as per recruitment in **Advertisement No: 05/2023**. The registered candidates may log grievances, if any, **with Recruitment Help Desk Tel :+91 9513632711 from 10 AM to 05 PM on working days and on the helpdesk tab integrated in the application Portal.**
7. In case of any grievance regarding admit card or any other details, candidate is advised to personally report at the **'Facilitation Counter' on 26/12/2023 from 10.00 AM to 02.00 PM** with copies of documentary proofs i.e., copy of online application form, certificate, testimonials, etc along with **two (2) passport/stamp size photographs** and photo identity card so that necessary action can be taken. The address of the 'Facilitation Counter' will be posted on **AAI website** for information to candidates.
8. Your candidature in the whole recruitment/selection process is **"PURELY PROVISIONAL"** pending scrutiny of your eligibility as mentioned in the **Advertisement No: 05/2023** for the post. In case, it is found at any stage of selection that the candidate does not fulfill the eligibility criteria and any information provided by the candidate is found to be false or is not in conformity with the eligibility criteria mentioned in the advertisement including Age, Caste Category, Sub-Category, Application Fee, Educational Qualification, etc. the candidature of such a candidate will be rejected at any stage of selection process and even after appointment.
9. **The candidate should bring print out of E-Admit Card, Identity Proof (in original), 2 recent colour passport/stamp size photographs, PET water bottle (transparent) and Ball Point Pen to the Examination Centre. In case of post marriage change in name, the candidate must bring the original matriculation certificate along with marriage registration certificate / other documentary proof (in original) to establish the Identity after marriage.**
10. Frisking will be done at entry gates and during examination. Candidates are strictly advised not to bring any electronic devices viz., mobile or cellular phones, electronic gadgets, earphones or microphones or electronic watches, electronic or non-electronic communication devices, handbags, purse, calculator, log-tables/pager, digital diary, book/notes etc which are strictly prohibited in the examination centre. If any candidate is found in possession of any of these devices/documents, his/her candidature is liable to be disqualified. Candidates are also advised not to bring any valuable costly items to the examination centre as arrangement of safe keeping of the same cannot be assured and exam centre will not be responsible for safe custody, loss or theft.
11. The candidate should retain a copy of their E-Admit Card carefully for future record & reference as the details of same may be required to be produced at the time/stage of interview and verification of applications.
12. Once the Candidate's Registration and Capturing of Photograph/Biometric are done at Registration Desk, the Candidate should proceed to the allocated computer node and should not leave the Examination Hall/Room till the Computer Based Test is over. **After the completion of computer-based test, the candidates should appear for exit verification/photograph capturing & handover this e-admit card to invigilator without which he/she should not leave the examination hall/room.** The candidate should ensure that photograph is captured properly during exit verification as your photograph captured during CBT may be verified during the remaining stages of selection process.
13. The User ID and Password for the Computer Based Test (CBT) will be provided to the Candidate 10minutes before the commencement of examination at their respective computer terminal. The Candidate will be required to enter Login ID and Password which will be provided at examination centre to appear for Computer Based Test. Please ensure that your name, photograph appearing on the computer screen are correct after Login.
14. Any query/objection related to any question and its option(s)/answer by the candidates will be addressed only through ONLINE 'Objection Link' within three (03) days from the date, when the details of the said link are provided at AAI website: www.aai.aero. Communication in this regard will be sent to all the candidates, who have attended the online examination on their registered Email ID and through mobile alerts. Any representation thereafter, in this regard will not be entertained. Objection/complaint received through any other mode of communication/ channel will not be entertained under any circumstances.
15. Anyone found to be disclosing, publishing, reproducing, transmitting, storing or facilitating transmission and storage of test contents in any form or any information therein in whole or part thereof or by any means i.e., verbal or written, electronic or mechanical or taking away the papers supplied in the examination centre or found to be in unauthorized possession of test content will be considered as serious misconduct and will be debarred/disqualified from examination. AAI will take disciplinary and legal action as per rules and such cases will be reported to police, if necessary.
16. The candidates should regularly visit AAI website www.aai.aero for latest updates through notifications, instructions, circulars related to this recruitment process.

ONLINE EXAMINATION INSTRUCTIONS (for CBT)

1. Total duration of examination is as mentioned in the E-Admit card.
2. The clock will be set at the server. The countdown timer in the top right corner of screen will display the remaining time available for you to complete the examination. When the timer reaches zero, the examination will end by itself. You will not be required to end or submit your examination.
3. The Question Palette displayed on the right side of screen will show the status of each question using one of the following symbols:

-  You have not visited the question yet.
-  You have not answered the question.
-  You have answered the question.
-  You have NOT answered the question, but have marked the question for review.
-  The question(s) "Answered and Marked for Review" will be considered for evaluation.

Note : The Marked for Review status for a question simply indicates that you would like to look at that question again. ***In case of symbol no. 5, if a question is answered and Marked for Review, your answer for that question will also be considered in the evaluation since there is No Negative Marking for given wrong answer in this CBT exam.***

Navigating to a Question :

4. To answer a question, do the following:
 - a. Click on the question number in the Question Palette to go to that question directly.
 - b. Click on **Save & Next** to save your answer for the current question and then go to the next question.
 - c. Click on **Mark for Review & Next** to save your answer for the current question, mark it for review, and then go to the next question.
 - d. **Caution:** Note that your answer for the current question will not be saved, if you navigate to another question directly (**without saving the answer**) by clicking on its question number.

Answering a Question :

5. Procedure for answering a multiple choice type question:
 - a. To select your answer, click on the button of one of the options.
 - b. To deselect your chosen answer, click on the button of the chosen option again or click on the **Clear Response** button.
 - c. To change your chosen answer, click on the button of another option.
 - d. To save your answer, you **MUST** click on the **Save & Next** button.

Note : To mark the question for review, click on the **Mark for Review & Next** button. ***In case of symbol no. 5, if a question is answered and Marked for Review, your answer for that question will also be considered in the evaluation since there is No Negative Marking for given any wrong answer in this CBT exam.***