

Phase 2

State/UT Wise Analysis on Crimes in India

Note: Data has been collected from Chat GPT and New Bing (Microsoft)

- 2.1 Analysis of Literacy Rate vs Total Crimes.
- 2.2 Analysis of the type of crime vs each state vs Literacy rate.
- 2.3 Analysis of year-on-year total crime rate.
- 2.4 Analysis of area vs overall crime
- 2.5 Analysis of Population vs overall Crime

Name:- Kundan Patil

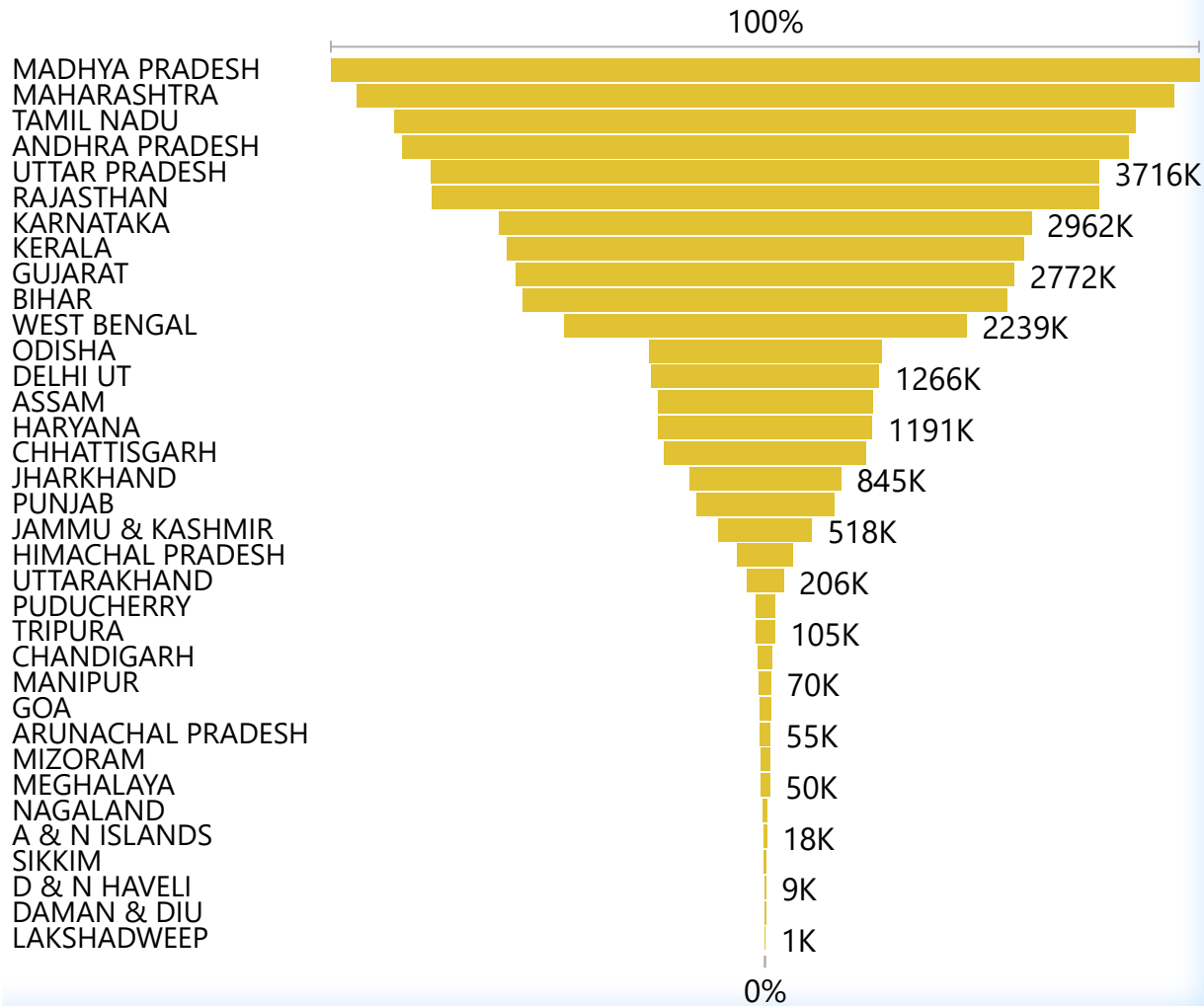
Batch No:- DS0522

Portfolio Link:- <https://patilkundan.github.io/Data-Driven.github.io/>

47.88M

TOTAL_IPC_CRIMES In India

TOTAL IPC CRIMES by STATE/UT



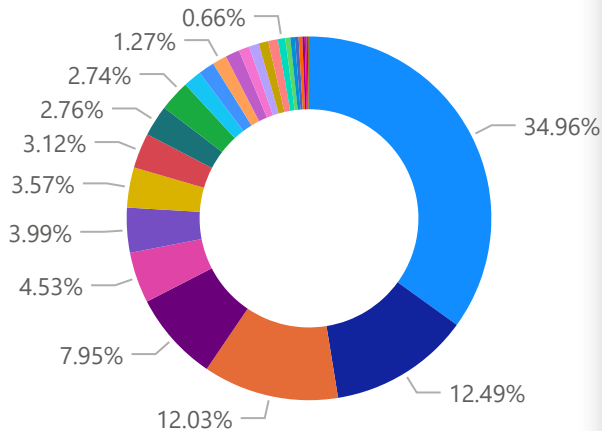
Analysis of Literacy rate vs Total crimes.

STATE/UT	TOTAL_IPC_CRIMES	LITERACY RATE	POPULATION
MADHYA PRADESH	48,27,540.00	63.70	7262680
MAHARASHTRA	45,46,872.00	82.90	11237430
TAMIL NADU	41,20,352.00	74.80	7214700
ANDHRA PRADESH	40,37,962.00	66.40	4957710
UTTAR PRADESH	37,16,148.00	73.00	19981230
RAJASTHAN	37,11,832.00	67.10	6854840
KARNATAKA	29,62,126.00	74.00	6109520
KERALA	28,74,918.00	96.20	3340600
GUJARAT	27,71,550.00	71.90	6043960
BIHAR	26,92,586.00	70.90	10409940
WEST BENGAL	22,38,608.00	71.70	9127610
ODISHA	12,95,892.00	72.90	4197420
DELHI UT	12,66,348.00	88.70	1678790
ASSAM	11,95,528.00	85.90	3120550
HARYANA	11,90,606.00	76.60	2535140
CHHATTISGARH	11,22,054.00	65.50	1055400
Total	4,78,81,308.00	2,758.12	117574320

Percentage of Crimes

Types_of_crime

- OTHER IPC CRI...
- THEFT
- HURT/GREVIU...
- OTHER THEFT
- AUTO THEFT
- BURGLARY
- CAUSING DEAT...
- CRUELTY BY HU...
- RIOTS
- CHEATING
- ASSAULT ON W...
- MURDER



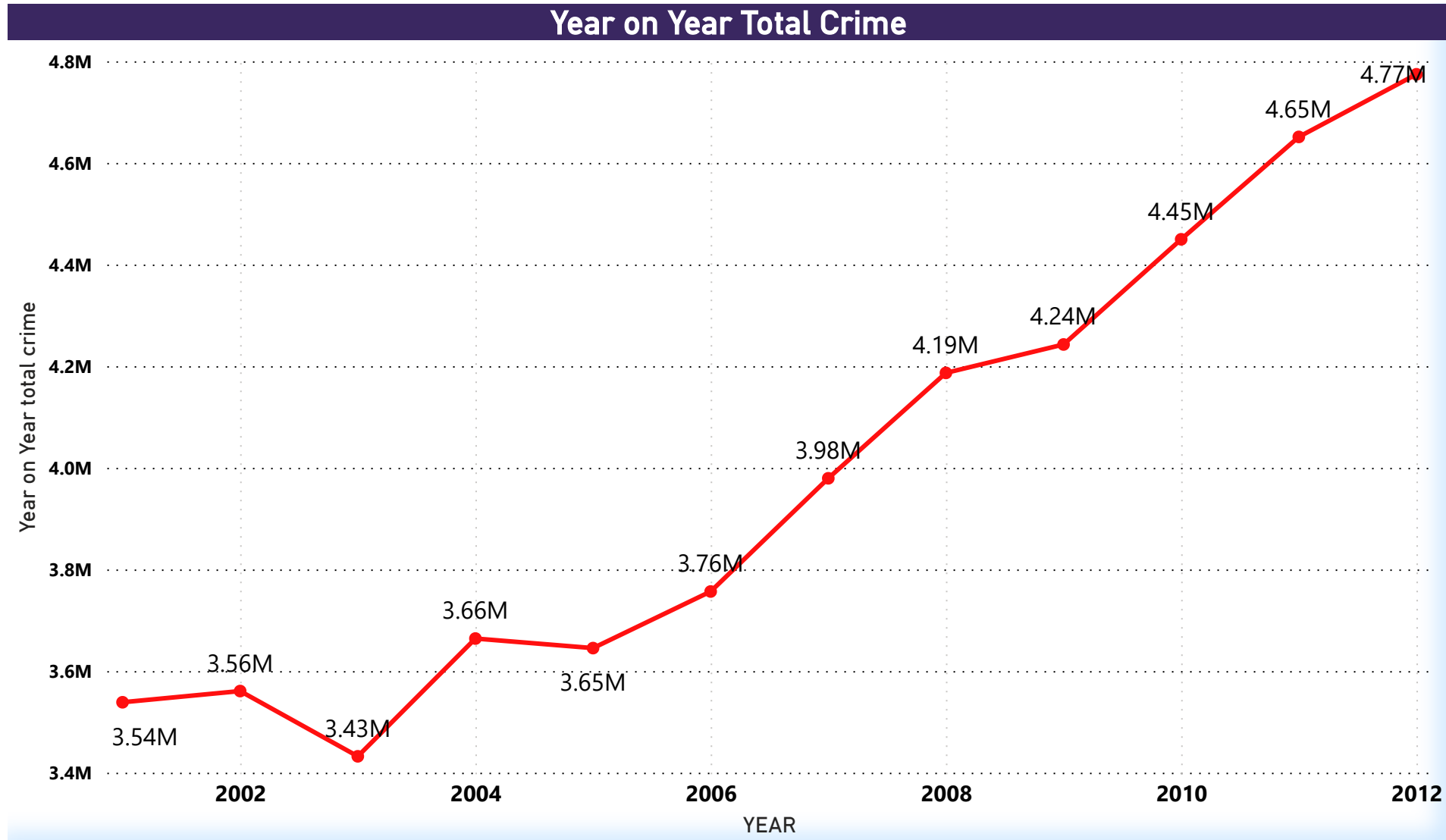
29

Total Number of Crimes

STATE/UT	THEFT
MAHARASHTRA	1113614
UTTAR PRADESH	624094
ANDHRA PRADESH	574380
MADHYA PRADESH	527720
RAJASTHAN	465948
DELHI UT	463092
GUJARAT	426414
KARNATAKA	399920
WEST BENGAL	380936
TAMIL NADU	370320
BIHAR	306744
HARYANA	262788
ASSAM	170950
ODISHA	165674
JHARKHAND	142644
CHHATTISGARH	125746
KERALA	124706
PUNJAB	101006
JAMMU & KASHMIR	51534
UTTARAKHAND	40070
CHANDIGARH	36948
MIZORAM	19606
HIMACHAL PRADESH	19316
GOA	16090
DIU/DIU/CHERRY	14722
Total	7001060

STATE/UT	ROBBERY
MAHARASHTRA	75438
UTTAR PRADESH	61534
BIHAR	47332
MADHYA PRADESH	44628
KARNATAKA	34574
ODISHA	29410
GUJARAT	28766
TAMIL NADU	22544
RAJASTHAN	18142
JHARKHAND	17422
KERALA	16658
ANDHRA PRADESH	15210
ASSAM	14934
WEST BENGAL	14708
DELHI UT	12922
HARYANA	11742
CHHATTISGARH	10226
UTTARAKHAND	3980
PUNJAB	3656
JAMMU & KASHMIR	2624
NAGALAND	2084
MEGHALAYA	1944
ARUNACHAL PRADESH	1686
TRIPURA	1554
CHANDIGARH	794
Total	496534

2.3 Analysis of year-on-year total crime rate



YEAR	TOTAL IPC CRIMES
2012	4774376
2011	4651150
2010	4449662
2009	4242690
2008	4186758
2007	3979346
2006	3756586
2004	3664020
2005	3645204
2002	3560660
2001	3538616
2003	3432240
Total	47881308

STATE/UT	CHEATING
RAJASTHAN	281600
ANDHRA PRADESH	197686
UTTAR PRADESH	167920
MAHARASHTRA	159804
KARNATAKA	92670
KERALA	87516
PUNJAB	75872
TAMIL NADU	63378
WEST BENGAL	61662
BIHAR	61380
DELHI UT	52256
MADHYA PRADESH	36990
GUJARAT	34132
HARYANA	31150
ODISHA	26740
ASSAM	24782
JHARKHAND	18952
CHHATTISGARH	13996
UTTARAKHAND	11220
JAMMU & KASHMIR	10926
HIMACHAL PRADESH	5306
CHANDIGARH	4602
MANIPUR	2462
GOA	2352
MEGHALAYA	2030
Total	1535194

STATE/UT	COUNTERFIETING
MAHARASHTRA	7612
UTTAR PRADESH	6448
ANDHRA PRADESH	6214
GUJARAT	5164
TAMIL NADU	4840
WEST BENGAL	3842
KARNATAKA	3126
KERALA	2186
ASSAM	1796
BIHAR	1652
PUNJAB	1486
RAJASTHAN	1452
CHHATTISGARH	1156
DELHI UT	1040
MADHYA PRADESH	848
HARYANA	744
JAMMU & KASHMIR	636
UTTARAKHAND	526
ODISHA	484
JHARKHAND	406
GOA	324
TRIPURA	266
MIZORAM	242
MANIPUR	182
MEGHALAYA	176
Total	53436

STATE/UT	BREACH OF TRUST
UTTAR PRADESH	76704
MAHARASHTRA	41532
GUJARAT	33178
BIHAR	31056
ANDHRA PRADESH	24256
RAJASTHAN	19348
WEST BENGAL	17838
ASSAM	16804
HARYANA	16708
MADHYA PRADESH	13066
KARNATAKA	10784
DELHI UT	9450
JHARKHAND	9114
KERALA	8542
PUNJAB	7192
ODISHA	6956
TAMIL NADU	6080
UTTARAKHAND	3518
CHHATTISGARH	3410
JAMMU & KASHMIR	2980
HIMACHAL PRADESH	2598
GOA	1122
ARUNACHAL PRADESH	1010
CHANDIGARH	822
Total	368042

STATE/UT	CRUELTY
WEST BENGAL	261336
ANDHRA PRADESH	238014
RAJASTHAN	200202
MAHARASHTRA	160726
UTTAR PRADESH	155234
GUJARAT	118862
KERALA	92148
MADHYA PRADESH	79938
ASSAM	78776
KARNATAKA	60104
HARYANA	54224
BIHAR	51360
ODISHA	37394
TAMIL NADU	36376
DELHI UT	30422
PUNJAB	23996
CHHATTISGARH	19146
JHARKHAND	16818
TRIPURA	13028
UTTARAKHAND	8284
HIMACHAL PRADESH	6490
JAMMU & KASHMIR	3600
CHANDIGARH	1614
MANIPUR	438
GOA	382
Total	1750402

STATE/UT	CULPABLE HOMICIDE NOT AMOUNTING TO MURDER
UTTAR PRADESH	34532
WEST BENGAL	12666
BIHAR	7344
KERALA	3794
MADHYA PRADESH	3668
ANDHRA PRADESH	3526
PUNJAB	3116
MAHARASHTRA	2818
JHARKHAND	2462
RAJASTHAN	1778
DELHI UT	1766
HARYANA	1714
KARNATAKA	1714
ASSAM	1436
ODISHA	1396
UTTARAKHAND	1028
GUJARAT	860
CHHATTISGARH	696
JAMMU & KASHMIR	694
TAMIL NADU	686
HIMACHAL PRADESH	260
NIAGAL AND	202
Total	89228

STATE/UT	CUSTODIAL RAPE
ASSAM	10
JHARKHAND	10
ANDHRA PRADESH	4
BIHAR	4
KARNATAKA	4
MAHARASHTRA	4
TAMIL NADU	4
UTTAR PRADESH	4
HARYANA	2
MADHYA PRADESH	2
MIZORAM	2
PUNJAB	2
A & N ISLANDS	0
ARUNACHAL PRADESH	0
CHANDIGARH	0
CHHATTISGARH	0
D & N HAVELI	0
DAMAN & DIU	0
DELHI UT	0
GOA	0
GUJARAT	0
HIMACHAL PRADESH	0
JAMMU & KASHMIR	0
KERALA	0
LAKSHADWEEP	0
Total	52

STATE/UT	CRUELTY
WEST BENGAL	261336
ANDHRA PRADESH	238014
RAJASTHAN	200202
MAHARASHTRA	160726
UTTAR PRADESH	155234
GUJARAT	118862
KERALA	92148
MADHYA PRADESH	79938
ASSAM	78776
KARNATAKA	60104
HARYANA	54224
BIHAR	51360
ODISHA	37394
TAMIL NADU	36376
DELHI UT	30422
PUNJAB	23996
CHHATTISGARH	19146
JHARKHAND	16818
TRIPURA	13028
UTTARAKHAND	8284
HIMACHAL PRADESH	6490
JAMMU & KASHMIR	3600
CHANDIGARH	1614
MANIPUR	438
GOA	382
Total	1750402

STATE/UT	CULPABLE HOMICIDE NOT AMOUNTING TO MURDER
UTTAR PRADESH	34532
WEST BENGAL	12666
BIHAR	7344
KERALA	3794
MADHYA PRADESH	3668
ANDHRA PRADESH	3526
PUNJAB	3116
MAHARASHTRA	2818
JHARKHAND	2462
RAJASTHAN	1778
DELHI UT	1766
HARYANA	1714
KARNATAKA	1714
ASSAM	1436
ODISHA	1396
UTTARAKHAND	1028
GUJARAT	860
CHHATTISGARH	696
JAMMU & KASHMIR	694
TAMIL NADU	686
HIMACHAL PRADESH	260
NAGAI AND	202
Total	89228

STATE/UT	CUSTODIAL RAPE
ASSAM	10
JHARKHAND	10
ANDHRA PRADESH	4
BIHAR	4
KARNATAKA	4
MAHARASHTRA	4
TAMIL NADU	4
UTTAR PRADESH	4
HARYANA	2
MADHYA PRADESH	2
MIZORAM	2
PUNJAB	2
A & N ISLANDS	0
ARUNACHAL PRADESH	0
CHANDIGARH	0
CHHATTISGARH	0
D & N HAVELI	0
DAMAN & DIU	0
DELHI UT	0
GOA	0
GUJARAT	0
HIMACHAL PRADESH	0
JAMMU & KASHMIR	0
KERALA	0
LAKSHADWEEP	0
Total	52

STATE/UT	DACOITY
BIHAR	22198
MAHARASHTRA	16350
JHARKHAND	11812
UTTAR PRADESH	9618
ASSAM	8340
GUJARAT	7684
ODISHA	6762
WEST BENGAL	5284
KARNATAKA	5162
ANDHRA PRADESH	3974
MADHYA PRADESH	3310
CHHATTISGARH	2936
HARYANA	2750
KERALA	2728
TAMIL NADU	2474
MEGHALAYA	1596
RAJASTHAN	1126
PUNJAB	920
DELHI UT	762
UTTARAKHAND	714
ARUNACHAL PRADESH	520
TRIPURA	452
JAMMU & KASHMIR	376
NAGALAND	250
GOA	110
Total	118818

STATE/UT	DOWRY DEATHS
UTTAR PRADESH	47648
BIHAR	27096
MADHYA PRADESH	18072
ANDHRA PRADESH	12430
WEST BENGAL	10344
RAJASTHAN	10132
ODISHA	9110
MAHARASHTRA	8498
JHARKHAND	6582
HARYANA	6260
KARNATAKA	5836
TAMIL NADU	4634
DELHI UT	3164
PUNJAB	3092
ASSAM	2552
CHHATTISGARH	2284
UTTARAKHAND	1812
GUJARAT	1004
TRIPURA	628
KERALA	602
JAMMU & KASHMIR	270
HIMACHAL PRADESH	110
CHANDIGARH	84
PUDUCHERRY	52
GOA	20
Total	182404

STATE/UT	HURT/GREIVIOUS HU
ANDHRA PRADESH	10931
MADHYA PRADESH	8251
MAHARASHTRA	7075
TAMIL NADU	5613
RAJASTHAN	5347
KARNATAKA	5026
KERALA	4649
BIHAR	3785
UTTAR PRADESH	2795
GUJARAT	2704
WEST BENGAL	1883
CHHATTISGARH	1700
ODISHA	1515
ASSAM	1383
PUNJAB	1138
HARYANA	1025
JHARKHAND	804
DELHI UT	444
HIMACHAL PRADESH	318
PUDUCHERRY	213
UTTARAKHAND	212
TRIPURA	186
ARUNACHAL PRADESH	103
JAMMU & KASHMIR	77
MANIPUR	60
Total	67437

STATE/UT	IMPORTATION OF GIRLS
BIHAR	880
JHARKHAND	290
WEST BENGAL	228
MADHYA PRADESH	120
KARNATAKA	94
ODISHA	36
ANDHRA PRADESH	34
TAMIL NADU	30
ASSAM	16
RAJASTHAN	12
CHHATTISGARH	10
MEGHALAYA	8
MIZORAM	6
UTTAR PRADESH	6
MAHARASHTRA	4
PUNJAB	4
DELHI UT	2
NAGALAND	2
UTTARAKHAND	2
A & N ISLANDS	0
ARUNACHAL PRADESH	0
CHANDIGARH	0
D & N HAVELI	0
DAMAN & DIU	0
Total	1784

STATE/UT	INSULT TO MODESTY OF WOMEN
ANDHRA PRADESH	72262
UTTAR PRADESH	53022
MAHARASHTRA	24220
TAMIL NADU	20086
MADHYA PRADESH	18634
HARYANA	16376
JAMMU & KASHMIR	7986
KERALA	6608
ODISHA	5878
CHHATTISGARH	3450
DELHI UT	3374
WEST BENGAL	3108
UTTARAKHAND	3038
GUJARAT	2730
KARNATAKA	1662
PUNJAB	1524
HIMACHAL PRADESH	878
RAJASTHAN	708
PUDUCHERRY	568
JHARKHAND	494
BIHAR	452
CHANDIGARH	286
GOA	246
Total	248108

STATE/UT	MURDER
UTTAR PRADESH	130886
BIHAR	82490
MAHARASHTRA	65534
ANDHRA PRADESH	63512
MADHYA PRADESH	56798
WEST BENGAL	42112
TAMIL NADU	40254
KARNATAKA	39874
JHARKHAND	38120
RAJASTHAN	31688
ASSAM	30864
ODISHA	28906
GUJARAT	27550
CHHATTISGARH	24120
HARYANA	20942
PUNJAB	18986
JAMMU & KASHMIR	12608
DELHI UT	12410
KERALA	9466
UTTARAKHAND	5896
TRIPURA	4044
MANIPUR	3910
MEGHALAYA	3460
HIMACHAL PRADESH	2908
NAGALAND	2076
Total	805086

STATE/UT	KIDNAPPING AND ABDUCTION OF OTHERS ▼	KIDNAPPING AND ABDUCTION OF WOMEN AND GIRLS	KIDNAPPING & ABDUCTION
BIHAR	<div><div></div></div> 35662	<div><div></div></div> 38778	<div><div></div></div> 74440
UTTAR PRADESH	<div><div></div></div> 23352	<div><div></div></div> 95180	<div><div></div></div> 118532
DELHI UT	<div><div></div></div> 18866	<div><div></div></div> 31300	<div><div></div></div> 50166
ANDHRA PRADESH	<div><div></div></div> 12606	<div><div></div></div> 29872	<div><div></div></div> 42478
RAJASTHAN	<div><div></div></div> 12112	<div><div></div></div> 49342	<div><div></div></div> 61454
ASSAM	<div><div></div></div> 10038	<div><div></div></div> 45840	<div><div></div></div> 55878
KARNATAKA	<div><div></div></div> 9428	<div><div></div></div> 10630	<div><div></div></div> 20058
MAHARASHTRA	<div><div></div></div> 8496	<div><div></div></div> 21706	<div><div></div></div> 30202
WEST BENGAL	<div><div></div></div> 8452	<div><div></div></div> 43546	<div><div></div></div> 51998
JHARKHAND	<div><div></div></div> 6388	<div><div></div></div> 10564	<div><div></div></div> 16952
TAMIL NADU	<div><div></div></div> 5734	<div><div></div></div> 24872	<div><div></div></div> 30606
MADHYA PRADESH	<div><div></div></div> 5430	<div><div></div></div> 18486	<div><div></div></div> 23916
HARYANA	<div><div></div></div> 5054	<div><div></div></div> 12258	<div><div></div></div> 17312
GUJARAT	<div><div></div></div> 4656	<div><div></div></div> 25836	<div><div></div></div> 30492
PUNJAB	<div><div></div></div> 4468	<div><div></div></div> 10770	<div><div></div></div> 15238
ODISHA	<div><div></div></div> 2876	<div><div></div></div> 16582	<div><div></div></div> 19458
KERALA	<div><div></div></div> 1986	<div><div></div></div> 3796	<div><div></div></div> 5782
JAMMU & KASHMIR	<div><div></div></div> 1690	<div><div></div></div> 17640	<div><div></div></div> 19330
MANIPUR	<div><div></div></div> 1508	<div><div></div></div> 2114	<div><div></div></div> 3622
CHHATTISGARH	<div><div></div></div> 1430	<div><div></div></div> 5260	<div><div></div></div> 6690
TRIPURA	<div><div></div></div> 1136	<div><div></div></div> 1750	<div><div></div></div> 2886
UTTARAKHAND	<div><div></div></div> 1036	<div><div></div></div> 4668	<div><div></div></div> 5704
MEGHALAYA	<div><div></div></div> 930	<div><div></div></div> 528	<div><div></div></div> 1458
NAGALAND	<div><div></div></div> 642	<div><div></div></div> 142	<div><div></div></div> 784
Total	185900	527814	713714

STATE/UT	OTHER IPC CRIMES
MADHYA PRADESH	2393164
TAMIL NADU	2372230
KERALA	1659766
RAJASTHAN	1569982
GUJARAT	1459368
KARNATAKA	1362672
UTTAR PRADESH	1253898
MAHARASHTRA	1120120
BIHAR	1077182
ANDHRA PRADESH	964504
WEST BENGAL	852388
ODISHA	492412
CHHATTISGARH	491710
DELHI UT	474914
HARYANA	449688
ASSAM	362708
JHARKHAND	308478
JAMMU & KASHMIR	265842
PUNJAB	232054
HIMACHAL PRADESH	174356
PUDUCHERRY	54980
UTTARAKHAND	52676
TRIPURA	28088
MANIPUR	25474
CHANDIGARH	23210
Total	19605658

STATE/UT	OTHER RAPE
MADHYA PRADESH	72172
WEST BENGAL	41574
UTTAR PRADESH	38112
MAHARASHTRA	35968
ASSAM	32346
RAJASTHAN	31596
ANDHRA PRADESH	26954
BIHAR	26244
CHHATTISGARH	23676
ODISHA	22860
JHARKHAND	18308
KERALA	14894
TAMIL NADU	13900
DELHI UT	12848
HARYANA	12818
PUNJAB	10916
KARNATAKA	10344
GUJARAT	8498
JAMMU & KASHMIR	5620
TRIPURA	4116
HIMACHAL PRADESH	3608
UTTARAKHAND	2756
MEGHALAYA	2040
MIZORAM	1650
ANDHRA PRADESH	1000
Total	478222

STATE/UT	OTHER THEFT
MAHARASHTRA	777150
ANDHRA PRADESH	429092
UTTAR PRADESH	331592
MADHYA PRADESH	327496
WEST BENGAL	304808
TAMIL NADU	271014
RAJASTHAN	255234
BIHAR	238302
GUJARAT	232396
KARNATAKA	229032
DELHI UT	209058
ASSAM	139992
ODISHA	120532
JHARKHAND	105644
HARYANA	95656
CHHATTISGARH	85356
KERALA	81774
PUNJAB	58498
JAMMU & KASHMIR	35460
UTTARAKHAND	25286
MIZORAM	18678
CHANDIGARH	18558
HIMACHAL PRADESH	13412
GOA	10336
MEGHALAYA	9076
Total	4460320

STATE/UT	PREPARATION AND ASSEMBLY FOR DACOITY
WEST BENGAL	21614
MAHARASHTRA	7314
KARNATAKA	5426
HARYANA	4840
KERALA	3558
MADHYA PRADESH	3082
PUNJAB	2672
BIHAR	2530
DELHI UT	2482
MANIPUR	2242
UTTAR PRADESH	1876
RAJASTHAN	1562
ODISHA	1360
JHARKHAND	1048
TAMIL NADU	614
ASSAM	506
GUJARAT	366
CHHATTISGARH	336
ANDHRA PRADESH	160
PUDUCHERRY	90
UTTARAKHAND	72
CHANDIGARH	66
Total	63882

STATE/UT	RAPE
MADHYA PRADESH	72174
WEST BENGAL	41574
UTTAR PRADESH	38116
MAHARASHTRA	35972
ASSAM	32356
RAJASTHAN	31596
ANDHRA PRADESH	26958
BIHAR	26248
CHHATTISGARH	23676
ODISHA	22860
JHARKHAND	18318
KERALA	14894
TAMIL NADU	13904
DELHI UT	12848
HARYANA	12820
PUNJAB	10918
KARNATAKA	10348
GUJARAT	8498
JAMMU & KASHMIR	5620
TRIPURA	4116
HIMACHAL PRADESH	3608
UTTARAKHAND	2756
MEGHALAYA	2040
MIZORAM	1652
ARUNACHAL PRADESH	1000
Total	478274

STATE/UT	RIOTS
BIHAR	210192
KERALA	192548
MAHARASHTRA	180488
KARNATAKA	156842
UTTAR PRADESH	108220
WEST BENGAL	102308
TAMIL NADU	74736
RAJASTHAN	72146
ASSAM	69926
MADHYA PRADESH	62248
JHARKHAND	57198
ANDHRA PRADESH	54918
GUJARAT	44384
ODISHA	41754
JAMMU & KASHMIR	32414
HARYANA	25312
CHHATTISGARH	21794
HIMACHAL PRADESH	14152
UTTARAKHAND	10404
TRIPURA	4050
PUDUCHERRY	3570
DELHI UT	1992
MANIPUR	1702
GOA	1626
CHANDIGARH	1510
Total	1549854

STATE/UT	ARSON
MAHARASHTRA	29030
ANDHRA PRADESH	23936
MADHYA PRADESH	20708
BIHAR	17018
RAJASTHAN	16624
TAMIL NADU	16298
ASSAM	15836
GUJARAT	11294
KERALA	11160
ODISHA	10560
UTTAR PRADESH	9108
KARNATAKA	7422
JAMMU & KASHMIR	6332
CHHATTISGARH	6294
WEST BENGAL	4728
JHARKHAND	4024
HARYANA	3812
HIMACHAL PRADESH	2968
MANIPUR	1904
PUNJAB	1814
DELHI UT	1128
TRIPURA	1096
MEGHALAYA	886
UTTARAKHAND	628
GOA	544
Total	227408

STATE/UT	ASSAULT ON WOMEN
MADHYA PRADESH	159756
ANDHRA PRADESH	103998
MAHARASHTRA	78438
KERALA	62980
RAJASTHAN	61706
ODISHA	59892
UTTAR PRADESH	59396
KARNATAKA	47398
WEST BENGAL	45742
TAMIL NADU	38658
CHHATTISGARH	38330
ASSAM	27240
JAMMU & KASHMIR	23018
GUJARAT	17996
BIHAR	15152
DELHI UT	15068
HARYANA	10646
PUNJAB	8094
JHARKHAND	7970
HIMACHAL PRADESH	7194
TRIPURA	5546
UTTARAKHAND	3090
MIZORAM	1632
ARUNACHAL PRADESH	1568
PUDUCHERRY	1226
Total	906310

STATE/UT	ATTEMPT TO MURDER
UTTAR PRADESH	121040
BIHAR	81838
MADHYA PRADESH	58916
TAMIL NADU	53194
ANDHRA PRADESH	44840
RAJASTHAN	42684
MAHARASHTRA	41178
KARNATAKA	37024
ODISHA	31304
WEST BENGAL	29386
JHARKHAND	24540
PUNJAB	20794
JAMMU & KASHMIR	20606
CHHATTISGARH	15820
HARYANA	14868
GUJARAT	12224
ASSAM	11324
KERALA	10654
DELHI UT	10554
MANIPUR	7072
UTTARAKHAND	5254
HIMACHAL PRADESH	1670
TRIPURA	1362
MEGHALAYA	1202
NAGALAND	928
Total	703954

STATE/UT	AUTO THEFT
MAHARASHTRA	336464
UTTAR PRADESH	292502
DELHI UT	254034
RAJASTHAN	210714
MADHYA PRADESH	200224
GUJARAT	194018
KARNATAKA	170888
HARYANA	167132
ANDHRA PRADESH	145288
TAMIL NADU	99306
WEST BENGAL	76128
BIHAR	68442
ODISHA	45142
KERALA	42932
PUNJAB	42508
CHHATTISGARH	40390
JHARKHAND	37000
ASSAM	30958
CHANDIGARH	18390
JAMMU & KASHMIR	16074
UTTARAKHAND	14784
PUDUCHERRY	9028
HIMACHAL PRADESH	5904
GOA	5754
Total	2540740

STATE/UT	BURGLARY
MAHARASHTRA	371234
MADHYA PRADESH	274692
ANDHRA PRADESH	194672
KARNATAKA	146596
UTTAR PRADESH	131174
RAJASTHAN	130536
GUJARAT	121378
TAMIL NADU	106678
HARYANA	93008
KERALA	92742
CHHATTISGARH	89312
BIHAR	80586
ODISHA	73010
ASSAM	69504
PUNJAB	55242
DELHI UT	47110
JAMMU & KASHMIR	34100
JHARKHAND	33360
HIMACHAL PRADESH	19378
UTTARAKHAND	11156
WEST BENGAL	11000
MIZORAM	9496
GOA	7400
CHANDIGARH	5894
ARUNACHAL PRADESH	5560
Total	2234678

STATE/UT	DEATH BY NEGLIGENCE
TAMIL NADU	280386
ANDHRA PRADESH	276870
MAHARASHTRA	269226
UTTAR PRADESH	227642
RAJASTHAN	156700
MADHYA PRADESH	129938
GUJARAT	108770
BIHAR	88884
WEST BENGAL	75502
ODISHA	73014
PUNJAB	66678
ASSAM	60410
CHHATTISGARH	50864
HARYANA	30394
JHARKHAND	27224
DELHI UT	15006
UTTARAKHAND	13360
HIMACHAL PRADESH	12618
KARNATAKA	10156
JAMMU & KASHMIR	9048
GOA	5328
PUDUCHERRY	5204
TRIPURA	3084
ARUNACHAL PRADESH	1490
Total	2003728

TOTAL IPC CRIMES by STATE/UT

STATE/UT ● MADHY... ● MAHAR... ● TAMIL N... ● ANDHR... ● UTTAR P... ● RAJAST... ● KARNAT... ● KERALA ● GUJARAT ● BIHAR ● WEST B... ● ODISHA ● DELHI UT ● ASSAM ● HARYANA ● CHHATT... ▶

