



## Commerce Dashboard : Income

13.39M

Sum Income

121.48K

Quantity

25.24K

Total Customers

222

Total Partner

Month

- ☒ Select all
- ☒ January
- ☒ February
- ☒ March
- ☒ April
- ☒ May
- ☒ June
- ☒ July
- ☒ August
- ☒ September
- ☒ October
- ☒ November
- ☒ December

Partner

All

Day

1

31



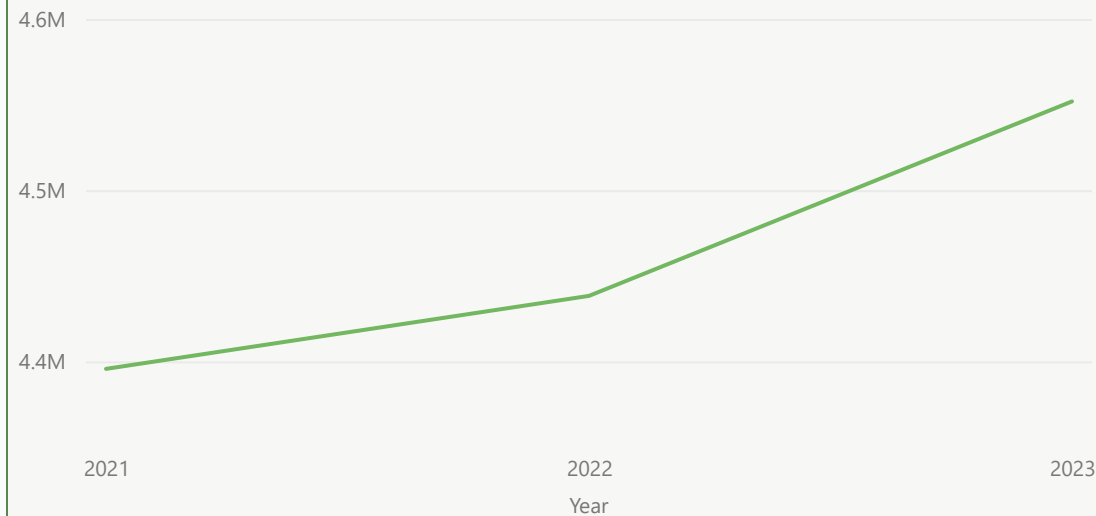
Year

All

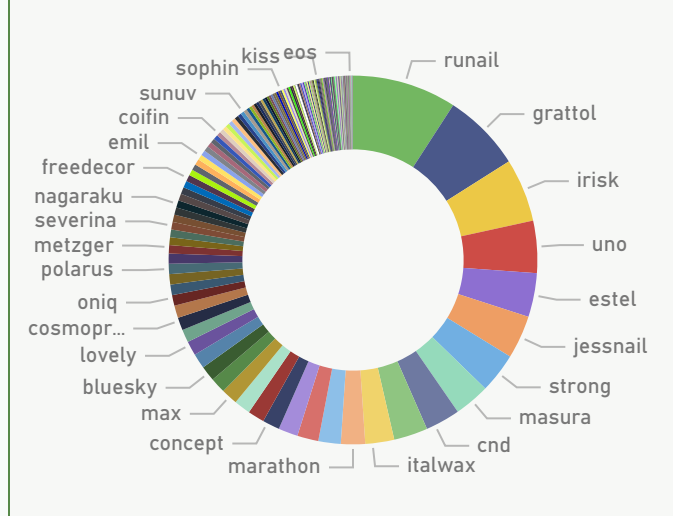
Quar...

- ☒ Select all
- ☒ Qtr 1
- ☒ Qtr 2
- ☒ Qtr 3
- ☒ Qtr 4

Income Per Years



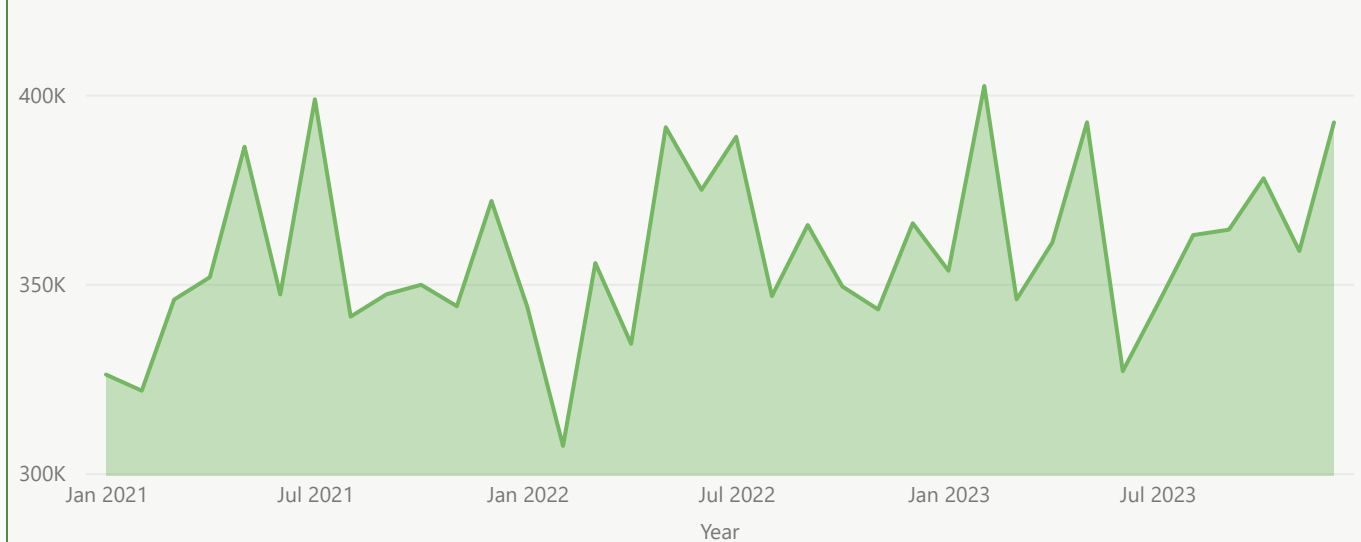
Percent Income from Partner



Total Income by Day



Income by Year and Month





## Commerce Dashboard : Monitor Overview GSV

<b>Partner</b> <span>▼</span> All <span>▼</span>	<b>Day</b> <span>▼</span> 1 31 	<b>Month</b> <span>▼</span> <input checked="" type="checkbox"/> Select all <input checked="" type="checkbox"/> January <input checked="" type="checkbox"/> February <input checked="" type="checkbox"/> March <input checked="" type="checkbox"/> April <input checked="" type="checkbox"/> May <input checked="" type="checkbox"/> June <input checked="" type="checkbox"/> July <input checked="" type="checkbox"/> August <input checked="" type="checkbox"/> September <input checked="" type="checkbox"/> October <input checked="" type="checkbox"/> November <input checked="" type="checkbox"/> December
<b>event_name</b> <span>▼</span> <input type="checkbox"/> Select all <input type="checkbox"/> cart <input checked="" type="checkbox"/> purchase <input type="checkbox"/> remove_from_cart <input type="checkbox"/> view	<b>Year</b> <span>▼</span> <input checked="" type="checkbox"/> Select all <input checked="" type="checkbox"/> 2021 <input checked="" type="checkbox"/> 2022 <input checked="" type="checkbox"/> 2023	<b>Quarter</b> <span>▼</span> <input checked="" type="checkbox"/> Select all <input type="checkbox"/> Qtr 1 <input type="checkbox"/> Qtr 2 <input type="checkbox"/> Qtr 3 <input type="checkbox"/> Qtr 4

44.62M

Total GSV

121.48K

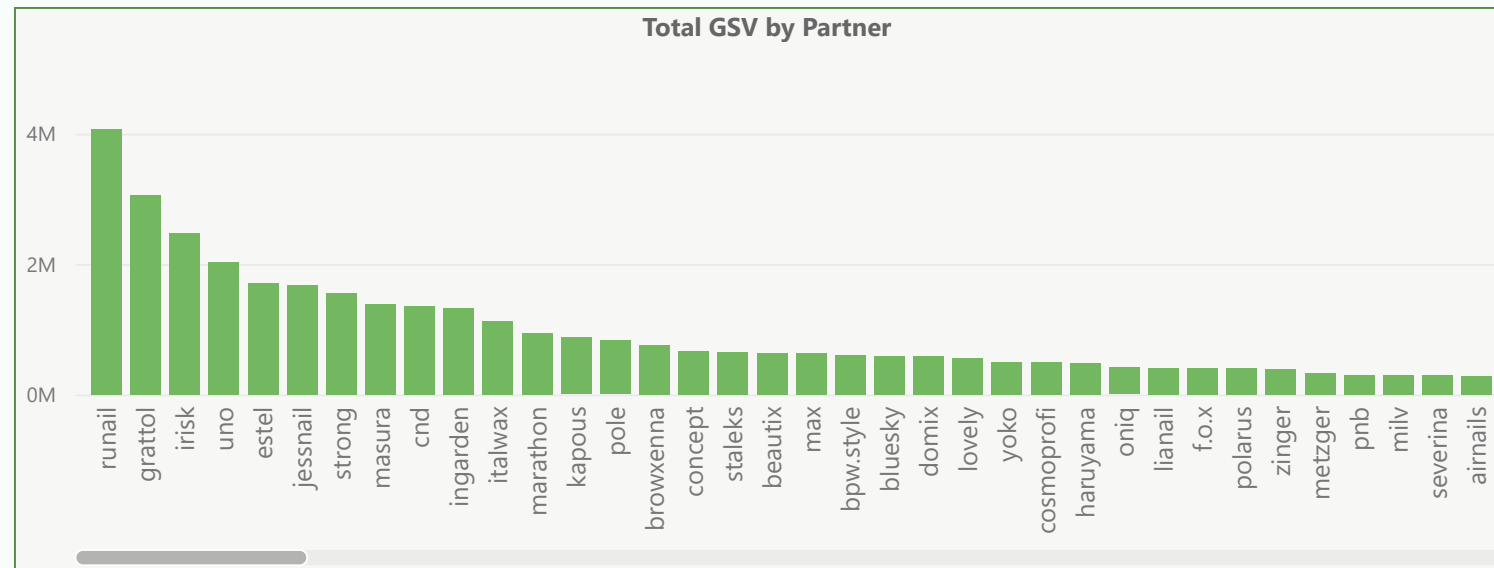
Quantity

25.24K

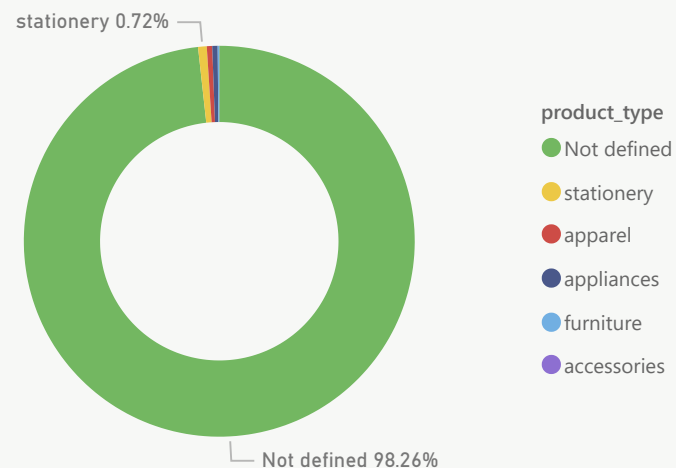
Total Customers

222

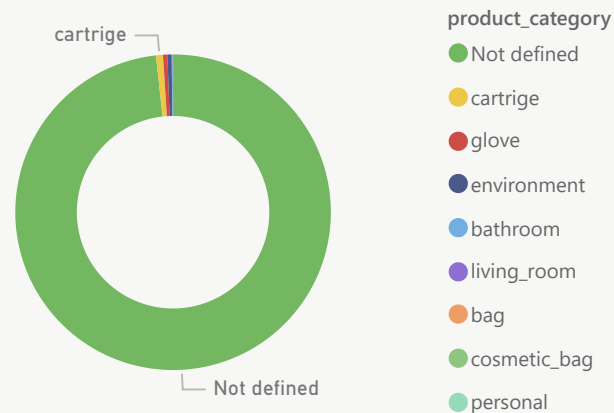
Total Partner



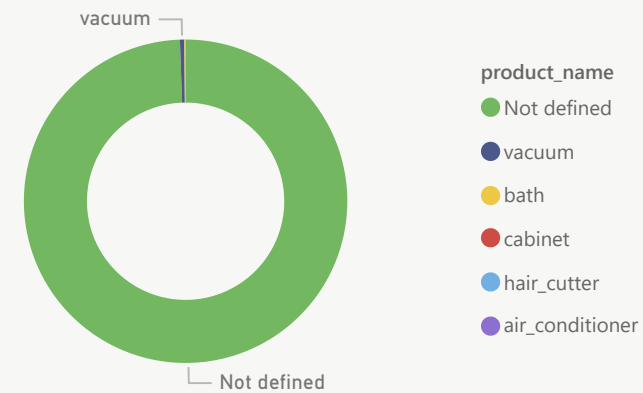
Percent Product Type



Percent Product Category



Percent Product Name



Commerce Dashboard : Monitor Overview Timeline GSV

44.62M

Total GSV

121.48K

Quantity

25.24K

Total Customers

222

Total Partner

Partner

All

Day

131

Month

Select all

January

February

March

April

May

June

July

August

September

October

November

December

event\_name

Select all

cart

purchase

remove\_from\_cart

view

Year

Select all

2021

2022

2023

Quarter

Select all

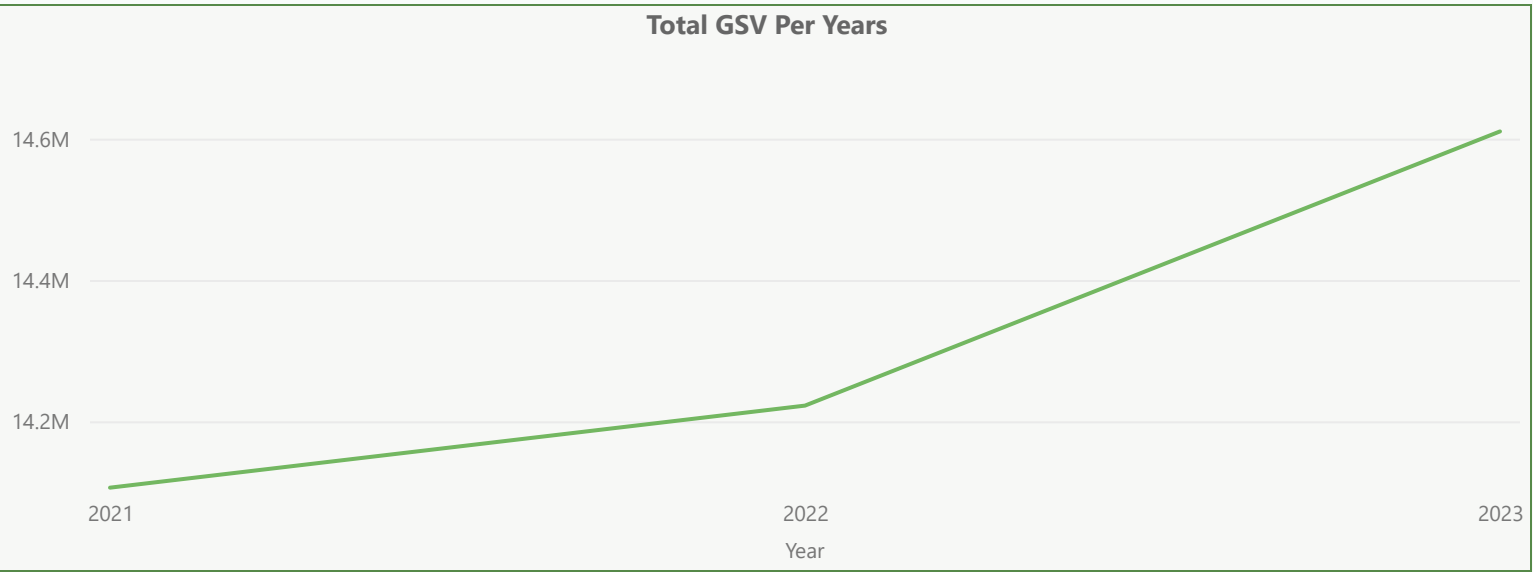
Qtr 1

Qtr 2

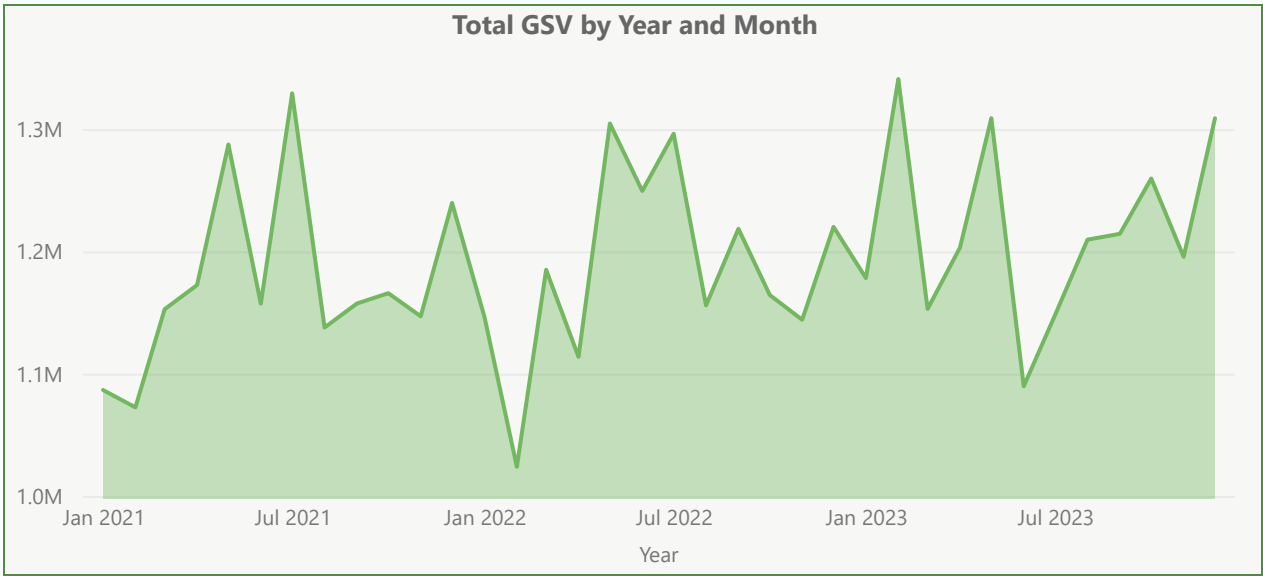
Qtr 3

Qtr 4

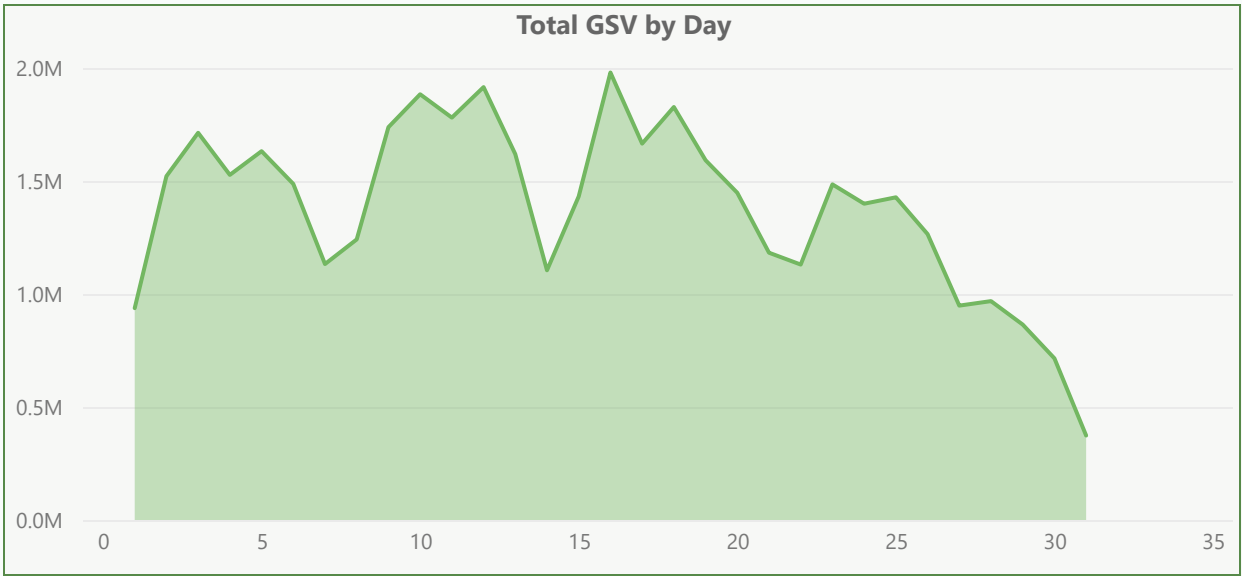
Total GSV Per Years



Total GSV by Year and Month



Total GSV by Day



Commerce Dashboard  
: Monitor Trend

Partner

All

Month

All

Year

☒ Select all

☒ 2021

☒ 2022

☒ 2023

121.48K

Total Pieces in Purchase

523.82K

Total Pieces in Cart

368.42K

Total Pieces in Remove Cart

1.01M

Total Pieces in View

