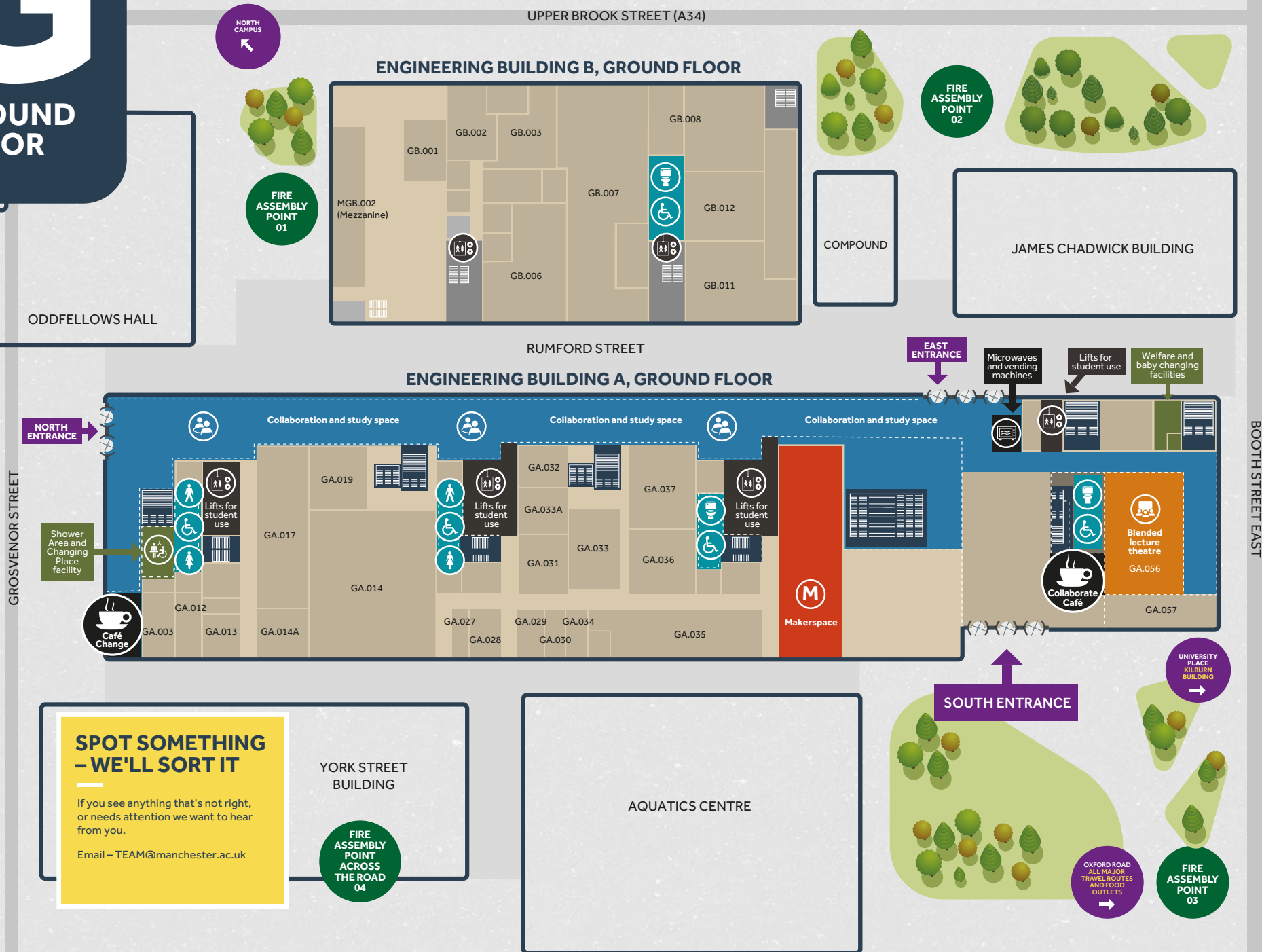


G

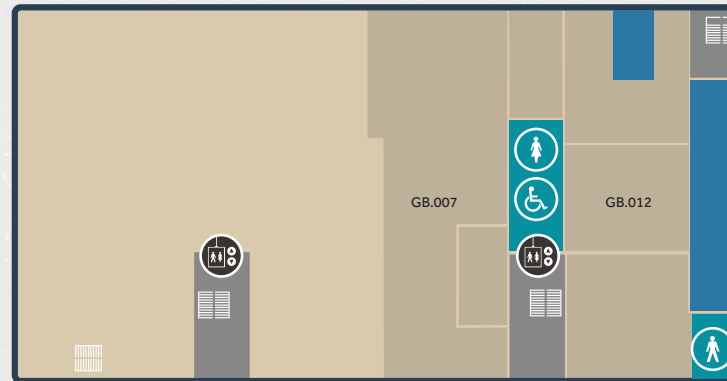
GROUND FLOOR



1

FIRST FLOOR

ENGINEERING BUILDING B, FIRST FLOOR

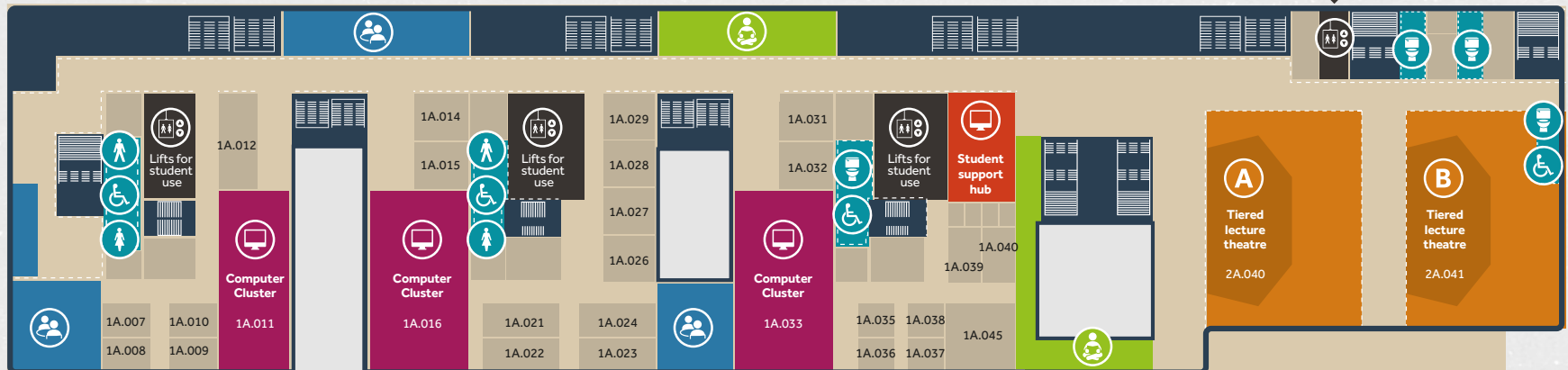


GOOGLE MAP

Access the Google Map for our building by scanning the QR code



ENGINEERING BUILDING A, FIRST FLOOR



- Female Toilet
- Male Toilet
- Accessible Toilet
- All Gender Toilet

- Lift
- Café
- Student Support Hub
- Makerspace

- Computer Cluster
- Blended Lecture Theatre
- Tiered Lecture Theatre A
- Tiered Lecture Theatre B

- Workspace
- Collaboration and Study Space
- Informal Study Space
- Swipe card access

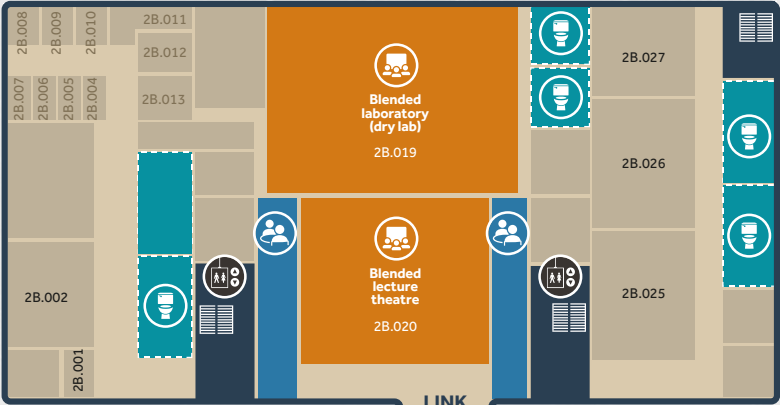
OPENING HOURS

For building opening hours, visit our Instagram page @uom_mecd

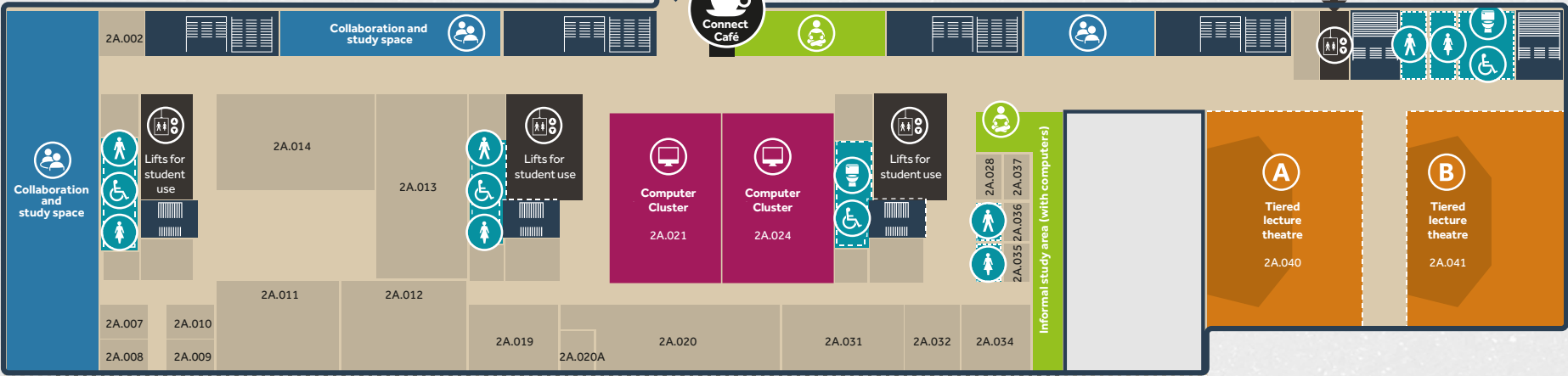
2

SECOND FLOOR

ENGINEERING BUILDING B, SECOND FLOOR



ENGINEERING BUILDING A, SECOND FLOOR



- Female Toilet
- Male Toilet
- Accessible Toilet
- All Gender Toilet

- Lift
- Café
- Student Support Hub
- Makerspace

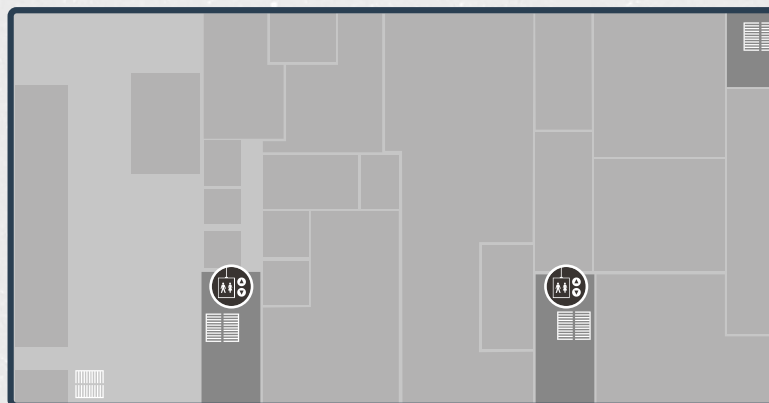
- Computer Cluster
- Blended Lecture Theatre
- Tiered Lecture Theatre A
- Tiered Lecture Theatre B

- Workspace
- Collaboration and Study Space
- Informal Study Space
- Swipe card access

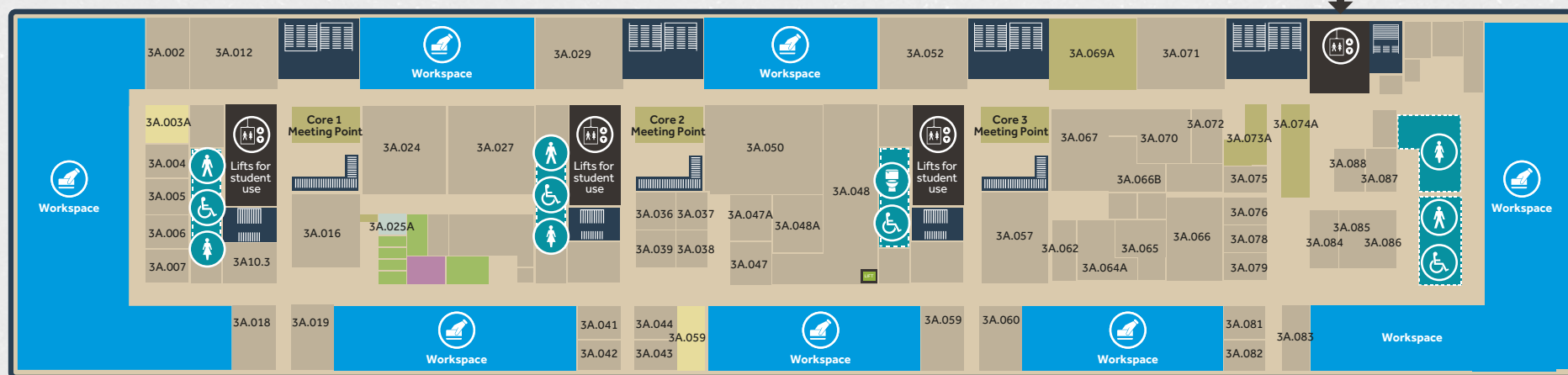
3

THIRD FLOOR

ENGINEERING BUILDING B, THIRD FLOOR



ENGINEERING BUILDING A, THIRD FLOOR

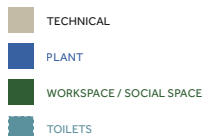


- | | | | | | | | |
|--|-------------------|--|---------------------|--|--------------------------|--|-------------------------------|
| | Female Toilet | | Lift | | Computer Cluster | | Workspace |
| | Male Toilet | | Café | | Blended Lecture Theatre | | Collaboration and Study Space |
| | Accessible Toilet | | Student Support Hub | | Tiered Lecture Theatre A | | Informal Study Space |
| | All Gender Toilet | | Makerspace | | Tiered Lecture Theatre B | | Swipe card access |

NORTH BASEMENT

**FIRE
ASSEMBLY
POINT
01**

KEY INFORMATION



Access to the North Basement is via Cores 1, 2 and 3.
Please use the Core nearest to your area of work.

A map of the Ground, First and Second Floor of Engineering Building A/B can be found [here](#).

Maps and travel | The University of Manchester

Want to know more? Then visit our website
Engineering Building A and B - The University of Manchester



**FIRE
ASSEMBLY
POINT
02**

BOOTH STREET EAST

**SOUTH
BASEMENT**

SOUTH BASEMENT - SEE PAGE 2 FOR DETAILS

SOUTH BASEMENT

KEY INFORMATION

- TECHNICAL
- PLANT
- WORKSPACE / SOCIAL SPACE
- TOILETS



Access to the south basement is via core 4 on the ground floor

SPOT SOMETHING - WE'LL SORT IT.

For any assistance or support relating to the new home for Engineering and Materials science, please email: tellMECD@manchester.ac.uk



NORTH BASEMENT - SEE PAGE 1 FOR DETAILS

BOOTH STREET EAST

FIRE
ASSEMBLY
POINT
03