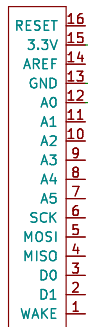
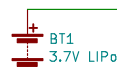


JP1?
MCU_Adafruit_Feather_JP1-Connector

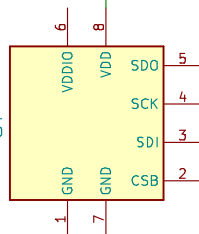


U2
5V_Step_Up_Voltage_Regulator_U1V11F5




BT1
3.7V LIPo

U1
BME680



JP3?
MCU_Adafruit_Feather_JP3-Connector



Drawn by: Patrick K. Moffitt
Adafruit Feather nRF52840 Express, Adafruit BME680, and Pololu #2562
This schematic is in the public domain.

Sheet: /
File: zephyr_ble_sensor.sch

Title: Bluetooth Low Energy Environmental Sensor

Size: A	Date: 2021-01-14	Rev: 1.0
KiCad E.D.A.	eeschema 5.1.7-a382d34a888ubuntu20.04.1	Id: 1/1