


Current Year Project Budget Analysis

Workout Wednesday 2024 Week #21:
Use slicers to filter a visual based
upon a measure

Use the slicers below to filter projects to show only projects with current year expenses, budget or percent of budget used within the selected range.


Expense Amount

0 2000




Budget Amount

0 1941



Budget Percent Used

0% 200%



Project Name	Expenses	Budget	% of Budget	Expense Vs Budget
Project 1	607	450	135%	<div><div></div></div>
Project 2	507	1000	51%	<div><div></div></div>
Project 3	601	1600	38%	<div><div></div></div>
Project 4	598	800	75%	<div><div></div></div>
Project 5	616	650	95%	<div><div></div></div>
Project 6	580	950	61%	<div><div></div></div>