

Exploratory Test defects raport for AcademyBugs.com website

Title:

Loader icon is not centered vertically in relation to “Adding to cart” button

Type:

Visual

Description:

When click on the “Add to cart” button, the loader icon appears for a moment, which is not centered in the label stack

Steps to reproduce problem:

1. Open the academybugs.com site
2. Click on the “Find Bugs” tab
3. Click on the “Add to cart” button

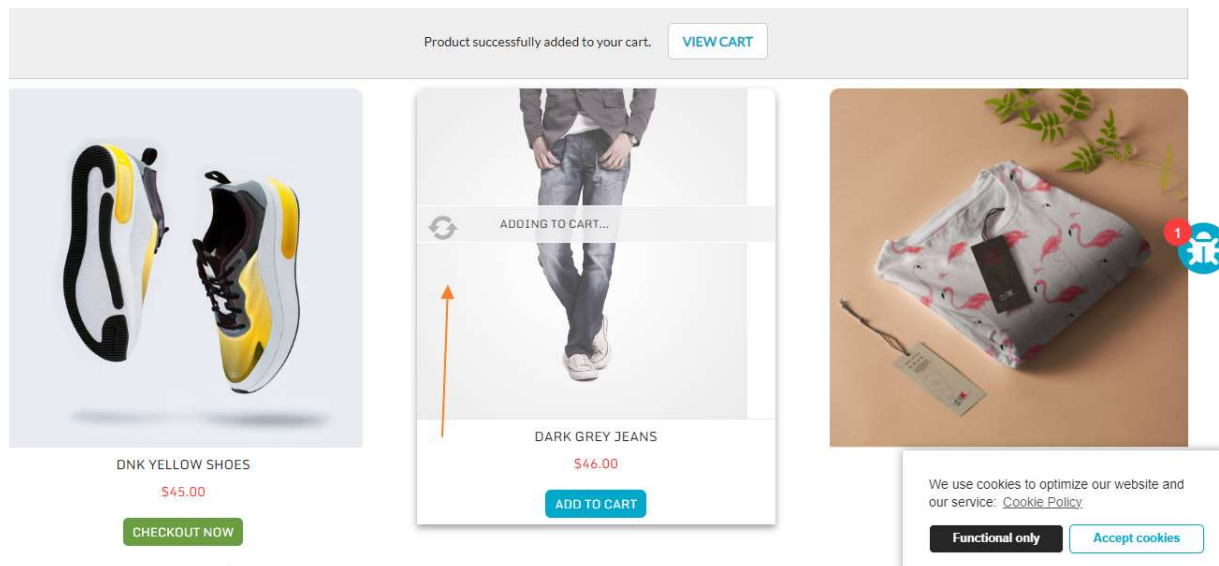
Real result:

An uncentered icon appears

Expected result:

Centered icon appears

Attachments:



Title:

Button “Return to store” displays invalid

Type:

Visual

Description:

After removing a product from the shopping cart, a “Return to store” button appears, with the letter E in “store” incorrectly aligned with the content.

Steps to reproduce problem:

1. Open the academybugs.com site
2. Click on the “Find Bugs” tab
3. Move to the shopping cart view
4. Click on the “X” icon (delete products)

Real result:

Button “Return to store” displays invalid

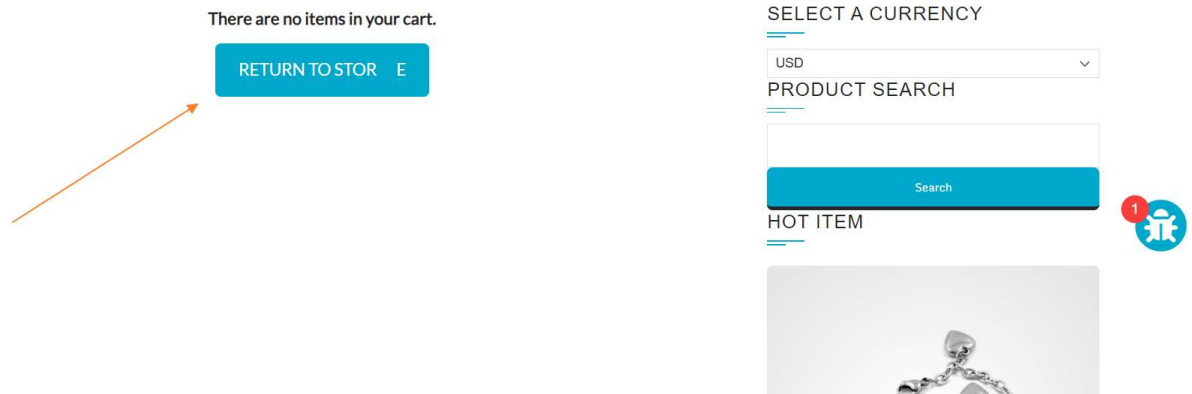
Expected result:

All letters on the “Return to store” button display valid

Attachments:

AcademyBugs.com

Examples of Bugs Types of Bugs Find Bugs Report Bugs



Title:

Button “SIGN IN” overlaps footer section

Type:

Visual

Description:

After removing a product from the shopping cart, a “Return to store” button appears, with the letter E in “store” incorrectly aligned with the content.

Steps to reproduce problem:

1. Open the <https://academybugs.com> site
2. Click the Find Bugs link on the navigation bar
3. Open a product with no color selection options
4. Scroll down to the bottom of the right side menu

Real result:

The Sign In button overlaps footer section

Expected result:

The Sign In button is above the footer

Attachments:

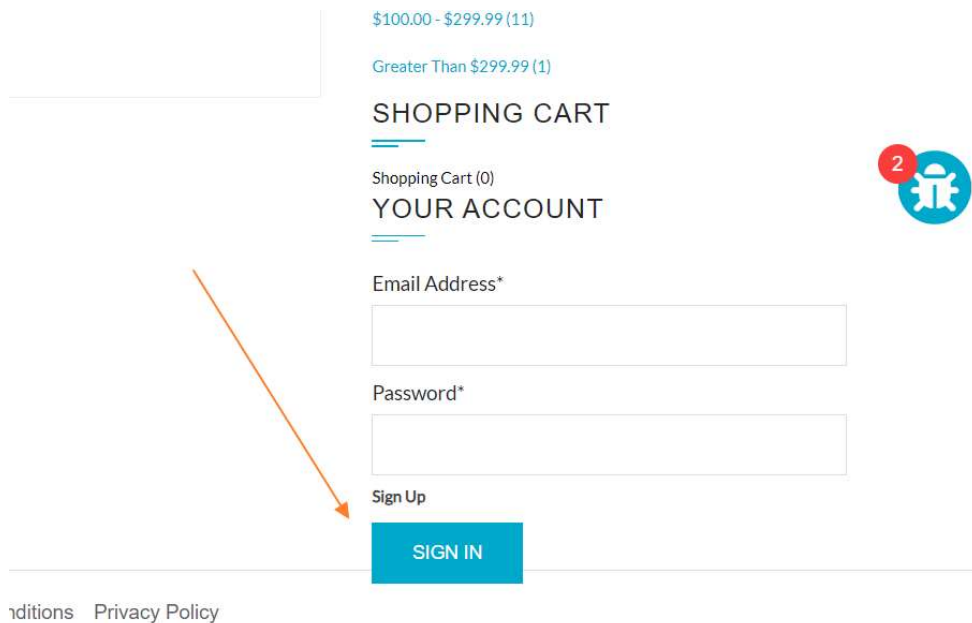
**Title:**

Image for Dark Grey Jeans is not entirely displayed

Type:

Visual

Description:

When hover over an image, the image does not display in its entirety (a white bar appears on the right side)

Steps to reproduce problem:

1. Open <https://academybugs.com> site
2. Click the Find Bugs link on the navigation bar
3. Click on "Dark Grey Jeans"

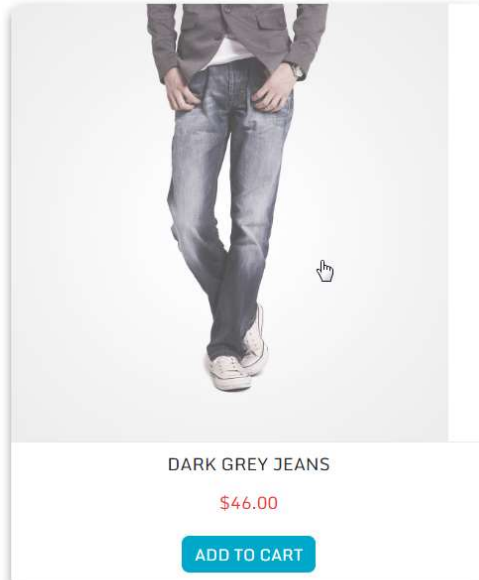
Real result:

The image has a white space on the right

Expected result:

The product image fills the box entirely

Attachments:

**Title:**

Sharing products with twitter platform doesn't work

Type:

Functional

Description:

On the product page, when the user clicks on the icon for sharing a particular product on social media twitter, the user is redirected to an unreachable page.

Steps to reproduce problem:

1. Open <https://academybugs.com> site
2. Click the Find Bugs link on the navigation bar
3. Open a product
4. Click the twitter share button

Real result:

The twitter share button shows an error page

Expected result:

The twitter share button shows an appropriate page

Attachments:



Home / Shop / All Items

Blue Tshirt

\$79.92

Model Number: 3481370

Nam nec tellus a odio tincidunt auctor a ornare odio. Sed non mauris vitae erat consequat auctor eu in elit. Class aptent taciti sociosqu ad litora torquent per conubia nostra, per inceptos himenaeos. Mauris in erat justo. Nullam ac urna eu felis dapibus condimentum sit amet a augue. Sed non neque elit sed.

- 1 + ADD TO CART

Manufacturer: HDX



DESCRIPTION

Nam nec tellus a odio tincidunt auctor a ornare odio. Sed non mauris vitae erat consequat auctor eu in elit. Class aptent

USD

PRODUCT SEARCH

Search

HOT ITEM



Ta witryna jest nieosiągalna

Nie udało się znaleźć adresu IP serwera ze stroną [twitter.cointent](#).

Wypróbuj te rozwiązania:

- ✓ Sprawdź połączenie
- ✓ Checking the proxy, firewall, and DNS configuration
- ✓ [Uruchom Diagnostykę sieci systemu Windows](#)

ERR_NAME_NOT_RESOLVED

Sprawdź swoje połączenie internetowe.

Sprawdź przewody i uruchom ponownie routery, modemy lub inne urządzenia sieciowe, których używasz.

Check your DNS settings.

Jeśli nie masz pewności, co to oznacza, skontaktuj się z administratorem sieci.

Title:

Changing currency to another does not work

Type:

Functional

Description:

On the product page, the functionality (SELECT) related to the change of currencies of the product price does not work

Steps to reproduce problem:

1. Open <https://academybugs.com> site
2. Click the Find Bugs link on the navigation bar
3. Open a product
4. Change the currency in the right side menu

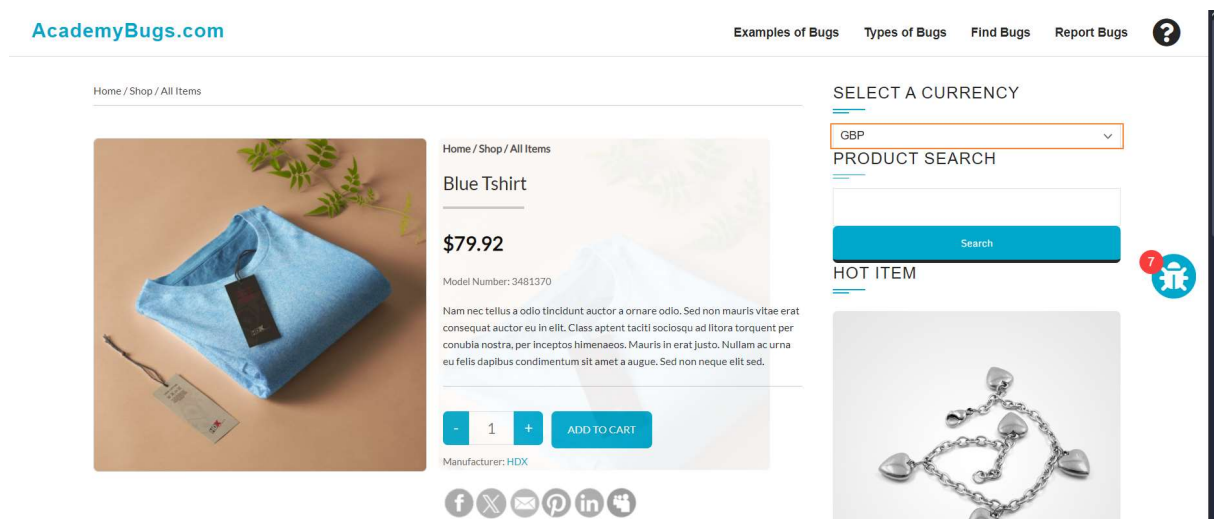
Real result:

The page freezes when changing the currency

Expected result:

The currency is changed as expected

Attachments:



Title:

When select an option from the price filter, the list of products is not displayed

Type:

Functional

Description:

On the products page in the side box, there are price filters. When select a range, the products associated with that price range do not show up.

Steps to reproduce problem:

1. Open <https://academybugs.com> site
2. Click the Find Bugs link on the navigation bar
3. Open a product
4. On the right side menu find the Filter by Price section
5. Select any of the price ranges
6. Also open any item from the right side Store Menu and select the price ranges on the right side menu

Real result:

The same page reloads

Expected result:

A list of products in the selected price range is shown

Attachments:

quired fields are marked *

Email*

Website

All Items

Accessories [+]

Fashion Type [+]

Women's Pants

FILTER BY PRICE

[\\$15.00 - \\$19.99 \(1\)](#)

[\\$25.00 - \\$49.99 \(2\)](#)

[\\$50.00 - \\$99.99 \(3\) X](#)

[\\$100.00 - \\$299.99 \(11\)](#)

[Greater Than \\$299.99 \(1\)](#)

SHOPPING CART

Shopping Cart (0)

YOUR ACCOUNT

Email Address*

Title:

Infinite loader after logging in

Type:

Performance

Description:

After logging into the account, a loader appears in the billing address section that never stops spinning. The data does not load.

Steps to reproduce problem:

1. Open <https://academybugs.com> site
2. Click the Find Bugs tab
3. Move to the login page
4. Log in to the account by providing correct data

Real result:

In the billing address section loader appears

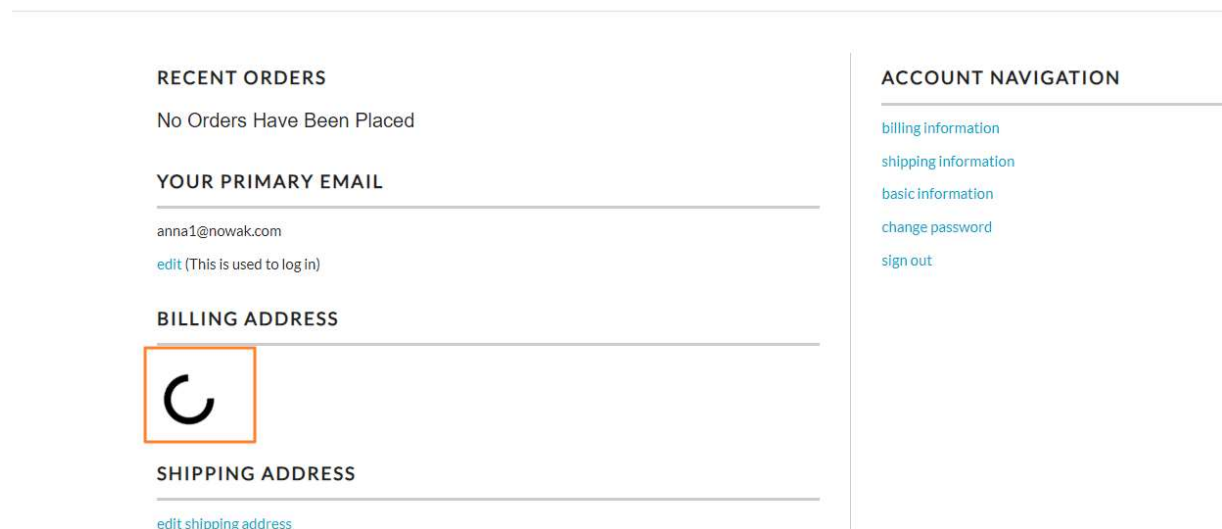
Expected result:

Correct user data is loaded in the billing address section

Attachments:

AcademyBugs.com

Example:



Title:

User data not saved in billing information tab

Type:

Performance

Description:

After going to the billing information tab of the user's account and filling in the required data correctly, the form cannot be saved. An infinite loader appears.

Steps to reproduce problem:

1. Open <https://academybugs.com> site
2. Click the Find Bugs tab
3. Move to the login page
4. Log in to the account by providing correct data
5. Click the billing information tab
6. Fill all required data by providing correct data
7. Click the update button

Real result:

Billing information is updated after filling out the form and clicking update

Expected result:

Billing information loads infinitely after filling out the form and clicking update

Attachments:

The screenshot displays a user profile form with the following fields and values:

- First Name*: Anna
- Last Name*: Nowak
- Company Name: (empty)
- Address*: Marszałkowska
- City*: Warszawa
- State: (empty)
- Zip Code*: 00-014
- Phone*: 678321123

On the right side of the form, there are two links: [change password](#) and [sign out](#).

At the bottom of the form, there is a circular infinite loader icon (a circle with a dot in the center) highlighted by an orange square, indicating that the form is stuck in a loading state. To the right of the loader are two buttons: **CANCEL** and **UPDATE**.

Title:

Shopping cart prices miscalculate

Type:

Functional

Description:

After adding the product to the shopping cart and then going to the shopping cart page, it was noticed that the final price of the product was miscalculated. It is too large.

Steps to reproduce problem:

1. Open <https://academybugs.com>
2. Click the Find Bugs link on the navigation bar
3. Add one or more products to the cart
4. Click the "View cart" link on top of the page, or click "Continue to Shipping" in the checkout details page

Real result:


The grand total is \$100 more than the sum of all products in the cart

Expected result:

The grand total is equal to the sum of all products in the cart

Attachments:

SHOPPING CART > CHECKOUT DETAILS > SUBMIT PAYMENT

PRODUCT	PRICE	QUANTITY	TOTAL
 Bright Red Bag	\$92.94	<div>- 1 +</div> <div>UPDATE</div>	\$92.94

CART TOTALS

Cart Subtotal	\$92.94
Shipping	\$7.99
Grand Total	\$200.93

CHECKOUT

CONTINUE SHOPPING

COUPON

Enter Coupon Code

APPLY COUPON

