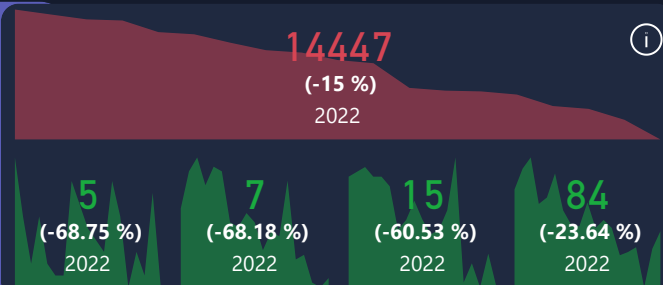
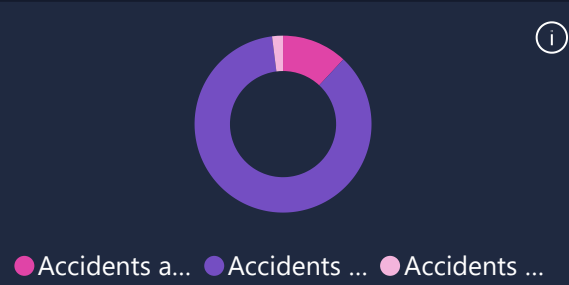


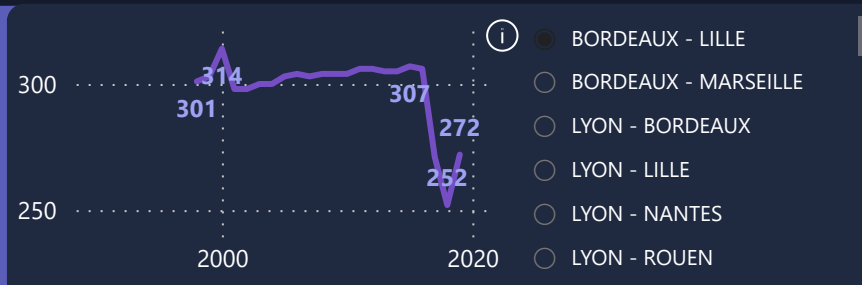
Collisions



Accidents



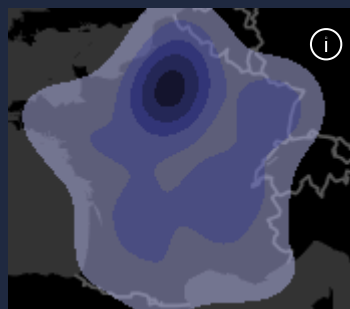
Temps parcours



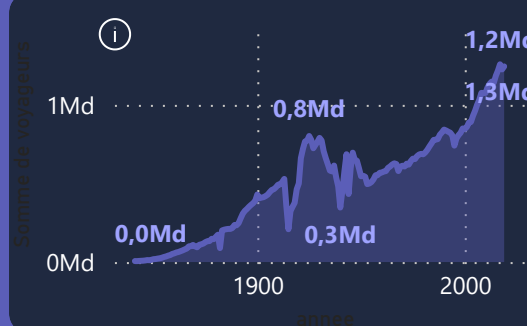
Fréquentation

Gares Fréquentations 2015 → 2022

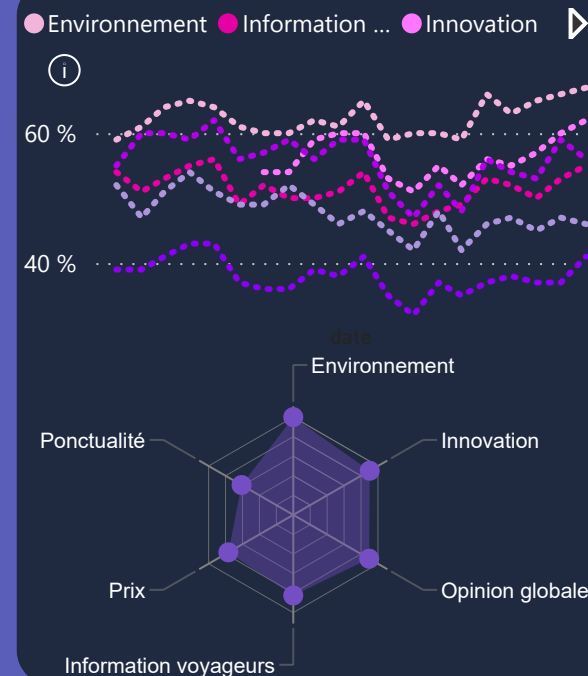
Paris Gare du Nord	13 186 840 952
Paris Saint-Lazare	6 801 534 312
Paris Gare de Lyon	6 423 792 048
Paris Montparnasse	3 351 851 112
Paris Est	2 206 801 416



Evolution trafic



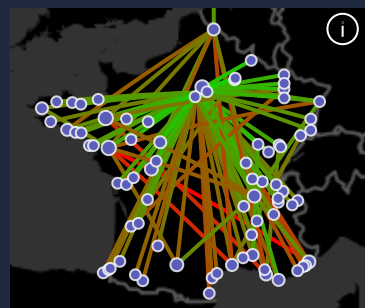
Satisfaction client



Pollution

Trajet Empreinte kgCo2 - TGV (1 pers) Empreinte kgCo2 - Voiture (1 pers)

Nantes - Nice	3,66	260,43
Montpellier Saint-Roch - Nantes	3,03	215,49
Marseille Saint-Charles - Rennes	3,00	213,44
Paris Gare de Lyon - Nice	2,63	187,53
Lille Europe - Marseille Saint-Charles	2,62	186,44

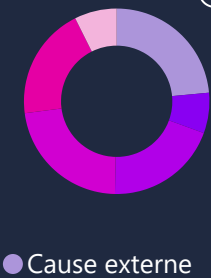
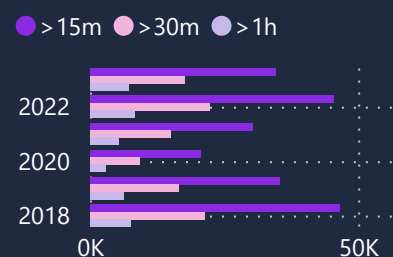


Régularité

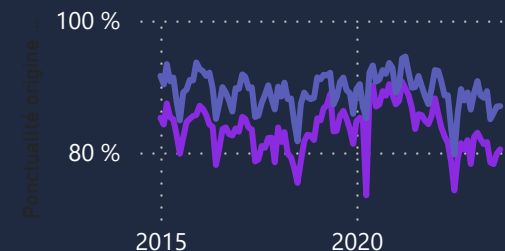
Trajet Annulations 2023 (%) 2018 -> 2023

Paris Lyon - Saint Etienne Chateaufoux	9,72
Paris Lyon - Grenoble	9,59
Grenoble - Paris Lyon	9,16
Italie - Paris Lyon	9,14
Paris Montparnasse - La Rochelle Ville	8,87

Retards



Ponctualité origine Régularité composite



@ressources.data.sncf.com

