



Basal


Maximum Basal Rate	8,00 U/Hr		 Updates
--------------------	-----------	--	--

Basal 1 (active)

24-Hour Total	13,450 U	
---------------	----------	---


[illegible]

Basal 2

24-Hour Total	--	
---------------	----	---

[illegible]

Basal 3

24-Hour Total	--	
---------------	----	---

[illegible]

Bolus

Bolus Wizard	On
Units	g, mg/dL
Active Insulin Time (h:mm)	2:00
Maximum Bolus	25,0 U

Easy Bolus	Off
Bolus Increment	0,025 U
Bolus Speed	Standard
Dual/Square	On/On

**Carbohydrate Ratio
(g/U)**

[illegible]


Insulin Sensitivity
(mg/dL per U)

[illegible]


**Blood Glucose
Target (mg/dL)**


[illegible]

Preset Bolus

Name	Normal	Square	 Updates
Bolus 1			
Breakfast			
Dinner			
Lunch			
Snack			
Bolus 2			
Bolus 3			
Bolus 4			

Preset Temp

Name	Rate	Duration	
High Activity			
Moderate Activity			
Low Activity			
Sick			

Name	Rate	Duration	
Temp 1			
Temp 2			
Temp 3			
Temp 4			

SmartGuard	
SmartGuard	On
Target	120 mg/dL
Auto Correction	On

[illegible][illegible]

Sensor	
Sensor	On
Calibration Reminder	Off
Calibration Reminder Time	Off

Notes

[illegible]

Reminders	
Low Reservoir Warning	Insulin Units
Amount	5 U
Bolus BG Check	Off
Set Change	Off

Missed Meal Bolus			
	Name	Start	End
	Meal 1	Off	Off
	Meal 2	Off	Off
	Meal 3	Off	Off
	Meal 4	Off	Off
	Meal 5	Off	Off
	Meal 6	Off	Off
	Meal 7	Off	Off
	Meal 8	Off	Off

Personal Reminders	
Name	Time
Reminder 1	Off
Reminder 2	Off
Reminder 3	Off
Reminder 4	Off
Reminder 5	Off
Reminder 6	Off
BG Check	Off
Medication	Off

Utilities	
Block Mode	Off
Time Format	24 Hr
Brightness	Auto
Backlight Timeout	30 s
Audio Options	Audio
Alarm Volume	3
Auto Suspend	Off