

AMERICAN INTERNATIONAL UNIVERSITY- BANGLADESH



Faculty of Science and Technology

Assignment Cover Sheet

Assignment Title:	Heart-Failure Prediction with machine learning		
Assignment No:	01	Date of Submission: 18 April 2022	
Course Title:	Data Warehousing and Data Mining		
Course Code:	01211	Section: A	
Semester:	Spring	2021-22	Course Teacher: AKINUL ISLAM JONY

Declaration and Statement of Authorship:

1. I/we hold a copy of this Assignment/Case-Study, which can be produced if the original is lost/damaged.
2. This Assignment/Case-Study is my/our original work and no part of it has been copied from any other student's work or from any other source except where due acknowledgement is made.
3. No part of this Assignment/Case-Study has been written for me/us by any other person except where such collaboration has been authorized by the concerned teacher and is clearly acknowledged in the assignment.
4. I/we have not previously submitted or currently submitting this work for any other course/unit.
5. This work may be reproduced, communicated, compared and archived for the purpose of detecting plagiarism.
6. I/we give permission for a copy of my/our marked work to be retained by the Faculty for review and comparison, including review by external examiners.
7. I/we understand that Plagiarism is the presentation of the work, idea or creation of another person as though it is your own. It is a form of cheating and is a very serious academic offence that may lead to expulsion from the University. Plagiarized material can be drawn from, and presented in, written, graphic and visual form, including electronic data, and oral presentations. Plagiarism occurs when the origin of them material used is not appropriately cited.
8. I/we also understand that enabling plagiarism is the act of assisting or allowing another person to plagiarize or to copy my/our work.

* Student(s) must complete all details except the faculty use part.

** Please submit all assignments to your course teacher or the office of the concerned teacher.

No	Name	ID	Program	Signature
1	PAUL, ANIK KUMAR	19-39880-1	BSc [CSE]	
2	HASAN, MD. JAHID	19-39899-1	BSc [CSE]	
3	Kaniz Fatima	19-39712-1	BSc [CSE]	
4	Dilruba khanam jesey	19-39979-1	BSc [CSE]	
5	Ridwan Mannan Rahat	18-38990-3	BSc [CSE]	

Faculty use only

FACULTY COMMENTS	Marks Obtained	
	Total Marks	

Heart-Failure Prediction with machine learning

PAUL, ANIK KUMAR

19-39880-1

anikkumarpaul995@gmail.com

HASAN, MD. JAHID

19-39899-1

jahidh101894@gmail.com

Kaniz Fatima

19-39712-1

Kanizfatima662@gmail.com

Dilruba khanam jeseey

19-39979-1

Jess.jeseey@gmail.com

Ridwan Mannan Rahat

18-38990-3

18-38990-3@student.aiub.edu

Introduction

Heart diseases has increased due to smoking, lack of physical activity and other reasons which put pressure on the heart. Heart failure occurs when the heart cannot pump enough blood to meet the needs of the body. Machine learning can predict patients survival from their data by simulating them and important features can help in survival.

Data



Figure 1: Dataset
[1]

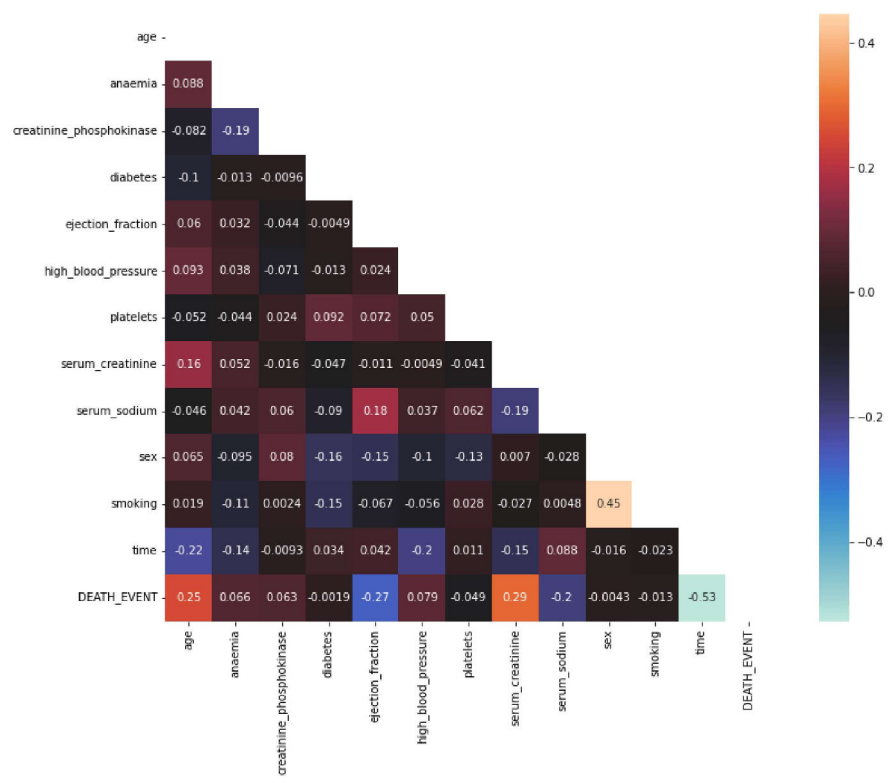
This data-set contain the medical records of 299 heart failure patients collected at the Faisalabad Institute of Cardiology, during April–December 2015. The data-set contains 13 features.

Model Development

We analyze a data-set of 299 patients with heart failure which is collected in 2015. We apply KNN, Naive Bayes and Decision Tree to predict the patients survival and also to rank the features corresponding to the most important risk factors. We also compare these results with machine learning algorithms.

4/18/22, 6:58 AM

HeartFailurePrediction - Jupyter Notebook



localhost:8888/notebooks/HeartFailurePrediction.ipynb

7/16

Figure 2: Heatmap

0.1 Algorithm: KNN

Algo: KNeighborsClassifier

In [14]:

```
knn=np.zeros(100);
for i in range(0,len(knn)):
    knn_model = KNeighborsClassifier(n_neighbors=i+1)
    knn_model.fit(X_train, y_train)
    yhpredict_knn=knn_model.predict(X_test)
    knn[i]=accuracy_score(y_test, yhpredict_knn)

# print("KNN Accuracy: ",np.round(knn.max(),3), ' with N = ',knn.argmax()+1)
print("KNN Accuracy: ",np.round(knn.max(),3))
plt.plot(np.arange(0,100),knn)
plt.plot(knn.argmax(),knn.max(),'or')
plt.title('KNN Accuracy Score')
plt.xlabel('N')
plt.ylabel('Accuracy')
plt.show()
```

KNN Accuracy: 0.678

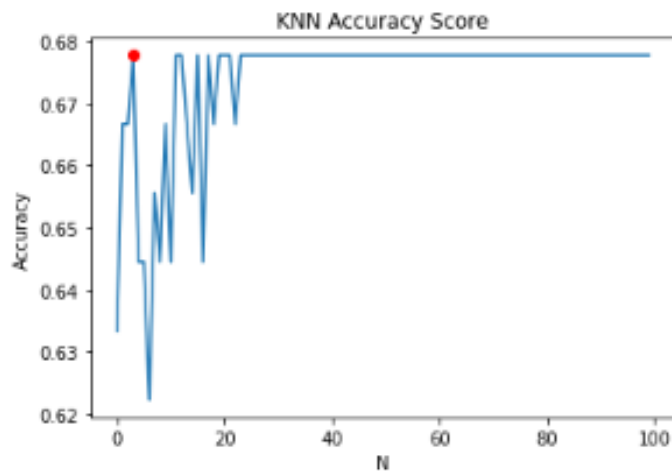


Figure 3: KNN

0.2 Algorithm: GaussianNB

Algo: GaussianNB

In [18]:

```
gnb=np.zeros(100)
params_NB = np.logspace(0,-9, num=100)
for i in range(0,len(params_NB)):
    gnb_model = GaussianNB(var_smoothing=params_NB[i])
    gnb_model.fit(X_train, y_train)
    yhpredict_gnb=gnb_model.predict(X_test)
    gnb[i]=accuracy_score(y_test, yhpredict_gnb)

# print("Naive Bayes Accuracy: ",np.round(gnb.max(),3), ' with Smoothing = ',params_NB[gnb.argmax()])
print("Naive Bayes Accuracy: ",np.round(gnb.max(),3))
plt.plot(params_NB,gnb,'.-')
plt.plot(params_NB[gnb.argmax()],gnb.max(),'or')
plt.title('Naive Bayes Accuracy Score')
plt.xscale('log')
# plt.xlabel('Var Smoothing')
plt.ylabel('Accuracy')
plt.show()
```

Naive Bayes Accuracy: 0.789

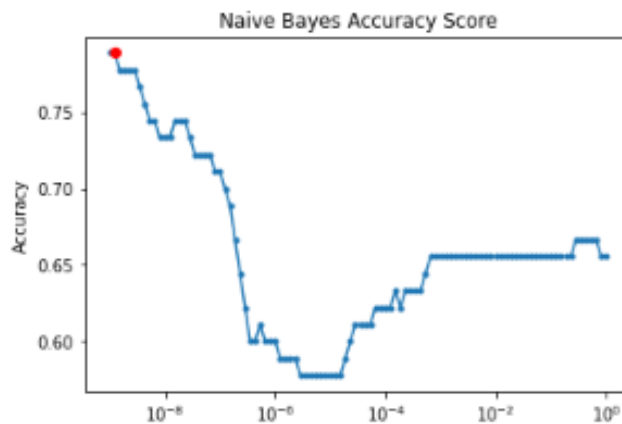


Figure 4: GaussianNB

0.3 Algorithm: DecisionTree

Algo: DecisionTreeClassifier

```
In [16]: # e_dtc=np.zeros(100)
# params_NB = np.logspace(0, -9, num=100)
# for i in range(0, len(params_NB)):
#     e_dtc = DecisionTreeClassifier(n_neighbors=i+1)
#     dtc_model.fit(X_train, y_train)
#     yh_dtc=dtc_model.predict(X_test)
#     e_dtc[i]=accuracy_score(y_test, yh_dtc)

# print("Naive Bayes Prediction Accuracy Score: ", np.round(e_dtc.max(), 3), ' with N = ', e_dtc.argmax()+1)
# plt.plot(np.arange(1, 101), e_dtc)
# plt.plot(e_dtc.argmax()+1, e_dtc.max(), 'or')
# plt.title('Naive Bayes Accuracy Score')
# plt.xscale('Log')
# plt.xlabel('Var Smoothing')
# plt.ylabel('Accuracy')
# plt.show()

dtree = DecisionTreeClassifier(random_state=4)
dtree.fit(X_train, y_train)
predictions = dtree.predict(X_test)
dtree_accuracy = accuracy_score(y_test, predictions)
print('DecisionTree Accuracy: ', np.round(dtree_accuracy, 3))
# plt.plot([X_test, predictions])
# plt.show

DecisionTree Accuracy: 0.756
```

Figure 5: DecisionTree

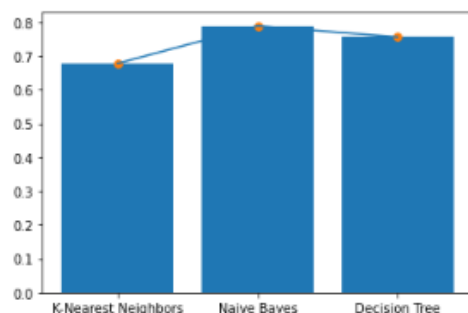
Comparison

Comparing Algorithms in Bar Chart

```
In [17]: plt.bar(['K-Nearest Neighbors', 'Naive Bayes', 'Decision Tree'], [knn.max(), gnb.max(), dtree_accuracy.max()])
plt.scatter(['K-Nearest Neighbors', 'Naive Bayes', 'Decision Tree'], [knn.max(), gnb.max(), dtree_accuracy.max()])
plt.plot(['K-Nearest Neighbors', 'Naive Bayes', 'Decision Tree'], [knn.max(), gnb.max(), dtree_accuracy.max()])

print("KNN Accuracy: ", np.round(knn.max(), 3))
print("Naive Bayes Accuracy: ", np.round(gnb.max(), 3))
print("DecisionTree Accuracy: ", np.round(dtree_accuracy, 3))
```

KNN Accuracy: 0.678
Naive Bayes Accuracy: 0.789
DecisionTree Accuracy: 0.756



Naive Bayes shows the highest Accuracy score and KNN shows the lowest accuracy score among the three algorithms. Accuracy of Naive Bayes and Decision Tree algorithms are almost similar.

Figure 6: Comparison

Discussion

It might be possible to predict the survival of patients with heart failure from their serum creatinine and ejection fraction, but also that the prediction made on these two features alone can be more accurate than the predictions made on the complete dataset.

KNN Accuracy: 0.678

Naive Bayes Accuracy: 0.789

DecisionTree Accuracy: 0.756

We can see that, between three algorithms, Naive bayes shows the highest accuracy.

Conclusion

In this project, use of machine learning in medical is shown and it has the potential to impact on clinical practice. Now it's the new supporting tool for the physicians to predict if a heart failure patient will survive or not. If a patient survive after heart failure doctors can monitor how should the live to avoid further problems with prediction of machine learning algorithm.

References

- [1] D.and Jurman Chicco. "Machine learning can predict survival of patients with heart failure from serum creatinine and ejection fraction alone". In: (). DOI: <https://doi.org/10.1186/s12911-020-1023-5>.