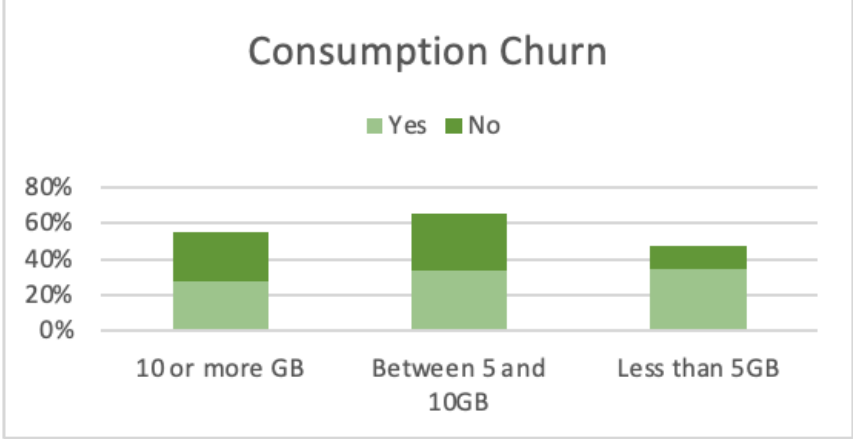
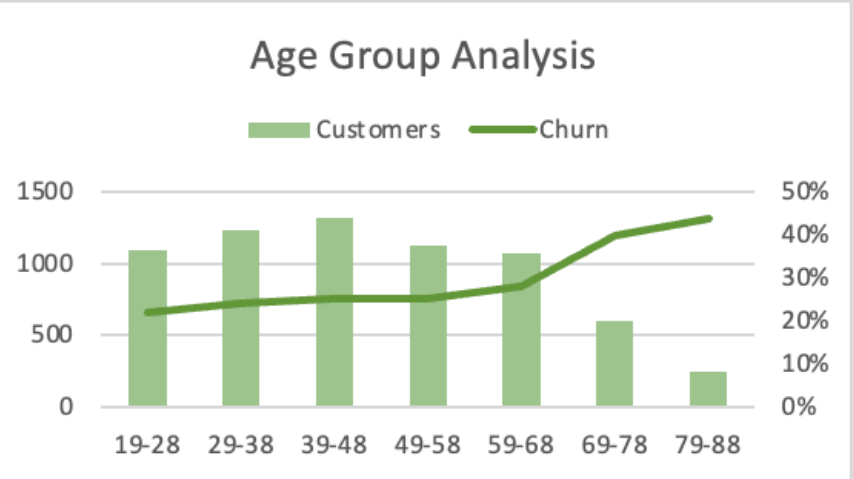
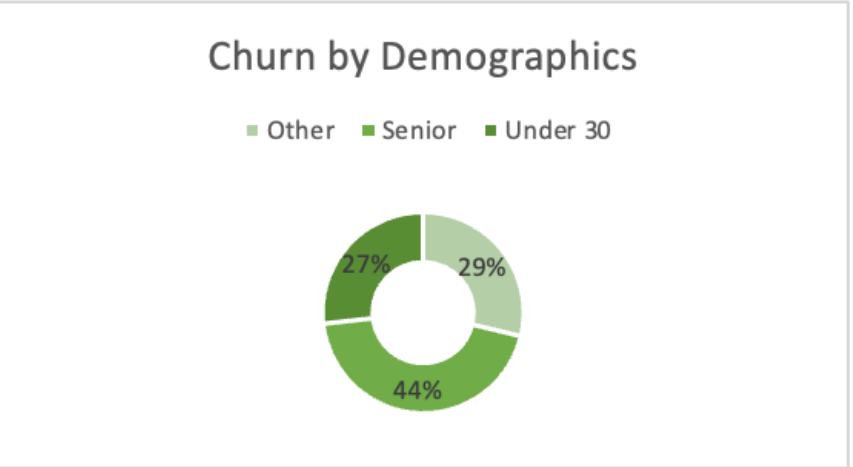
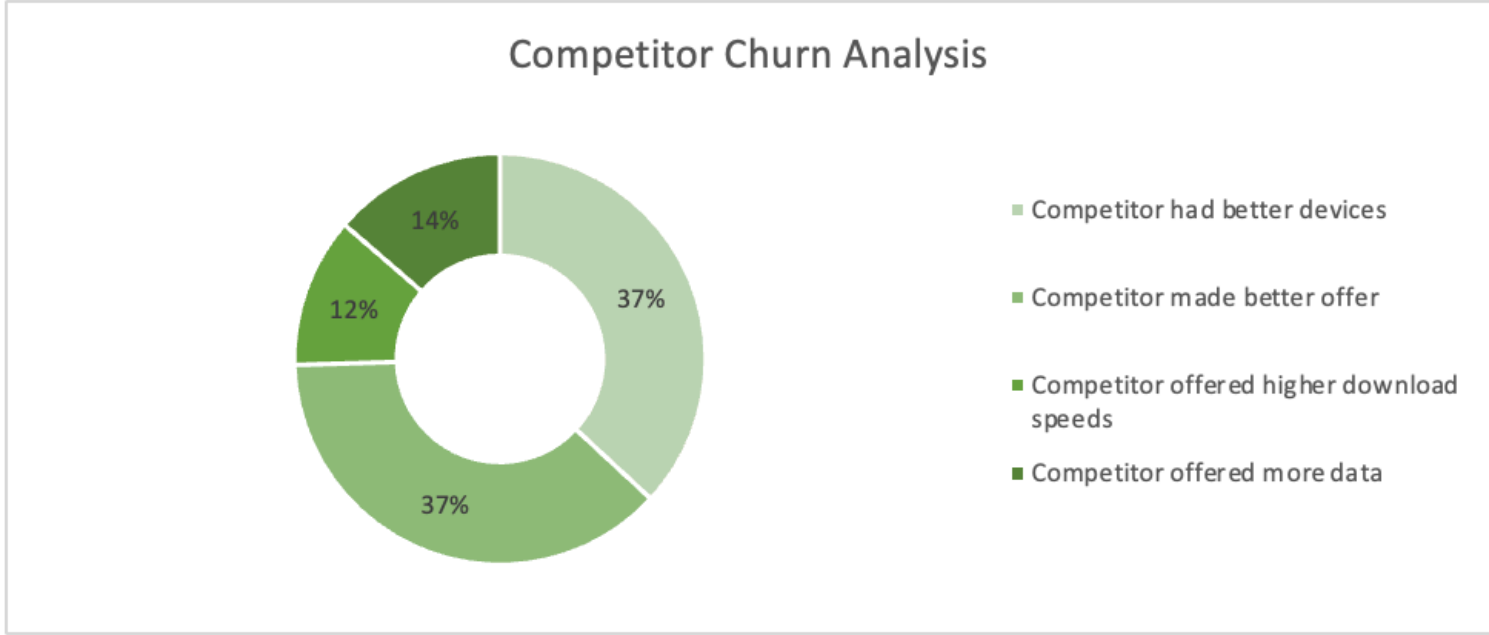
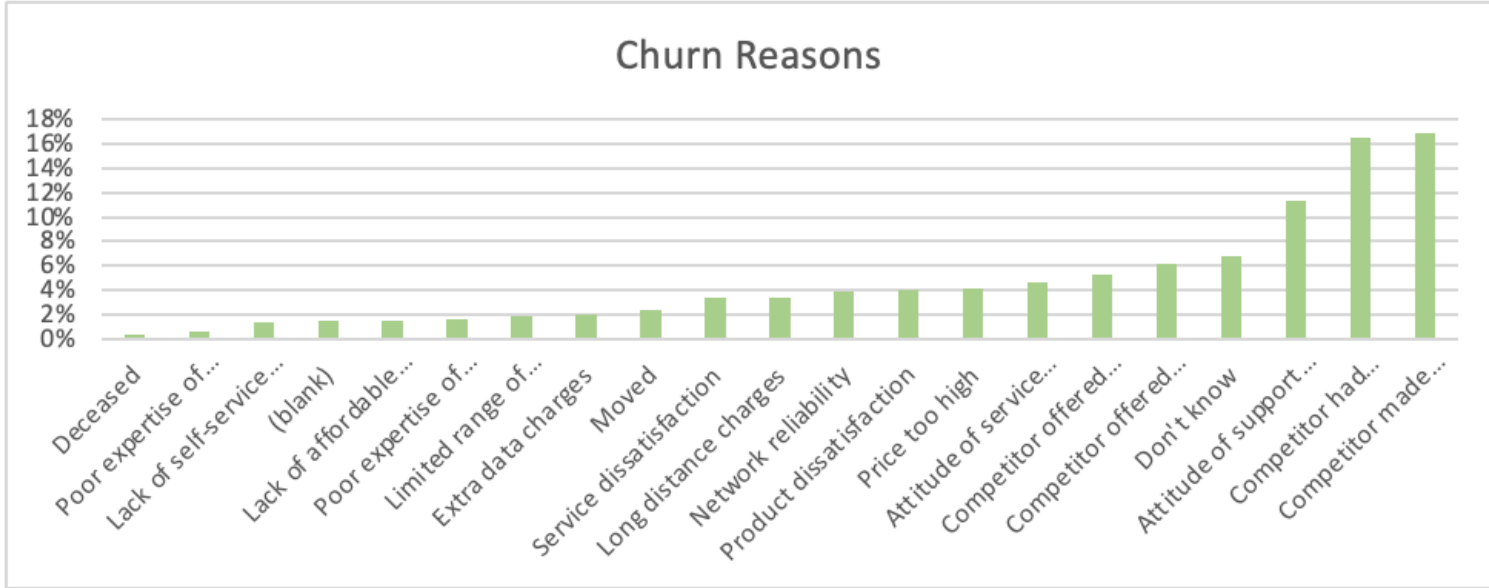


| Total Customers | Churned Customers | Churn Rate % |
|-----------------|-------------------|--------------|
| 6687            | 1796              | 26.86%       |



|           |     |
|-----------|-----|
| Intl Plan | yes |
|-----------|-----|

| Row Labels | Churn Rate |
|------------|------------|
| CA         | 75.00%     |
| IN         | 66.67%     |
| NH         | 62.50%     |
| LA         | 50.00%     |
| KY         | 50.00%     |
| TX         | 41.67%     |
| NM         | 40.00%     |
| AK         | 37.50%     |
| CO         | 37.50%     |
| OH         | 36.84%     |
| DE         | 35.00%     |
| HI         | 33.33%     |
| PA         | 33.33%     |
| NE         | 33.33%     |
| ME         | 33.33%     |
| MA         | 31.25%     |
| MS         | 31.25%     |
| MO         | 30.77%     |
| MD         | 30.00%     |
| AL         | 29.41%     |
| MI         | 27.78%     |
| OK         | 27.27%     |
| WI         | 25.00%     |
| ID         | 25.00%     |
| ND         | 25.00%     |
| RI         | 25.00%     |