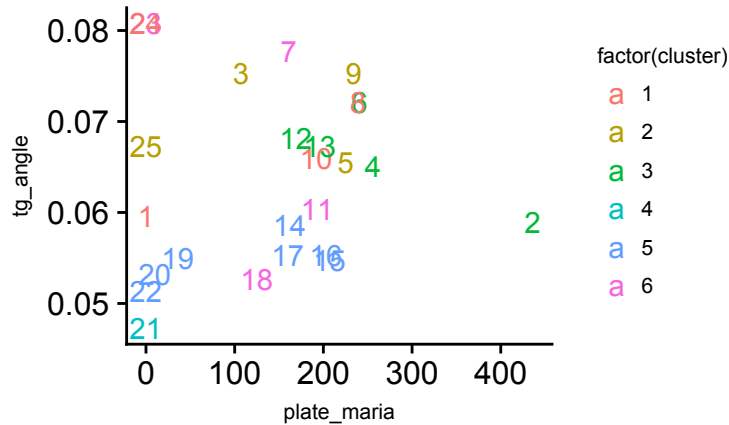
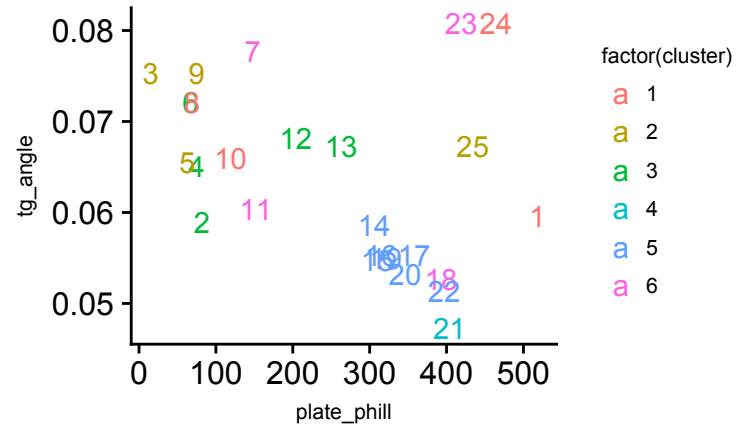


马里亚纳海沟。剖面1-25。 Mariana Trench, Profiles Nr.1-25.  
统计图表。地貌聚类分析。 Pairwise Standard Scatter Plots of k-means Cluster Correlation

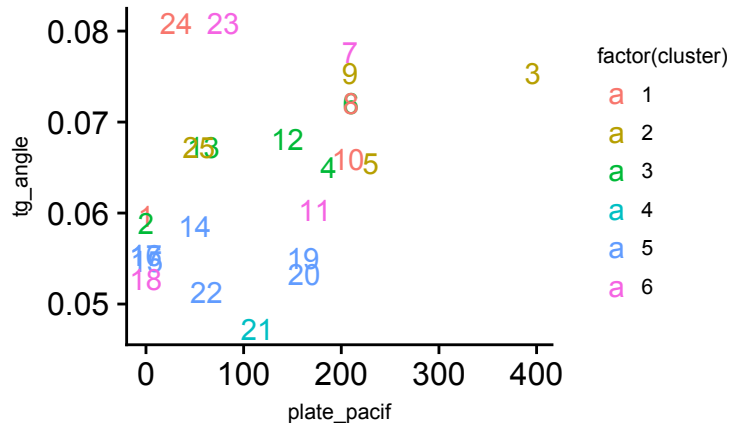
**1** MARIANA Plate; Trench Profiles 1:25; Trench Angles (tg(A/H))



**2** PHILIPPINE Plate; Trench Profiles 1:25; Trench Angles (tg(A/H))



**3** PACIFIC Plate; Trench Profiles 1:25; Trench Angles (tg(A/H))



**4** CAROLINE Plate; Trench Profiles 1:25; Trench Angles (tg(A/H))

