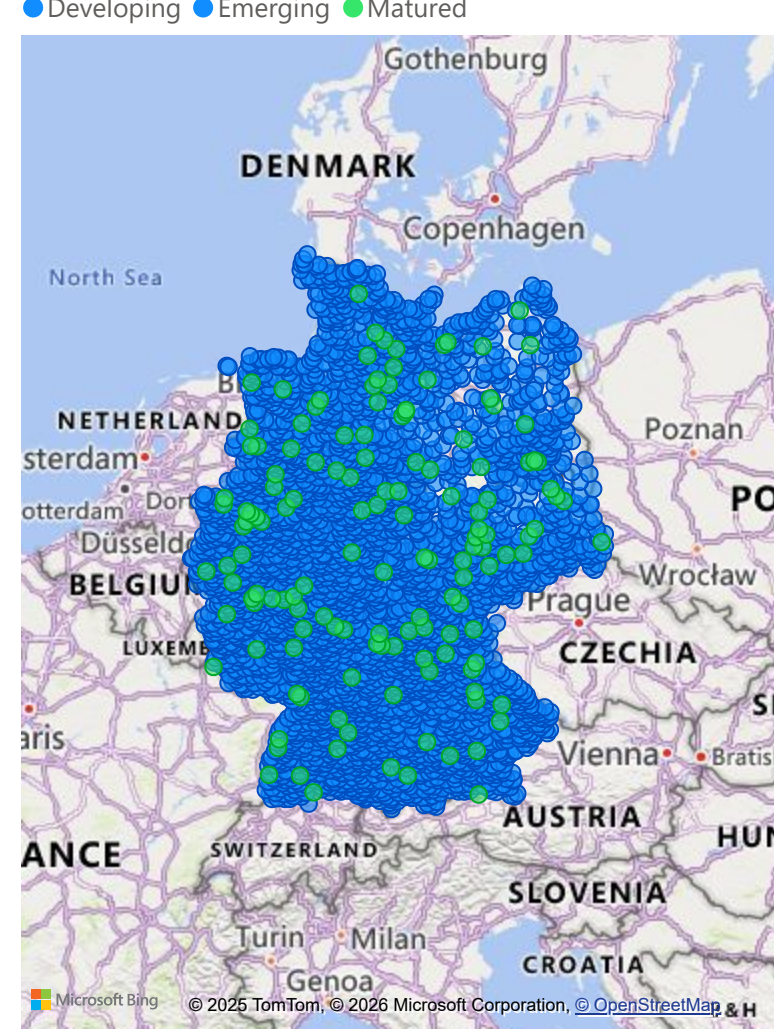
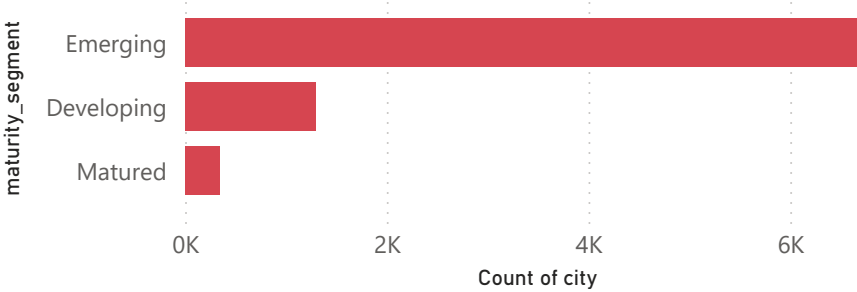


EV Charging Infra Maturity by City



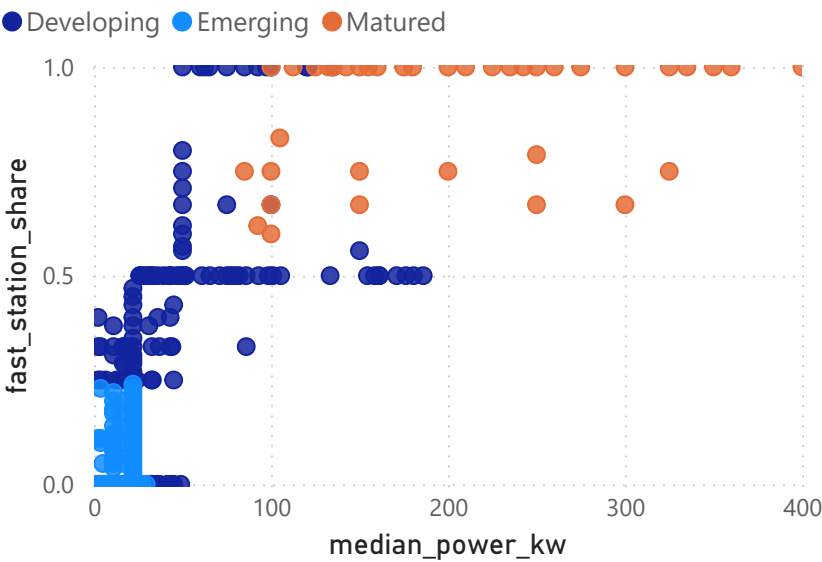
City Distribution by Maturity Level



5598 14.42% 4.15%

Count of city Average of fast_station_share % Mature Cities

Charging Capability Vs Adoption



Maturity Level

Developing

Emerging

Matured

Ultra-Fast DC Availability

No

Yes

Country

AT

BE

BG

CY

CZ

DE

DK

EE

ES

Priority Upgrade City

city	median_power_kw
1	11.00
225	22.00
30952 Ronnenberg	22.00
4-Feb	22.00
555	11.00
65	14.00
66117	22.00
83242	11.00
Aach	22.00
Aachen	11.00
Aachen	22.00
Aachen - Kornelimünster	22.00
Aach-Linz	3.70
Aalen	11.00
Aalen	22.00
Aalen-Dewangen	22.00
Aalen-Waldhausen	22.00