

BANK LOAN REPORT | SUMMARY

Total Loan Applications

313

MTD

0.0K

MoM

-7.9%

Total Funded Amount

\$6.3M

MTD

\$0.7M

MoM

-13.5%

Total Amount Received

\$7.3M

MTD

\$0.8M

MoM

-10.0%

Average Interest Rate

21.4%

MTD

21.8%

MoM

1.9%

Average DTI

14.1%

MTD

14.5%

MoM

1.8%

Summary

Overview

Details

State

All

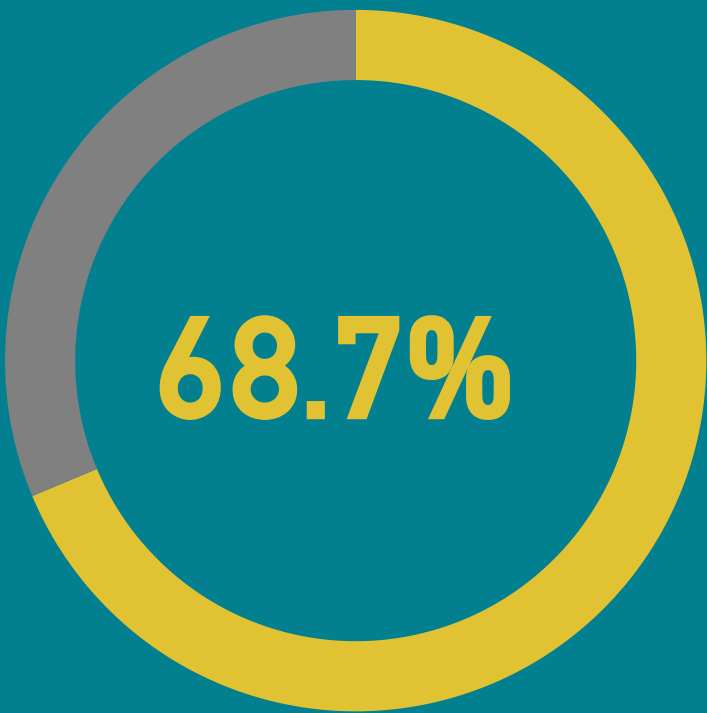
Grade

G

Purpose

All

GOOD LOAN ISSUED



Good

21

Good

\$4

Good

\$6

Welcome to
ArcGIS for Power BI

esri

Get more from Maps with new experiences provided by Esri. You can create rich maps and analyze them with unique interactions and demographics.

By clicking OK, you agree (a) to be bound by the Esri [terms](#) and [privacy policy](#), (b) you will be sharing your data and contact information with Esri, who will use it according to its terms and privacy policy, and (c) Esri may store and process your data in the United States or any other country in which Esri maintains facilities.

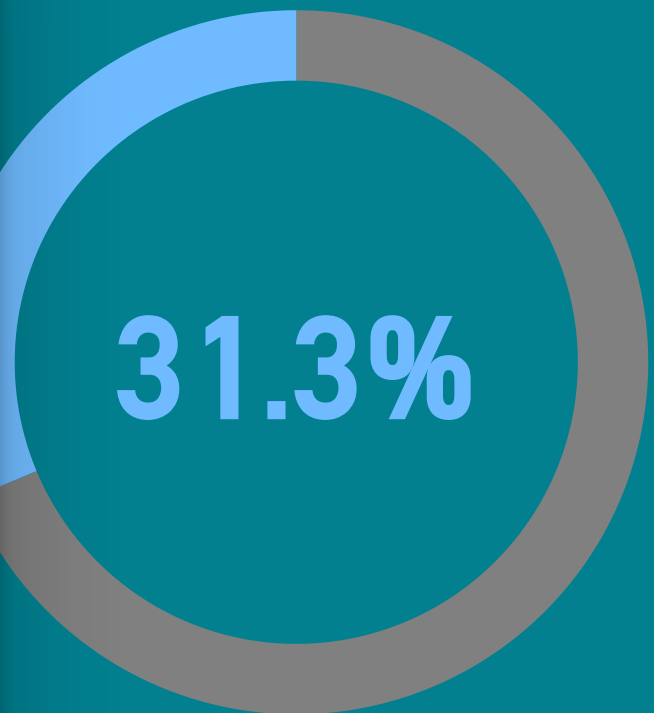
Microsoft does not provide, does not control, and is not responsible for the map data shown when using this mapping service.

[Learn more about ArcGIS for Power BI...](#)

OK

Cancel

BAD LOAN ISSUED



Bad Loan Applications

98

Bad Loan Funded Amount

\$1.8M

Bad Loan Amount Received

\$983.2K

LOAN STATUS

loan_status	Total Loan Application	Total Funded Amount	Total Amount Received	MTD Funded Applications	MTD Total Amount Received	Avg Interest Rate	Avg DTI
Current	17	\$336,025	\$511,365	\$46,250	\$69,437	22.96%	13.59%
Charged Off	98	\$1,829,225	\$983,165	\$232,575	\$134,248	21.50%	13.95%
Fully Paid	198	\$4,182,825	\$5,771,527	\$456,750	\$597,085	21.22%	14.15%
Grand Total	313	\$6,348,075	\$7,266,057	\$735,575	\$800,770	21.40%	14.06%

BANK LOAN REPORT | OVERVIEW

Total Loan Applications

446

MTD

0.0K

MoM

-12.5%

Total Funded Amount

\$5.1M

MTD

\$0.6M

MoM

-10.1%

Total Amount Received

\$5.5M

MTD

\$0.8M

MoM

12.0%

Average Interest Rate

12.1%

MTD

12.6%

MoM

3.4%

Average DTI

13.5%

MTD

14.5%

MoM

3.0%

Summary

Overview

Details

Select Measure

Total Amount Rec... ▾

State

WI ▾

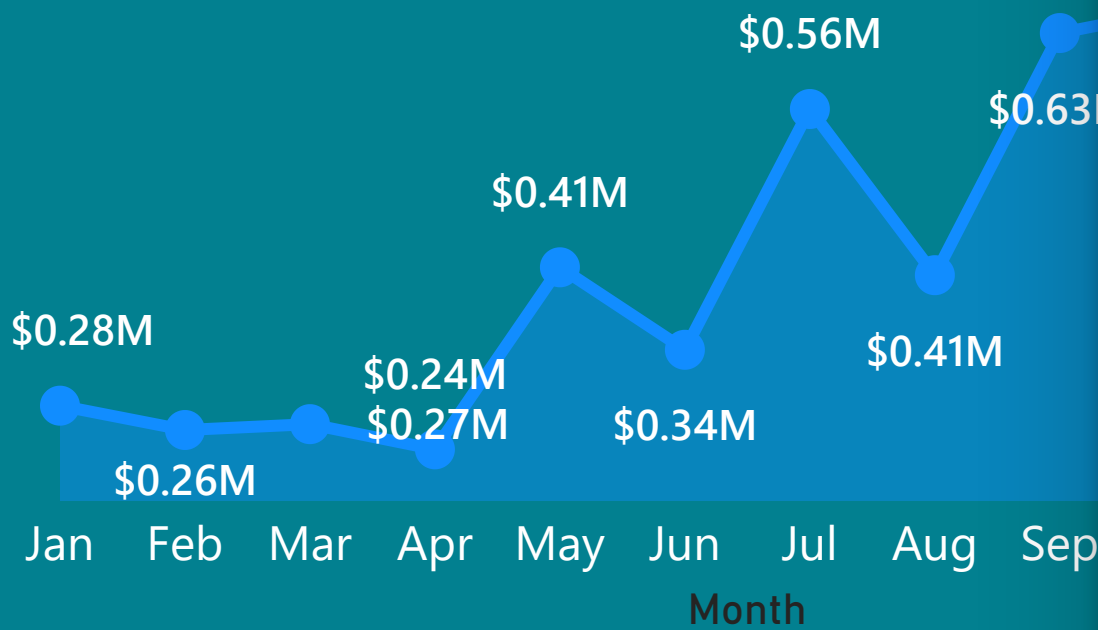
Grade

All ▾

Good Vs Bad Loan

All ▾

Total Amount Received by Month



Welcome to
ArcGIS for Power BI

esri

Get more from Maps with new experiences provided by Esri. You can create rich maps and analyze them with unique interactions and demographics.

By clicking OK, you agree (a) to be bound by the Esri [terms](#) and [privacy policy](#), (b) you will be sharing your data and contact information with Esri, who will use it according to its terms and privacy policy, and (c) Esri may store and process your data in the United States or any other country in which Esri maintains facilities.

Microsoft does not provide, does not control, and is not responsible for the map data shown when using this mapping service.

[Learn more about ArcGIS for Power BI...](#)

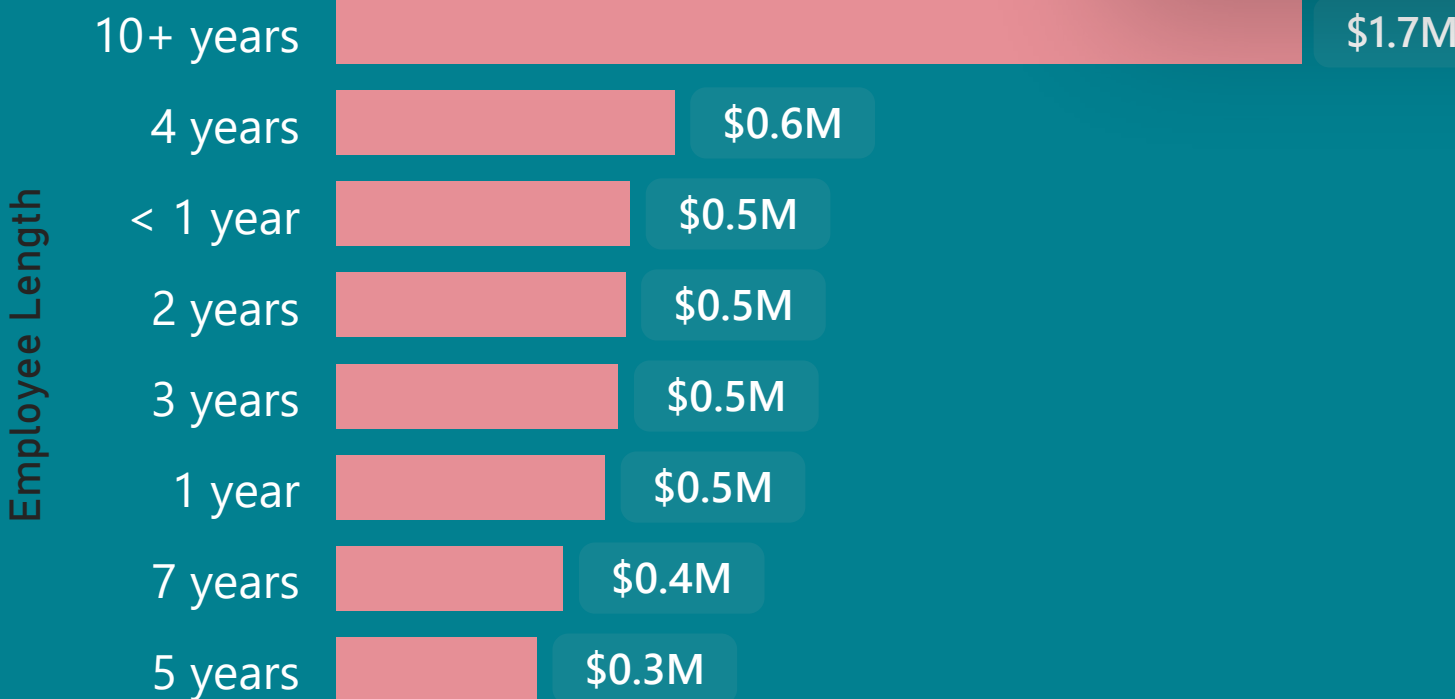
OK

Cancel

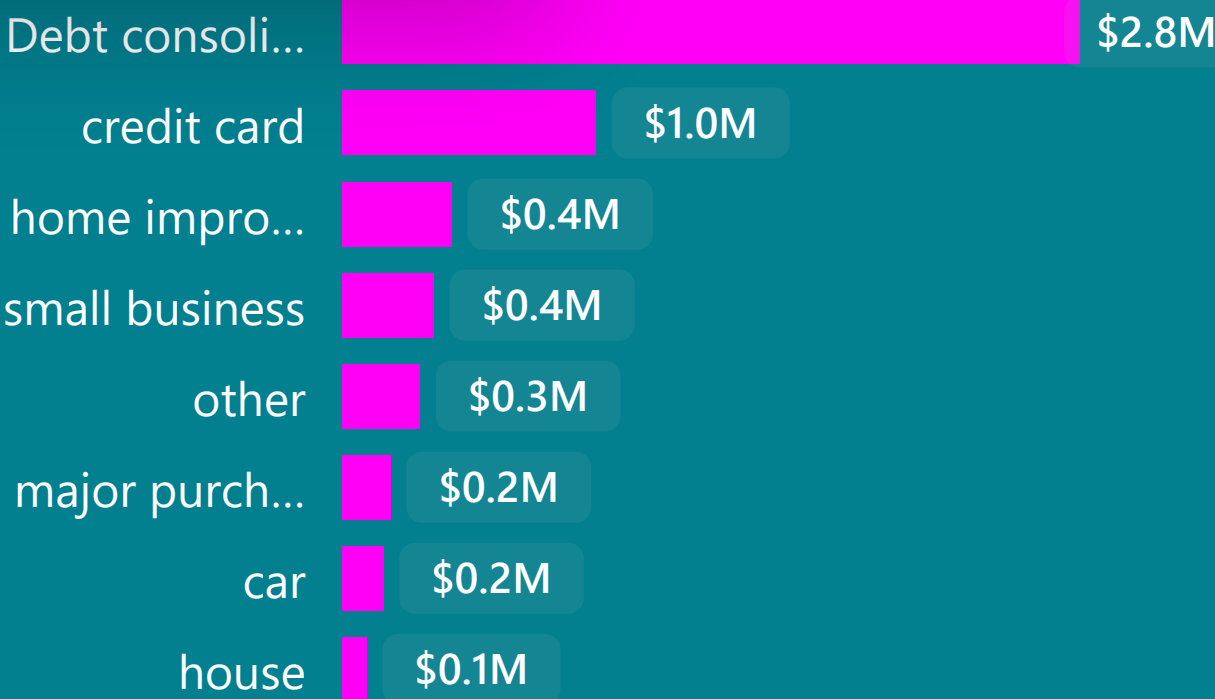
Total Amount Received by Address State




Total Amount Received by Employee Length



Total Amount Received by Purpose



Total Amount Received by Home Ownership



BANK LOAN REPORT | DETAILS

Total Loan Applications

38.6K

MTD

4.3K

MoM

6.9%

Total Funded Amount

\$435.8M

MTD

\$54.0M

MoM

13.0%

Total Amount Received

\$473.1M

MTD

\$58.1M

MoM

15.8%

Average Interest Rate

12.0%

MTD

12.4%

MoM

3.5%

Average DTI

13.3%

MTD

13.7%

MoM

2.7%

Summary

Overview

Details

State

All

Grade

All

Good Vs Bad Loan

All

id	Purpose	Home Category	Home Subcategory	Category	Subcategory	Created At	Funded Amount	Int Rate	Installments	Amount Received
54734	Debt consolidation	RENT				Monday, May 09, 2021	\$25,000	0.12	829.10	\$2,500
55742	credit card	RENT				Monday, May 09, 2021	\$7,000	0.11	228.22	\$700
57245	Debt consolidation	OWN				Monday, May 10, 2021	\$1,200	0.13	40.50	\$120
57416	Debt consolidation	RENT				Monday, May 09, 2021	\$10,800	0.14	366.86	\$1,080
58915	Debt consolidation	RENT				Monday, May 09, 2021	\$7,500	0.10	162.34	\$750
59006	credit card	MORTGAGE				Monday, May 09, 2021	\$3,000	0.14	102.92	\$300
61390	credit card	MORTGAGE				Monday, May 10, 2021	\$4,000	0.08	125.13	\$400
61419	Debt consolidation	RENT				Monday, May 10, 2021	\$5,600	0.15	194.02	\$560
62102	Debt consolidation	RENT				Monday, May 09, 2021	\$3,200	0.10	103.08	\$320
65426	car	MORTGAGE				Monday, May 09, 2021	\$4,000	0.11	131.22	\$400
65640	home improvement	MORTGAGE	C	C2		Saturday, May 08, 2021	\$5,000	0.11	87.19	\$500
66431	Debt consolidation	RENT	B	B5		Tuesday, February 09, 2021	\$2,525	0.12	84.12	\$252
66749	Debt consolidation	MORTGAGE	C	C4		Wednesday, December 08, 2021	\$10,625	0.13	360.43	\$1,062
66943	Debt consolidation	RENT	B	B4		Tuesday, August 10, 2021	\$2,800	0.11	61.57	\$280
66964	Debt consolidation	MORTGAGE	D	D3		Tuesday, June 08, 2021	\$7,500	0.13	253.58	\$750
67503	Debt consolidation	MORTGAGE	A	A4		Saturday, October 09, 2021	\$10,000	0.09	316.11	\$1,000
68163	small business	MORTGAGE	A	A3		Wednesday, February 10, 2021	\$3,000	0.07	92.82	\$300
68381	Debt consolidation	RENT	A	A5		Monday, March 08, 2021	\$6,625	0.09	209.54	\$662