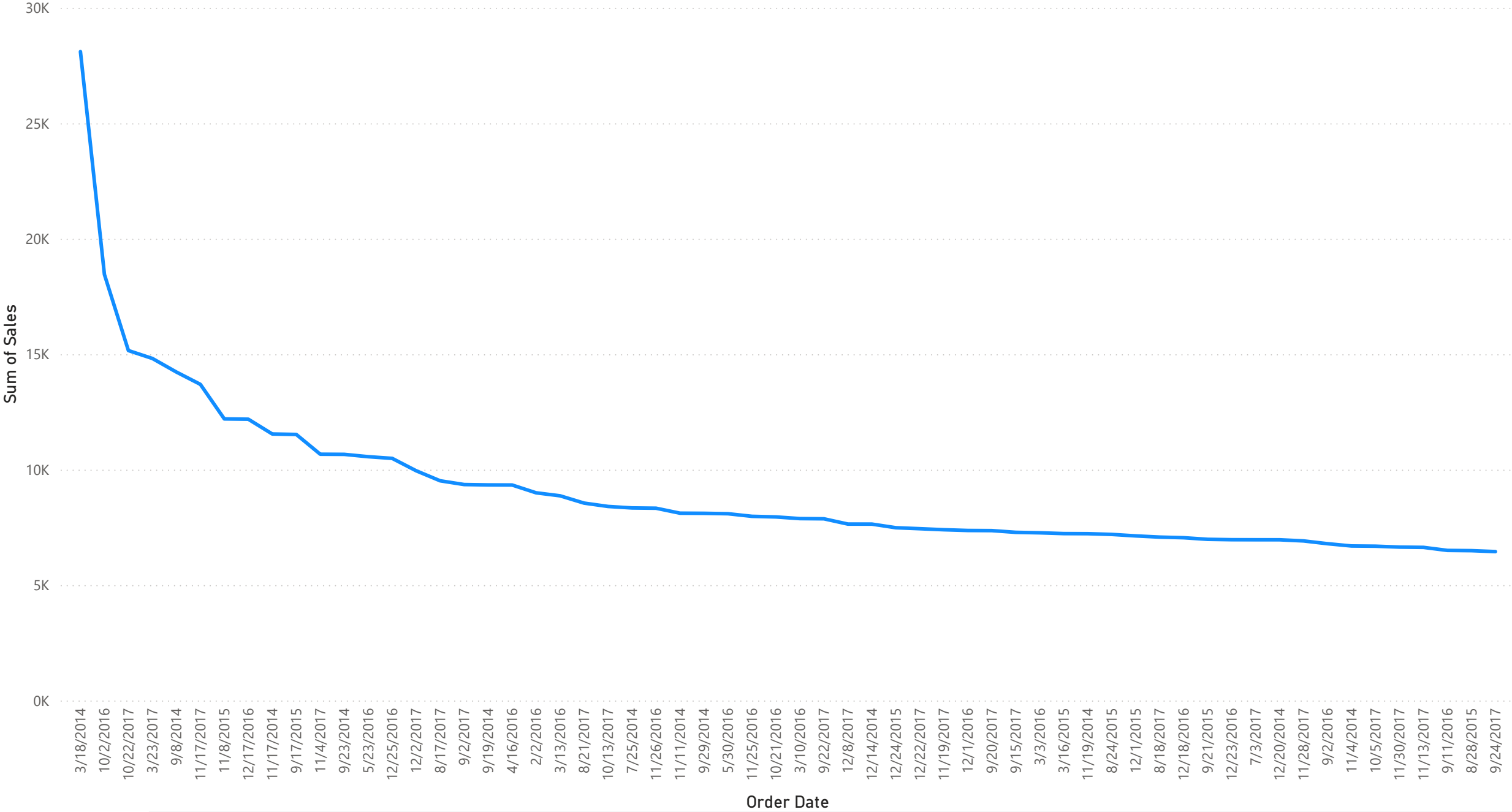


Sum of Sales by Order Date



Sum of Profit by Region

Region

West

East

South

Central

0K

20K

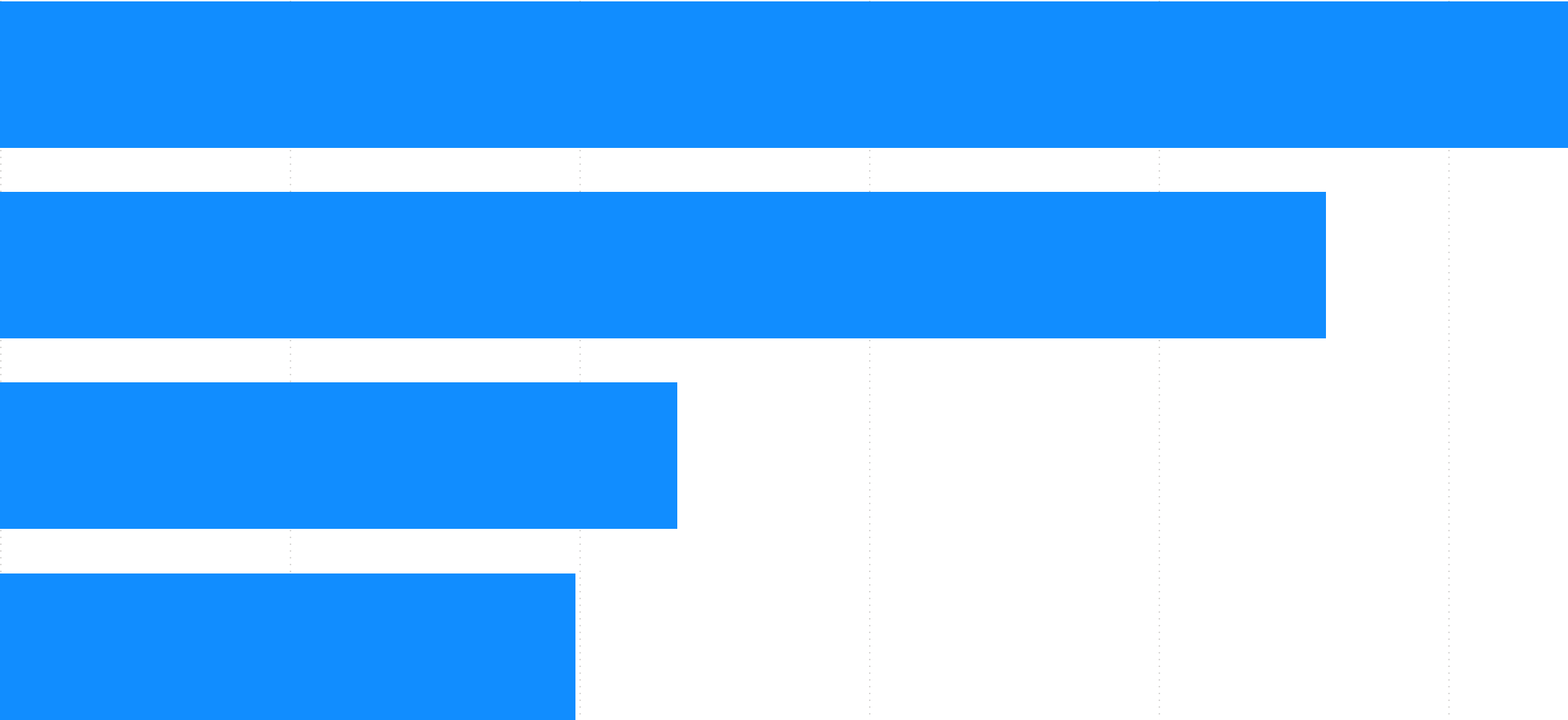
40K

60K

80K

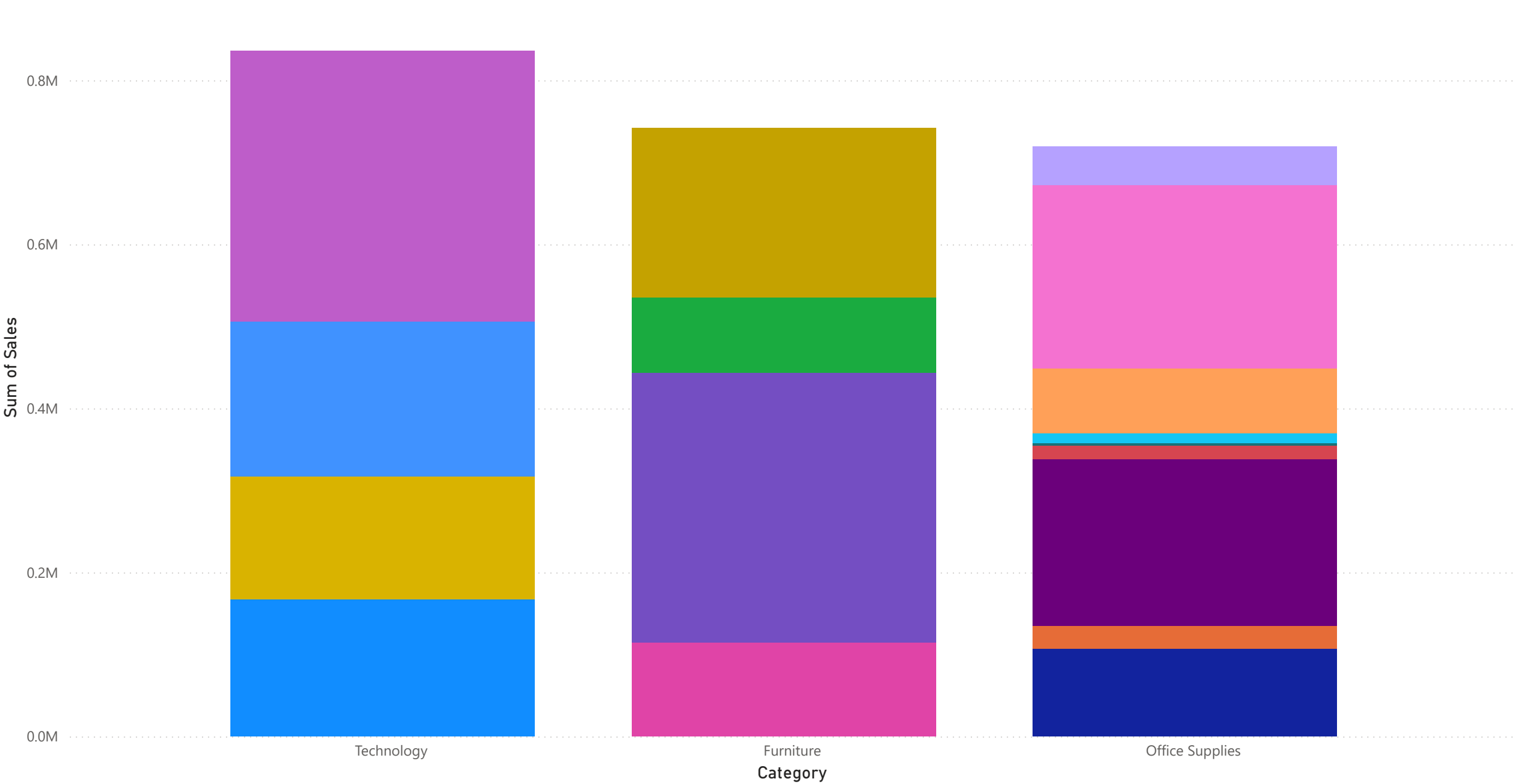
100K

Sum of Profit

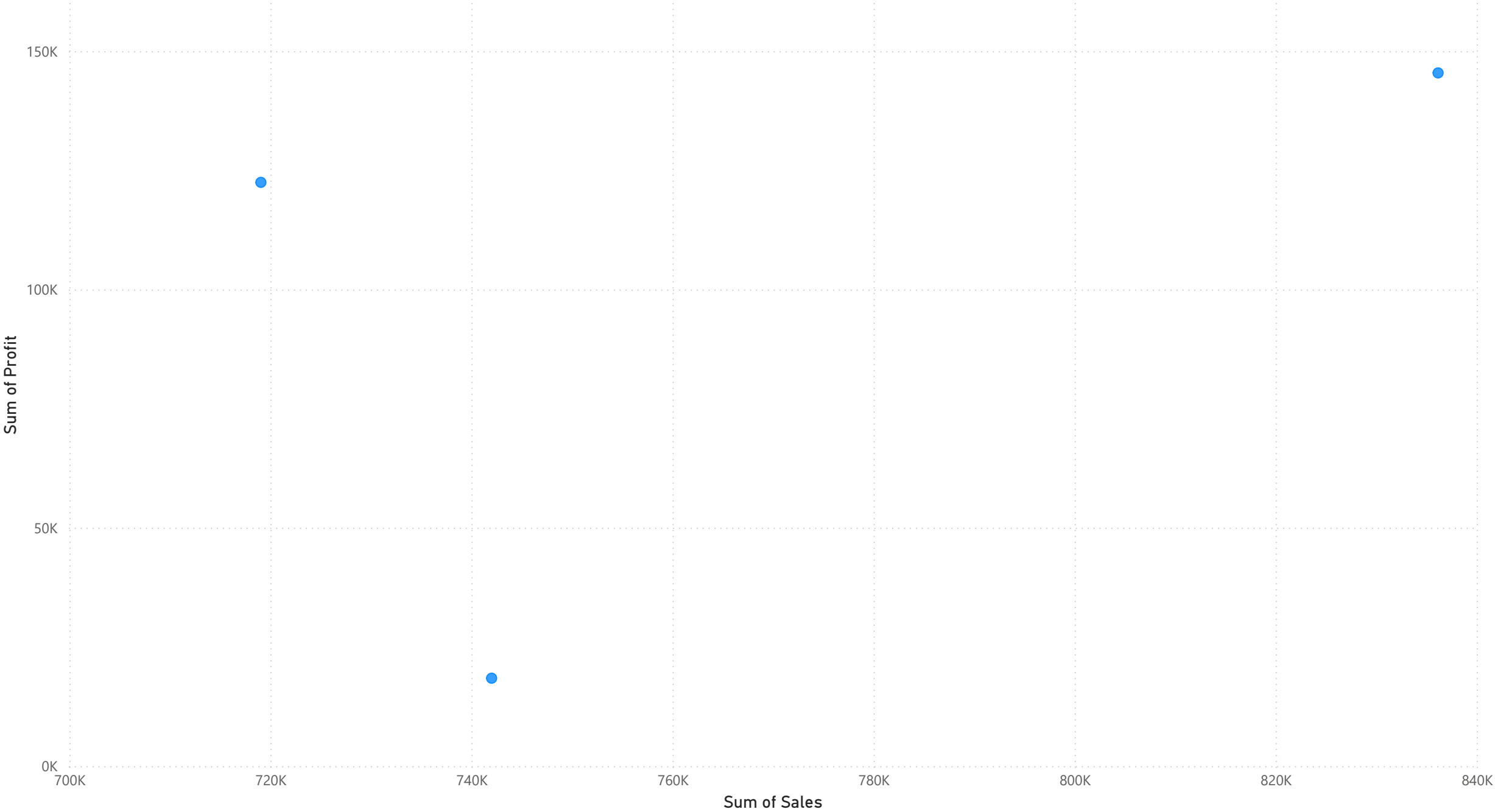


Sum of Sales by Category and Sub-Category

Sub-Category Accessories Appliances Art Binders Bookcases Chairs Copiers Envelopes Fasteners Furnishings Labels Machines Paper Phones Storage Supplies Tables



Sum of Sales and Sum of Profit by Category



Customer Name	Sum of Sales	Sum of Profit
Aaron Bergman	886.16	129.35
Aaron Hawkins	1,744.70	365.22
Aaron Smayling	3,050.69	-253.57
Adam Bellavance	7,755.62	2,054.59
Adam Hart	3,250.34	281.19
Adam Shillingsburg	3,255.31	64.54
Adrian Barton	14,473.57	5,444.81
Adrian Hane	1,735.51	-2.31
Adrian Shami	58.82	21.85
Aimee Bixby	966.71	313.66
Alan Barnes	1,113.84	220.81
Alan Dominguez	6,106.88	1,869.93
Alan Haines	1,587.45	-378.55
Alan Hwang	4,805.34	1,308.55
Alan Schoenberger	4,260.78	719.78
Alan Shonely	584.61	33.72
Alejandro Ballentine	914.53	264.57
Alejandro Grove	2,582.90	732.74
Alejandro Savely	3,214.24	354.63
Aleksandra Gannaway	367.55	59.29
Alex Avila	5,563.56	-362.88
Alex Grayson	660.97	-5.14
Alex Russell	1,055.69	-221.05
Alice McCarthy	814.01	194.99
Allen Arnold	1,056.39	277.38
Allen Goldenen	200.95	69.28
Allen Rosenblatt	2,236.13	-98.76
Alyssa Crouse	925.80	-62.13
Alyssa Tate	1,171.81	100.88
Amy Cox	5,527.85	1,366.01
Amy Hunt	2,495.39	-196.12
Andrew Allen	1,790.51	435.83
Andrew Gjertsen	2,356.86	295.67
Total	22,97,200.86	2,86,397.02