

# E Learning



This is a simple software that guide you to view subject material of your learning year.


In this application admin can log in to the system and

- Upload materials
- Add users
- Add subjects
- Refer feedback




Home page is linked to four web site such as

- yahoo.com
- encyclopedia
- [www.sliit.com](http://www.sliit.com)
- [www.coursweb.com](http://www.coursweb.com)



There are small icon in the home page you can select them to go to

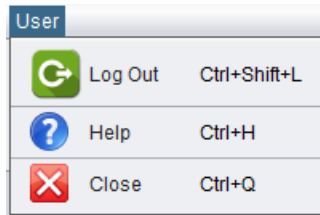
- Registration
- Login



If you want to log out from out application you have to press the button shown below



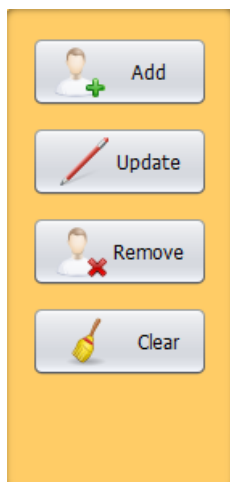
Else you can go to the menu bar and hit the log out button



If you want to close the application go to the menu bar and hit close button

In subject details and user details admin can

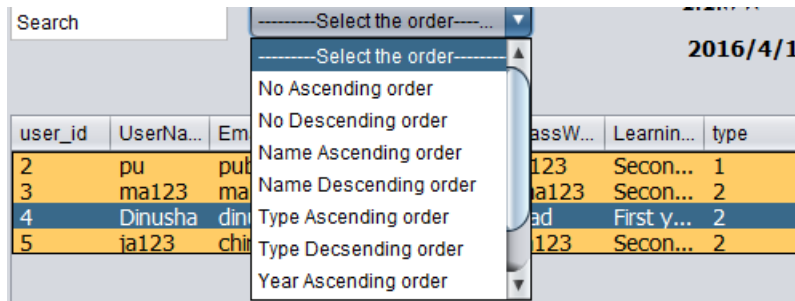
- Add
- Remove
- Update
- Clear



Before updating admin has to select one record from the table and he can update the relevant data.


Admin can view table data according sorted order of each column

- Ascending order
- Descending order



Admin can print the table as a pdf file

By clicking



And also there is a function to see the latest feedback given by the user

