



# Shield Insurance Analysis



General View



Sales Mode  
Analysis



Age Mode  
Analysis

Report Refresh Date

26-07-2025 12:25:42



## Filters

Clear  
Selection

City

All

MMM\_YY

All

Age Group

All

Sales\_M...

All

Policy\_Id

All

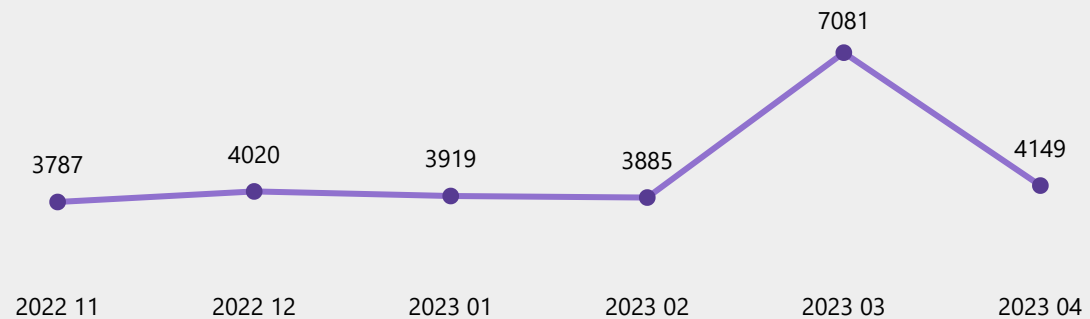
LM  
Last MonthTotal revenue  
989MRevenue LM : 0  
Revenue Chg% : 0.00Total Customers  
26841Customers LM : 0  
Customer Chg% : 0.00%Daily Revenue Growth  
5.47MDRG LM : 0.00  
DRG Chg% : 0.00%Daily Customer Growth  
148DCG LM : 0.00  
DCG Chg%: 0.00%

Customer Trend



Revenue Trend

Customer Trend by month



Revenue &amp; Customer Wise Split By City

city	Total Customers	Total Revenue
Delhi NCR	11007	402M
Mumbai	6432	240M
Hyderabad	4340	161M
Chennai	2966	106M
Indore	2096	81M
Total	26841	989M

Revenue &amp; Customer Wise Split By Age Group

Age Group	Total Customers	Total Revenue
31-40	10460	311M
41-50	6031	227M
65+	2235	204M
51-65	3077	166M
25-30	3194	57M
18-24	1844	25M
Total	26841	989M

Customer Segmentation

city	Age Group	Total Customers	Total Revenue
Chennai	18-24	205	3M
Delhi NCR	18-24	749	10M
Hyderabad	18-24	303	4M
Indore	18-24	132	2M
Mumbai	18-24	455	7M
Chennai	25-30	386	6M
Delhi NCR	25-30	1267	24M
Hyderabad	25-30	506	8M
Indore	25-30	264	5M
Mumbai	25-30	771	14M
Total		26841	989M

DRG : Daily Revenue Growth, DCG : Daily Customer Growth

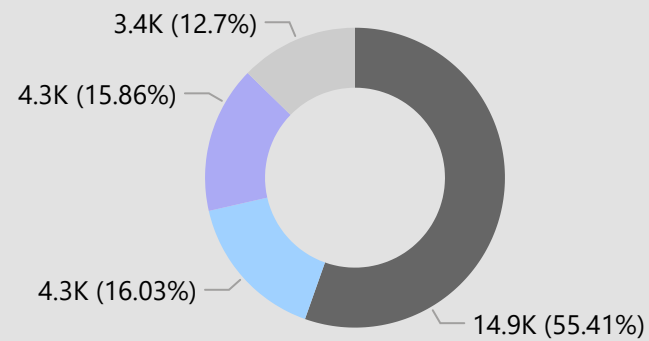


## Filters

Clear  
Selection

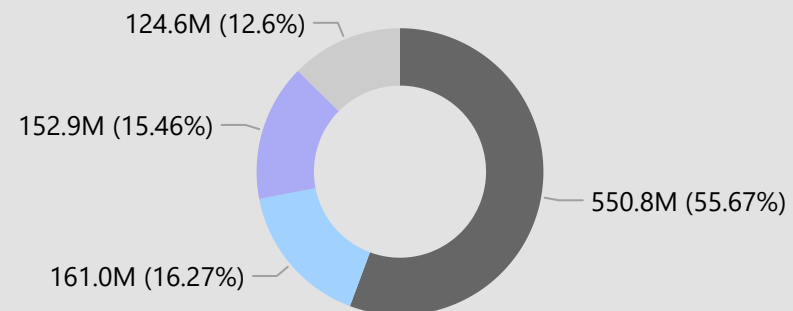
Total customers by sales mode

● Offline-Agent ● Online-App ● Offline-Direct ● Online-Website



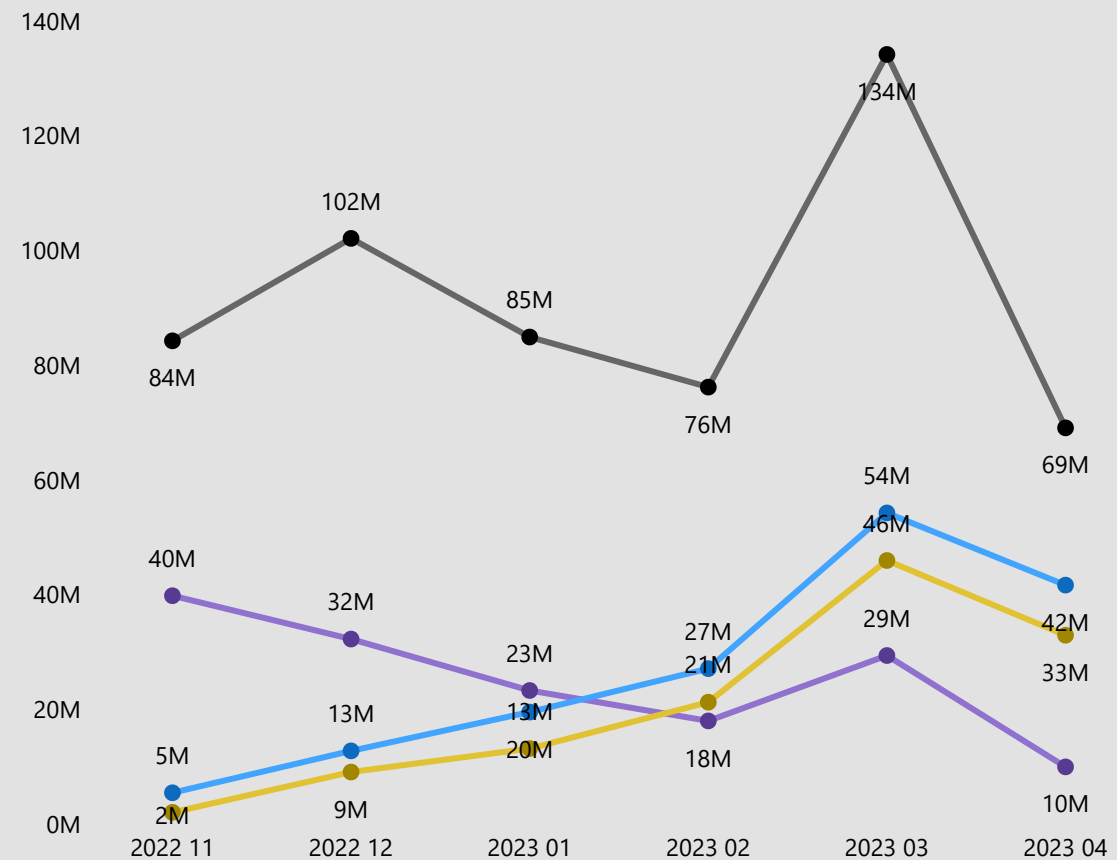
Total Revenue by sales mode

● Offline-Agent ● Online-App ● Offline-Direct ● Online-Website



Trend sales mode over month

● Offline-Agent ● Offline-Direct ● Online-App ● Online-Website



City

All

MMM\_YY

All

Age Group

All

Sales\_M...

All

Policy\_Id

All



## Filters

Clear  
Selection

City

All

MMM\_YY

All

Age Group

All

Sales\_M...

All

Policy\_Id

All

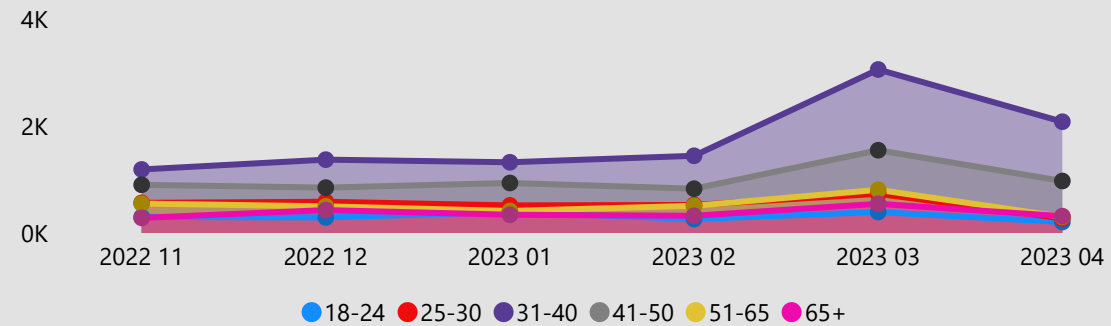
## Age Group Vs Policy Preference

policy_id	18-24	25-30	31-40	41-50	51-65	65+	Total
POL1048HEL	30	102	594	366	259	317	1668
POL2005HEL	32	81	499	373	365	618	1968
POL3309HEL	231	441	1836	858	318	145	3829
POL4321HEL	847	1152	1526	561	235	113	4434
POL4331HEL	379	630	1644	692	242	148	3735
POL5319HEL	93	269	1414	949	425	179	3329
POL6093HEL	74	185	966	724	369	225	2543
POL6303HEL	94	224	1202	897	421	179	3017
POL9221HEL	64	110	779	611	443	311	2318
Total	1844	3194	10460	6031	3077	2235	26841

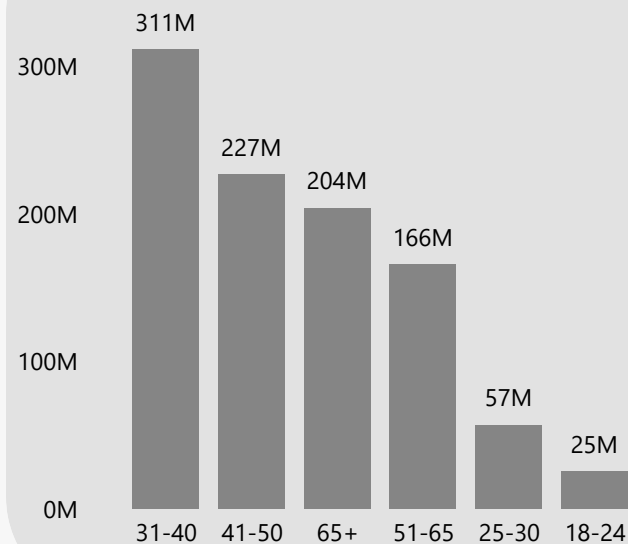
## Age Group Vs Sales Mode

sales_mode	18-24	25-30	31-40	41-50	51-65	65+	Total
Offline-Agent	1063	1790	5647	3405	1729	1239	14873
Offline-Direct	321	580	1583	927	485	360	4256
Online-App	265	466	1761	922	493	395	4302
Online-Website	195	358	1469	777	370	241	3410
Total	1844	3194	10460	6031	3077	2235	26841

## Monthly Customer trend by Age group



## Age Group Vs Expected Settlement



## Total Customers by Age Group

