











What are the top 10 products based on the percentage increase in their net sales from 2020 to 2021?

FILTERS

region	All
market	All
division	All

Top 10 Products

Products	NetSales 20	NetSales 21	21 vs 20
AQ Electron 4 3600 Desktop Proc	3.0M	19.4M	 641.3%
AQ GT 21	0.8M	4.4M	 561.1%
AQ Home Allin1	0.7M	5.2M	 769.0%
AQ LION x1	0.0M	0.8M	 1719.5%
AQ LION x2	0.1M	0.9M	 1768.9%
AQ LION x3	0.1M	1.2M	 1792.3%
AQ Mx NB	0.0M	1.4M	 5723.5%
AQ Pen Drive DRC	0.6M	3.8M	 587.7%
AQ Smash 2	0.4M	11.2M	 2589.5%
AQ Zion Saga	0.7M	3.6M	 528.5%
Grand Total	6.4M	52.0M	808.0%

Generate a "Division" report to present the net sales data for 2020 and 2021, along with the growth percentage.

**FILTER**

region All  
market All

**Division Level Report**

Division	NetSales 20	NetSales 21	21 vs 20
N & S	51.4M	94.7M	184.4%
P & A	105.2M	338.4M	321.5%
PC	40.1M	165.8M	413.7%
Grand Total	196.7M	598.9M	304.5%

Which products are ranked in the top 5 and bottom 5 in terms of quantity sold?

## FILTERS

market	All
region	All
division	All

Products	Qty
AQ Gamers	3.4M
AQ Gamers Ms	4.0M
AQ Master wired x1 Ms	4.2M
AQ Master wireless x1	3.4M
AQ Master wireless x1 Ms	4.1M
<b>Grand Total</b>	<b>19.0M</b>

## TOP 5 Products

## FILTERS

market	All
region	All
division	All

Products	Qty
AQ Gamer 1	0.1M
AQ GEN Z	0.1M
AQ Home Allin1	0.0M
AQ HOME Allin1 Gen 2	0.0M
AQ Smash 2	0.0M
<b>Grand Total</b>	<b>0.2M</b>

## Bottom 5 Products

What are the new products that Atliq began selling in 2021? (Hint: Find rows that contain a percentage value of 0% in the "21 vs 20" column)

## FILTER

market	All
region	All
customer	All

## NEW PRODUCTS 2021

Products	NetSales 20	NetSales 21
AQ Clx3	<div></div>	4.4M
AQ Electron 3 3600 Desktop Processor	<div></div>	14.2M
AQ Gen Y	<div></div>	19.5M
AQ GEN Z	<div></div>	11.7M
AQ HOME Allin1 Gen 2	<div></div>	3.5M
AQ Lumina Ms	<div></div>	4.2M
AQ Marquee P3	<div></div>	4.9M
AQ Marquee P4	<div></div>	1.7M
AQ Maxima Ms	<div></div>	13.7M
AQ MB Lito	<div></div>	2.8M
AQ MB Lito 2	<div></div>	2.3M
AQ Qwerty	<div></div>	22.0M
AQ Qwerty Ms	<div></div>	15.4M
AQ Trigger	<div></div>	20.7M
AQ Trigger Ms	<div></div>	17.9M
AQ Wi Power Dx3	<div></div>	17.2M
Grand Total		176.2M

What are the top 5 countries in terms of net sales in 2021?

## FILTERS

region All

customer name All

## TOP 5 COUNTRIES IN SALES

COUNTRY	NetSales 21
Canada	35.1M
India	161.3M
South Korea	49.0M
United Kingdom	34.2M
USA	87.8M
Grand Total	367.2M