

Select a year

All

Select a state

All

Select a month

January

March

May

July

September

November

February

April

June

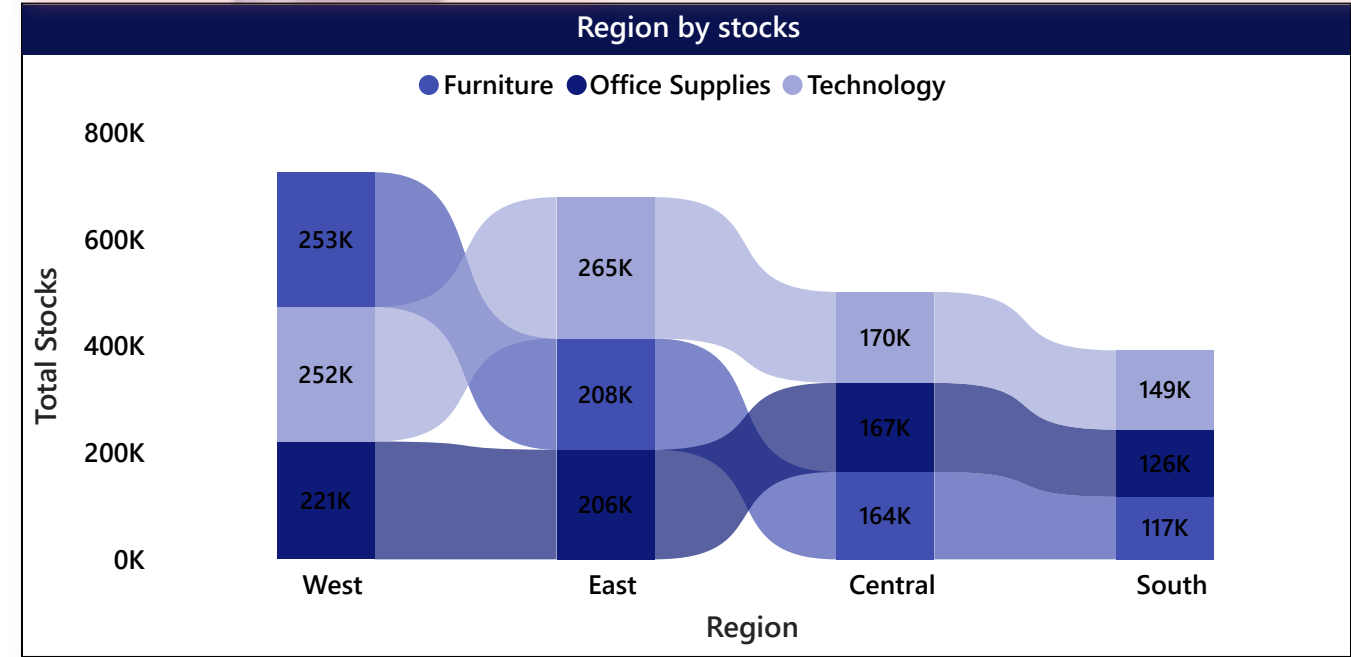
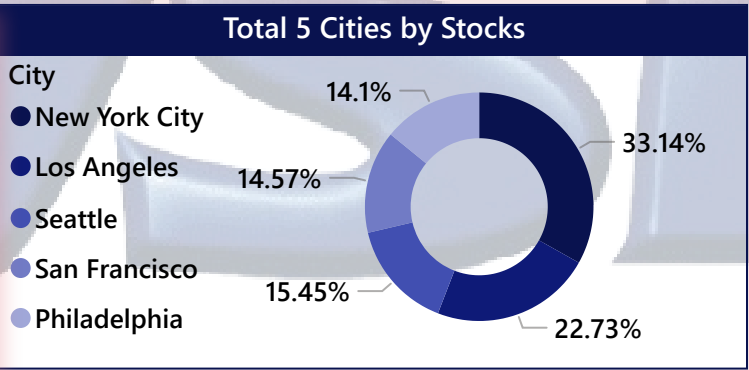
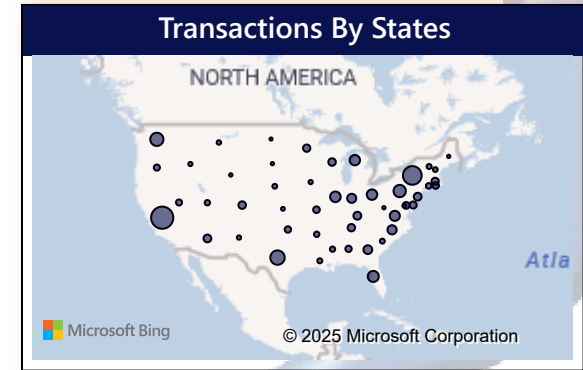
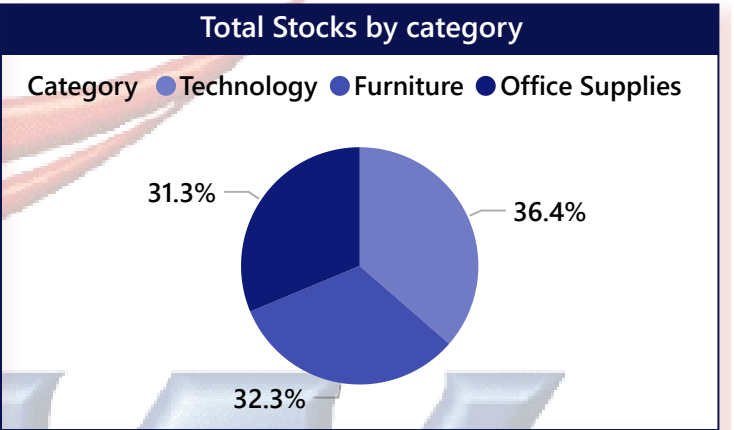
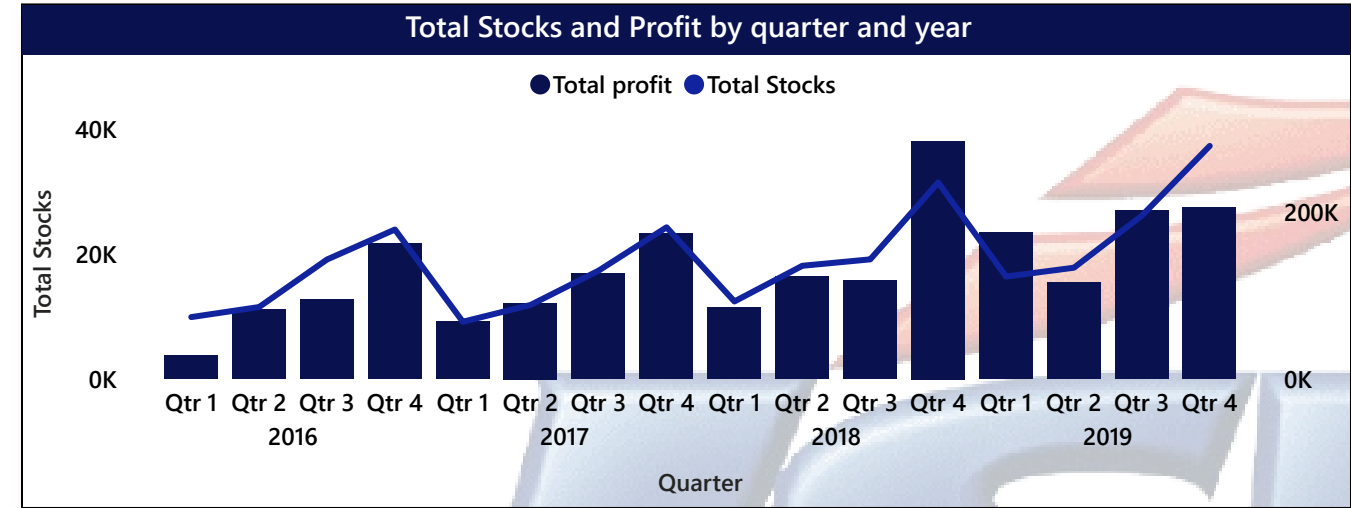
August

October

December

Stock Volume	Stock Open	Stock High	Stock Low	Stock Close
2.30M	531	631	234.25	623.21

Top 10 Stocks By State	Bottom 10 Stocks By State
08 Pennsylvania 116511.9139999999900000005	colorado -6527.8579000000002



Top 25 Stock holders		
Stock Holders	No.of Stocks	Purchased Rate
Tamara Chand	19,052.22	8,981.32
Raymond Buch	15,117.34	6,976.10
Sanjit Chand	14,142.33	5,757.41
Hunter Lopez	12,873.30	5,622.43
Adrian Barton	14,473.57	5,444.81
Tom Ashbrook	14,595.62	4,703.79
Christopher Martin...	8,954.02	3,899.89
Keith Dawkins	8,181.26	3,038.63
Andy Reiter	6,608.45	2,884.62
Daniel Raglin	8,350.87	2,869.08
Tom Boeckenhauer	9,133.99	2,798.37
Nathan Mautz	6,459.34	2,751.68
Sanjit Engle	12,209.44	2,650.68
Bill Shonely	10,501.65	2,616.06
Harry Marie	8,236.76	2,437.98
Todd Sumrall	11,891.75	2,371.71
Brian Moss	7,294.19	2,199.28
Christopher Conant	12,129.07	2,177.05
Jane Waco	7,721.71	2,173.71
Helen Wasserman	9,300.25	2,164.16
Greg Tran	11,820.12	2,163.43
Laura Armstrong	8,673.22	2,059.12
Adam Bellavance	7,755.62	2,054.59
Fred Hopkins	6,987.20	2,050.28
Pete Kriz	8,646.93	2,038.27
Total	2,61,110.23	84,884.44