

blinkit

India's Last Minute App

Outlet Location ...

All

Outlet Size

All

Outlet Type

All

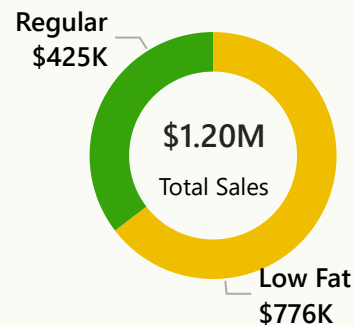
Total Sales
\$1.20M

Average Sales
\$140.99

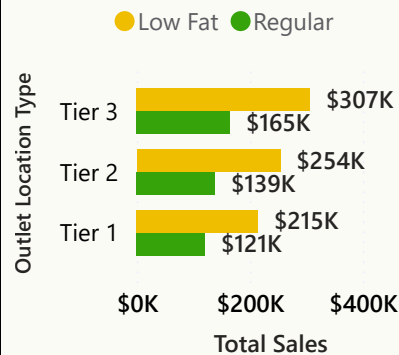
No of items
8523

Average Rating
3.92

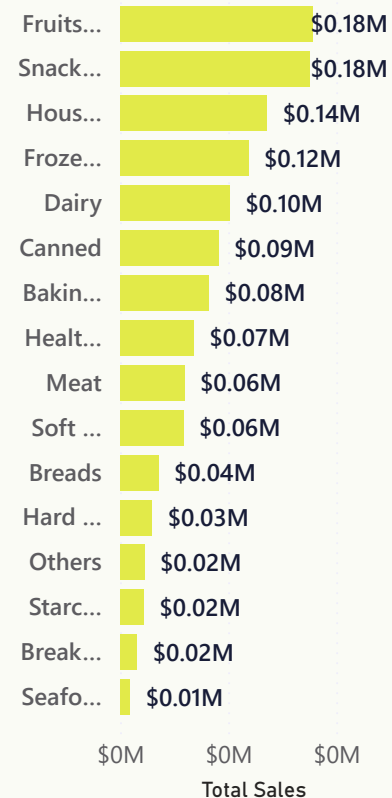
Total Sales by Item Fat Content



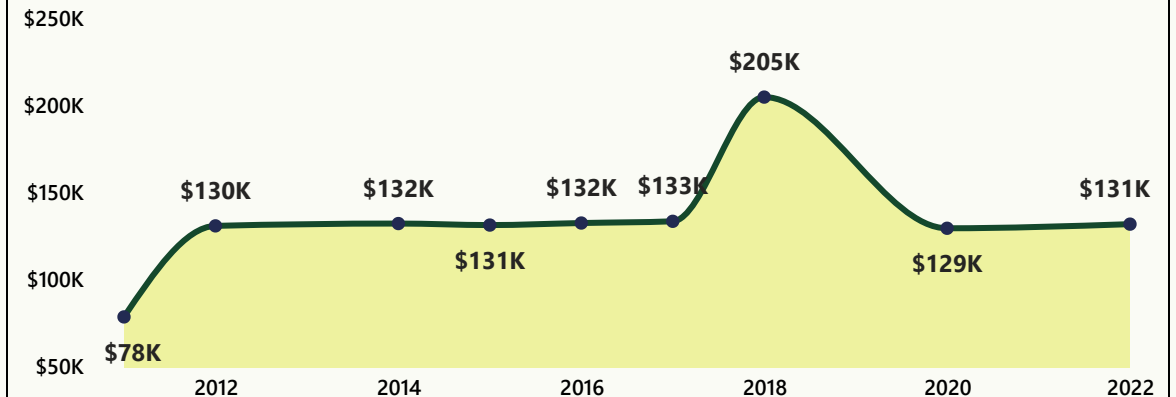
Fat Content by Outlet



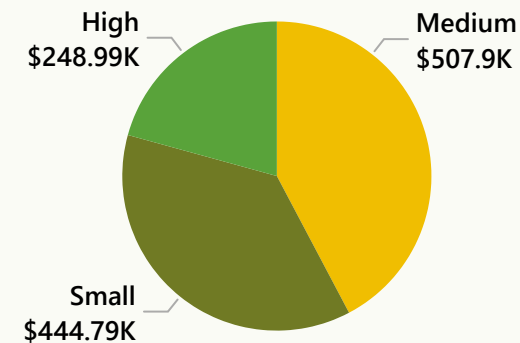
Total Sales by Item Type



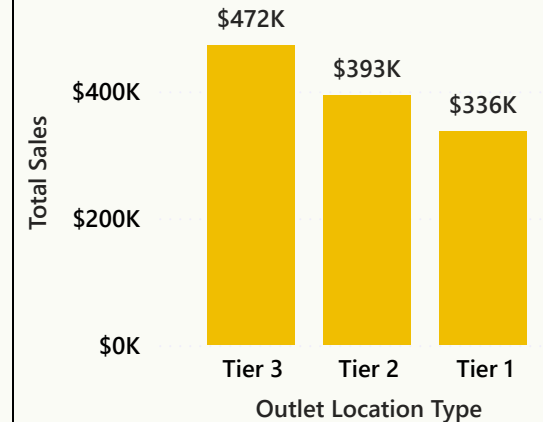
Outlet Establishment



Total Sales by Outlet Size



Total Sales by Outlet Location



Outlet Type	Total Sales	Average Sales	No of items	Average Rating	Sum of Item Visibility
Grocery Store	\$0.152M	\$140.29	1083	3.93	113.57
Supermarket Type1	\$0.788M	\$141.21	5577	3.92	338.65
Supermarket Type2	\$0.131M	\$141.68	928	3.93	56.62
Supermarket Type3	\$0.131M	\$139.80	935	3.91	54.80
Total	\$1.202M	\$140.99	8523	3.92	563.64