

# Cucumber Report

02-Apr-2024, 9:34:28 am

Start : Apr 02, 9:34:26.984 am

End : Apr 02, 9:34:27.043 am

Duration : 0.059 s

Features

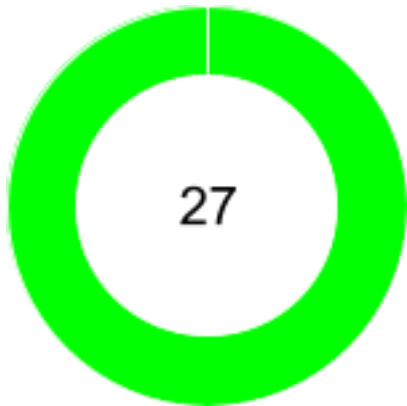
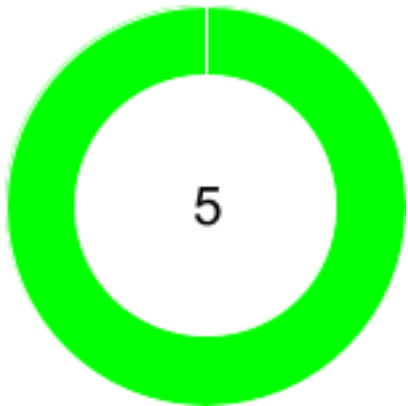
Scenarios

Steps

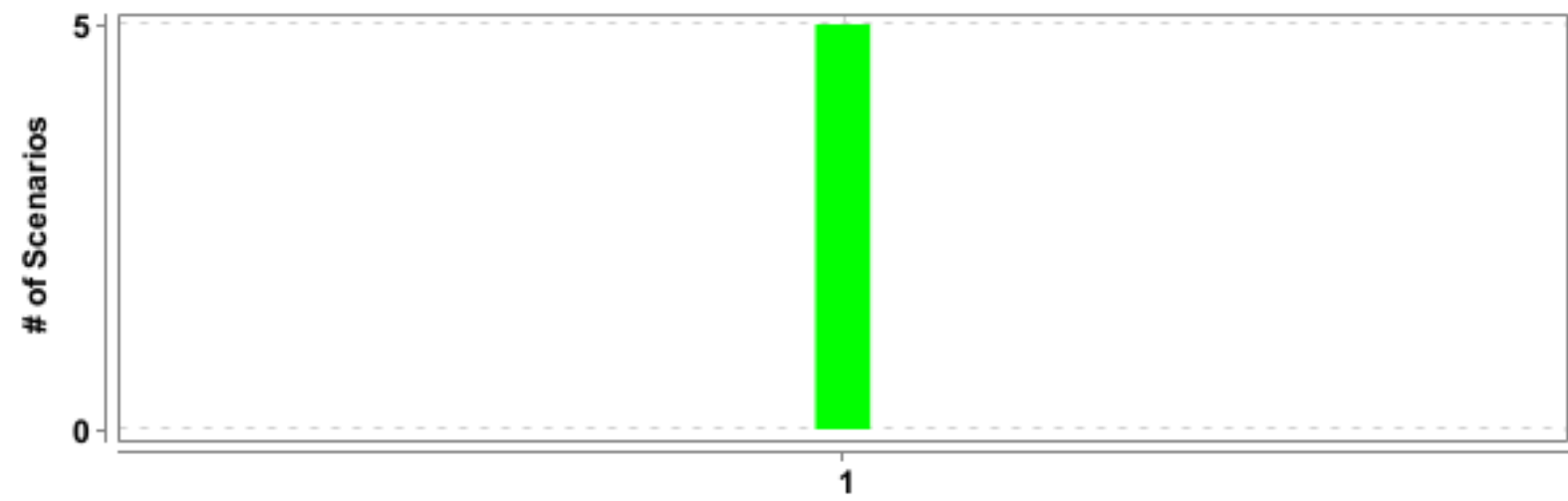
PASSED - 1  
FAILED - 0  
SKIPPED - 0

PASSED - 5  
FAILED - 0  
SKIPPED - 0

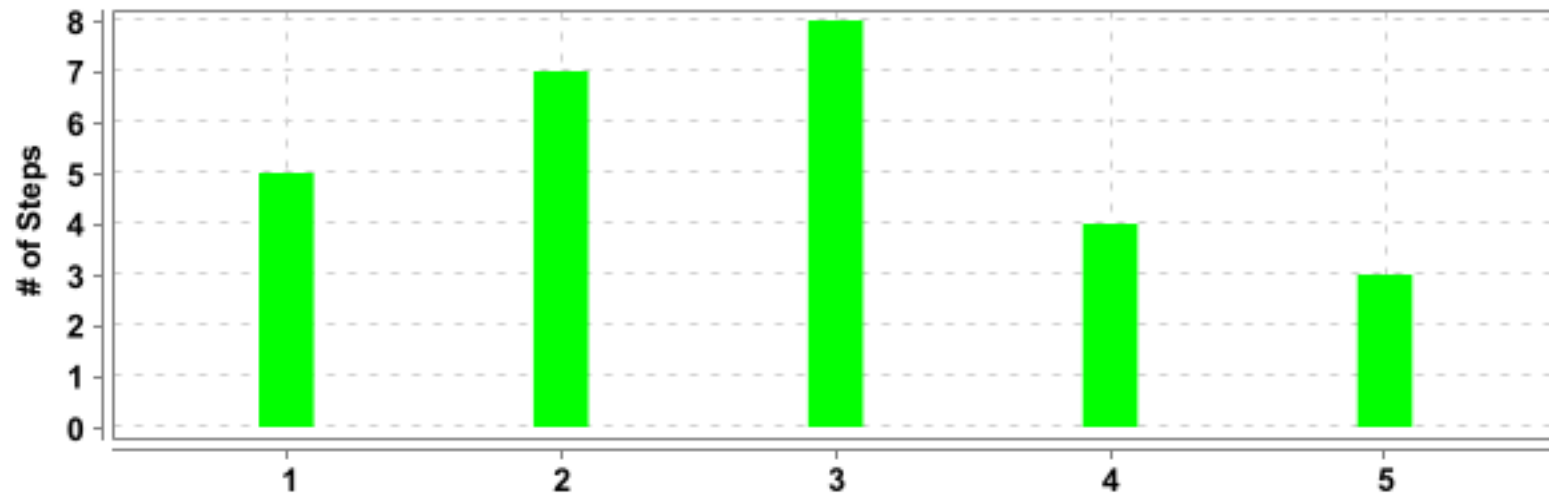
PASSED - 27  
FAILED - 0  
SKIPPED - 0



Feature		Scenario				Step			
Name	Duration	T	P	F	S	T	P	F	S
<u>Login to Redbus App</u>	0.059 s	5	5	0	0	27	27	0	0





#	Feature Name	T	P	F	S	Duration
1	Login to Redbus App	5	5	0	0	0.059 s

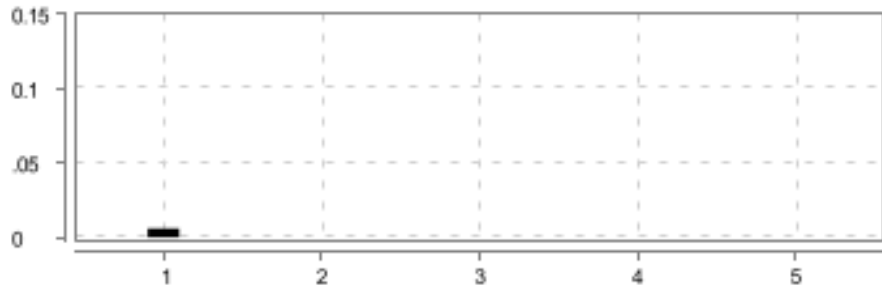



#	Feature Name	Scenario Name	T	P	F	S	Duration
1	<u>Login to Redbus App</u>	<u>Unsuccessful login with invalid phone number</u>	5	5	0	0	0.020 s
2		<u>Unsuccessful login with valid phone number but incorrect OTP</u>	7	7	0	0	0.003 s
3		<u>Successful login with valid phone number</u>	8	8	0	0	0.002 s
4		<u>View user Ticket</u>	4	4	0	0	0.001 s
5		<u>User get Email or SMS</u>	3	3	0	0	0.001 s

## Login to Redbus App

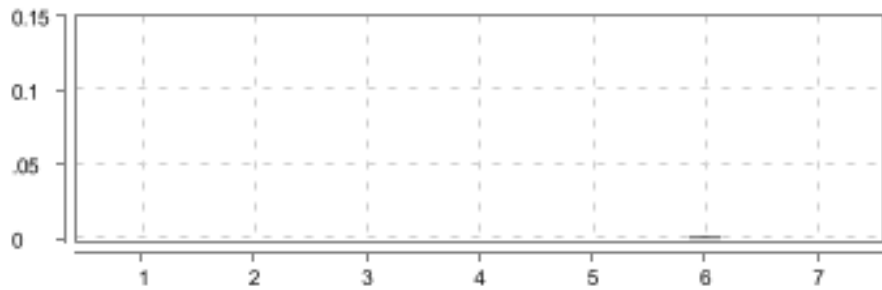

<b>PASSED</b>	<b>DURATION - 0.059 s</b>	Scenarios		Steps	
/ 9:34:26.984 am // 9:34:27.043 am /		Total - 5		Total - 27	
		Pass - 5		Pass - 27	
		Fail - 0		Fail - 0	
		Skip - 0		Skip - 0	

## Unsuccessful login with invalid phone number

<div>PASSED</div>	<div>DURATION - 0.020 s</div>		Steps	
<div>/ 9:34:26.987 am // 9:34:27.007 am /</div>			Total - 5	
<div>Login to Redbus App</div>			Pass - 5	
			Fail - 0	
			Skip - 0	

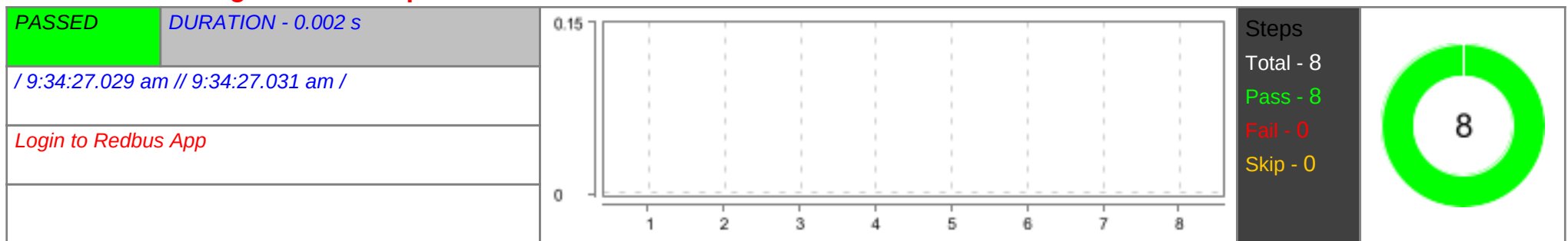
#	Step / Hook Details	Status	Duration
1	Given user on Home Page	PASSED	0.006 s
2	And user goes to account select login	PASSED	0.000 s
3	When login page is opened user enters invalid phone number	PASSED	0.000 s
4	And click generate OTP button	PASSED	0.000 s
5	Then user should see an error message	PASSED	0.000 s

## Unsuccessful login with valid phone number but incorrect OTP

<div>PASSED</div>	<div>DURATION - 0.003 s</div>		Steps	
<div>/ 9:34:27.019 am // 9:34:27.022 am /</div>			Total - 7	
<div>Login to Redbus App</div>			Pass - 7	
			Fail - 0	
			Skip - 0	

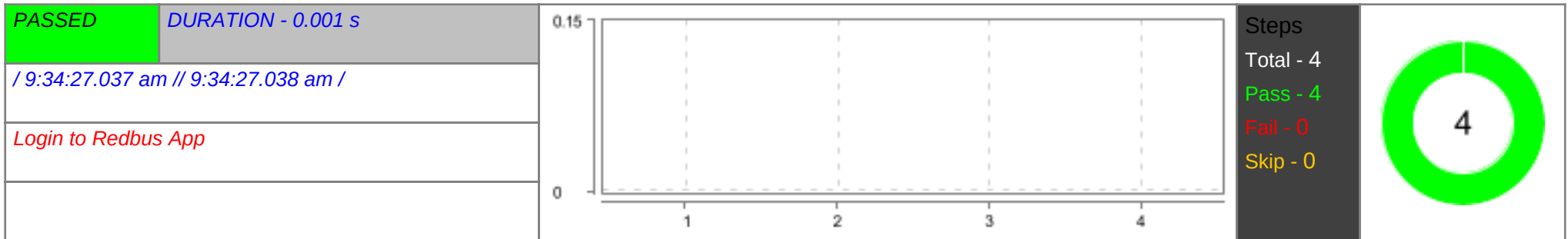
#	Step / Hook Details	Status	Duration
1	Given user on Home Page	PASSED	0.000 s
2	And user goes to account select login	PASSED	0.000 s
3	When login page is opened user enters a valid phone number	PASSED	0.000 s
4	And click Send OTP button	PASSED	0.000 s
5	And user enters incorrect OTP	PASSED	0.000 s
6	And click verify button	PASSED	0.001 s
7	Then user should see error message	PASSED	0.000 s

### Successful login with valid phone number



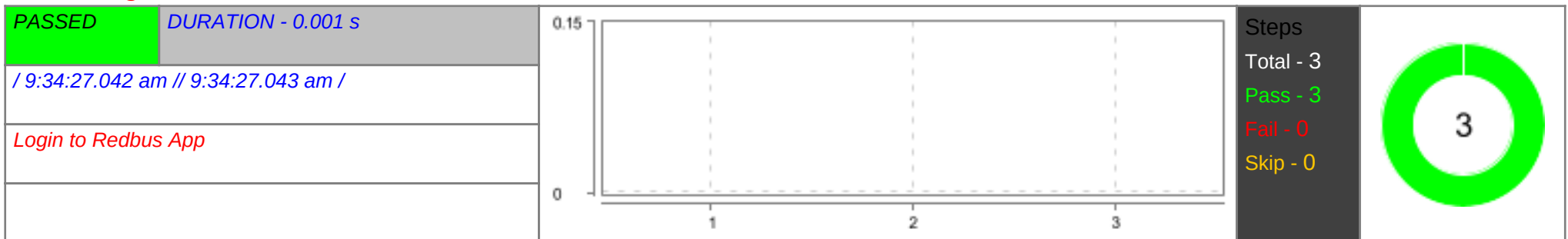
#	Step / Hook Details	Status	Duration
1	Given user on Home Page	PASSED	0.000 s
2	And user goes to account select login	PASSED	0.000 s
3	When login page is opened user enters a valid phone number	PASSED	0.000 s
4	And click Send OTP button	PASSED	0.000 s
5	Then user should receive OTP via SMS	PASSED	0.000 s
6	And user enters OTP	PASSED	0.000 s
7	And click verify OTP button	PASSED	0.000 s
8	Then user should successfully logged into app	PASSED	0.000 s

### View user Ticket



#	Step / Hook Details	Status	Duration
1	Given user on Home Page	PASSED	0.000 s
2	And user goes to account select show my ticket	PASSED	0.000 s
3	When user enters ticket number and mobile number	PASSED	0.000 s
4	Then trip details displays	PASSED	0.000 s

### User get Email or SMS



#	Step / Hook Details	Status	Duration
1	Given user on Home Page	PASSED	0.000 s
2	When user goes to account select Email or SMS	PASSED	0.000 s
3	Then user enters details to get Email or SMS	PASSED	0.000 s