
Workgroup: BiDirectional or Server-Initiated HTTP
Internet-Draft: WAMP
Published: 8 March 2023
Intended Status: Experimental
Expires: 9 September 2023
Author: T. Oberstein
typedefint GmbH

The Web Application Messaging Protocol

Status of This Memo

This Internet-Draft is submitted in full conformance with the provisions of BCP 78 and BCP 79.

Internet-Drafts are working documents of the Internet Engineering Task Force (IETF). Note that other groups may also distribute working documents as Internet-Drafts. The list of current Internet-Drafts is at <https://datatracker.ietf.org/drafts/current/>.

Internet-Drafts are draft documents valid for a maximum of six months and may be updated, replaced, or obsoleted by other documents at any time. It is inappropriate to use Internet-Drafts as reference material or to cite them other than as "work in progress."

This Internet-Draft will expire on 9 September 2023.

Copyright Notice

Copyright (c) 2023 IETF Trust and the persons identified as the document authors. All rights reserved.

This document is subject to BCP 78 and the IETF Trust's Legal Provisions Relating to IETF Documents (<https://trustee.ietf.org/license-info>) in effect on the date of publication of this document. Please review these documents carefully, as they describe your rights and restrictions with respect to this document. Code Components extracted from this document must include Revised BSD License text as described in Section 4.e of the Trust Legal Provisions and are provided without warranty as described in the Revised BSD License.

Table of Contents

- 1. WAMP Basic Profile
 - 1.1. Basic vs Advanced Profile
 - 1.2. Introduction
 - 1.3. Protocol Overview
 - 1.3.1. Realms, Sessions and Transports
 - 1.3.2. Peers and Roles
 - 1.3.3. Publish & Subscribe
 - 1.3.4. Remote Procedure Calls
 - 1.4. Design Aspects
 - 1.4.1. Application Code
 - 1.4.2. Language Agnostic
 - 1.4.3. Symmetric Messaging
 - 1.4.4. Peers with multiple Roles
 - 1.4.5. Relationship to WebSocket
- 2. Building Blocks
 - 2.1. Identifiers
 - 2.1.1. URIs
 - 2.1.2. IDs
 - 2.2. Serializers
 - 2.3. Transports
 - 2.3.1. WebSocket Transport
 - 2.3.2. Transport and Session Lifetime
 - 2.3.3. Protocol errors
- 3. Messages
 - 3.1. Extensibility
 - 3.2. No Polymorphism
 - 3.3. Structure

- 3.4. Message Definitions
 - 3.4.1. Session Lifecycle
 - 3.4.2. Publish & Subscribe
 - 3.4.3. Routed Remote Procedure Calls
- 3.5. Message Codes and Direction
- 3.6. Extension Messages
- 3.7. Empty Arguments and Keyword Arguments
- 4. Sessions
 - 4.1. Session Establishment
 - 4.1.1. HELLO
 - 4.1.2. WELCOME
 - 4.1.3. ABORT
 - 4.2. Session Closing
 - 4.2.1. GOODBYE
- 5. Publish and Subscribe
 - 5.1. Subscribing and Unsubscribing
 - 5.1.1. SUBSCRIBE
 - 5.1.2. SUBSCRIBED
 - 5.1.3. Subscribe ERROR
 - 5.1.4. UNSUBSCRIBE
 - 5.1.5. UNSUBSCRIBED
 - 5.1.6. Unsubscribe ERROR
 - 5.2. Publishing and Events
 - 5.2.1. PUBLISH
 - 5.2.2. PUBLISHED
 - 5.2.3. Publish ERROR
 - 5.2.4. EVENT
- 6. Remote Procedure Calls
 - 6.1. Registering and Unregistering
 - 6.1.1. REGISTER

- 6.1.2. REGISTERED
- 6.1.3. Register ERROR
- 6.1.4. UNREGISTER
- 6.1.5. UNREGISTERED
- 6.1.6. Unregister ERROR
- 6.2. Calling and Invocations
 - 6.2.1. CALL
 - 6.2.2. INVOCATION
 - 6.2.3. YIELD
 - 6.2.4. RESULT
 - 6.2.5. Invocation ERROR
 - 6.2.6. Call ERROR
- 7. Security Model
 - 7.1. Ordering Guarantees
 - 7.2. Transport Encryption and Integrity
 - 7.3. Router Authentication
 - 7.4. Client Authentication
 - 7.5. Routers are trusted
- 8. Basic Profile URIs
- 9. WAMP Advanced Profile
 - 9.1. Feature Announcement
 - 9.2. Additional Messages
 - 9.2.1. CHALLENGE
 - 9.2.2. AUTHENTICATE
 - 9.2.3. CANCEL
 - 9.2.4. INTERRUPT
- 10. Meta API
 - 10.1. Session Meta API
 - 10.1.1. Events
 - 10.1.2. Procedures

10.2. Registration Meta API

10.2.1. Events

10.2.2. Procedures

10.3. Subscriptions Meta API

10.3.1. Events

10.3.2. Procedures

11. Advanced RPC

11.1. Progressive Call Results

11.2. Progressive Calls

11.3. Call Timeouts

11.4. Call Canceling

11.5. Call Re-Routing

11.6. Caller Identification

11.7. Call Trust Levels

11.8. Pattern-based Registrations

11.8.1. Prefix Matching

11.8.2. Wildcard Matching

11.8.3. Design Aspects

11.9. Shared Registration

11.9.1. Load Balancing

11.9.2. Hot Stand-By

11.10. Sharded Registration

11.10.1. "All" Calls

11.10.2. "Partitioned" Calls

11.11. Registration Revocation

12. Advanced PubSub

12.1. Subscriber Black- and Whitelisting

12.2. Publisher Exclusion

12.3. Publisher Identification

12.4. Publication Trust Levels

12.5. Pattern-based Subscription

12.5.1. Prefix Matching

12.5.2. Wildcard Matching

12.5.3. Design Aspects

12.6. Sharded Subscription

12.7. Event History

12.8. Event Retention

12.9. Subscription Revocation

12.10. Session Testament

13. Authentication Methods

13.1. Ticket-based Authentication

13.2. Challenge Response Authentication

13.3. Salted Challenge Response Authentication

13.4. Cryptosign-based Authentication

13.4.1. Client Authentication

13.4.2. TLS Channel Binding

13.4.3. Router Authentication

13.4.4. Trustroots and Certificates

13.4.5. Remote Attestation

13.4.6. Example Message Exchanges

13.5. Dynamic Authentication API

13.6. Authorization

14. Advanced Security Features

14.1. Payload Passthru Mode

14.2. Payload End-to-End Encryption

15. Advanced Transports and Serializers

15.1. RawSocket Transport

15.2. Message Batching

15.3. HTTP Longpoll Transport

15.4. Binary support in JSON

[15.5. Multiplexed Transport](#)

[16. WAMP Interfaces](#)

[16.1. WAMP IDL](#)

[16.1.1. Application Payload Typing](#)

[16.1.2. WAMP IDL Attributes](#)

[16.1.3. WAMP Service Declaration](#)

[16.2. Interface Catalogs](#)

[16.2.1. Catalog Archive File](#)

[16.2.2. Catalog Metadata](#)

[16.2.3. Catalog Sharing and Publication](#)

[16.3. Interface Reflection](#)

[17. Router-to-Router Links](#)

[18. Advanced Profile URIs](#)

[18.1. Authentication](#)

[18.2. Authorization](#)

[18.3. Remote Procedure Calls](#)

[19. IANA Considerations](#)

[20. Conformance Requirements](#)

[20.1. Terminology and Other Conventions](#)

[21. Contributors](#)

[22. Normative References](#)

[23. Informative References](#)

[Index](#)

[Author's Address](#)

1. WAMP Basic Profile

This document defines the Web Application Messaging Protocol (WAMP). WAMP is a routed protocol that provides two messaging patterns: Publish & Subscribe and routed Remote Procedure Calls. It is intended to connect application components in distributed applications. WAMP uses WebSocket as its default transport, but can be transmitted via any other protocol that allows for ordered, reliable, bi-directional, and message-oriented communications.

1.1. Basic vs Advanced Profile

This document first describes a Basic Profile for WAMP in its entirety, before describing an Advanced Profile which extends the basic functionality of WAMP.

The separation into Basic and Advanced Profiles is intended to extend the reach of the protocol. It allows implementations to start out with a minimal, yet operable and useful set of features, and to expand that set from there. It also allows implementations that are tailored for resource-constrained environments, where larger feature sets would not be possible. Here implementers can weigh between resource constraints and functionality requirements, then implement an optimal feature set for the circumstances.

Advanced Profile features are announced during session establishment, so that different implementations can adjust their interactions to fit the commonly supported feature set.

1.2. Introduction

This section is non-normative.

The WebSocket protocol brings bi-directional real-time connections to the browser. It defines an API at the message level, requiring users who want to use WebSocket connections in their applications to define their own semantics on top of it.

The Web Application Messaging Protocol (WAMP) is intended to provide application developers with the semantics they need to handle messaging between components in distributed applications.

WAMP was initially defined as a WebSocket sub-protocol, which provided Publish & Subscribe (PubSub) functionality as well as Remote Procedure Calls (RPC) for procedures implemented in a WAMP router. Feedback from implementers and users of this was included in a second version of the protocol which this document defines. Among the changes was that WAMP can now run over any transport which is message-oriented, ordered, reliable, and bi-directional.

WAMP is a routed protocol, with all components connecting to a *WAMP Router*, where the WAMP Router performs message routing between the components.

WAMP provides two messaging patterns: *Publish & Subscribe* and *routed Remote Procedure Calls*.

Publish & Subscribe (PubSub) is an established messaging pattern where a component, the *Subscriber*, informs the router that it wants to receive information on a topic (i.e., it subscribes to a topic). Another component, a *Publisher*, can then publish to this topic, and the router distributes events to all Subscribers.

Routed Remote Procedure Calls (RPCs) rely on the same sort of decoupling that is used by the Publish & Subscribe pattern. A component, the *Callee*, announces to the router that it provides a certain procedure, identified by a procedure name. Other components, *Callers*, can then call the procedure, with the router invoking the procedure on the Callee, receiving the procedure's result, and then forwarding this result back to the Caller. Routed RPCs differ from traditional client-server RPCs in that the router serves as an intermediary between the Caller and the Callee.

The decoupling in routed RPCs arises from the fact that the Caller is no longer required to have knowledge of the Callee; it merely needs to know the identifier of the procedure it wants to call. There is also no longer a need for a direct connection between the caller and the callee, since all traffic is routed. This enables the calling of procedures in components which are not reachable externally (e.g. on a NATted connection) but which can establish an outgoing connection to the WAMP router.

Combining these two patterns into a single protocol allows it to be used for the entire messaging requirements of an application, thus reducing technology stack complexity, as well as networking overheads.

1.3. Protocol Overview

This section is non-normative.

1.3.1. Realms, Sessions and Transports

A Realm is a WAMP routing and administrative domain, optionally protected by authentication and authorization. WAMP messages are only routed within a Realm.

A Session is a transient conversation between two Peers attached to a Realm and running over a Transport.

A Transport connects two WAMP Peers and provides a channel over which WAMP messages for a WAMP Session can flow in both directions.

WAMP can run over any Transport which is message-based, bidirectional, reliable and ordered.

The default transport for WAMP is WebSocket [RFC6455], where WAMP is an [officially registered](#) subprotocol.

1.3.2. Peers and Roles

A WAMP Session connects two Peers, a Client and a Router. Each WAMP Peer MUST implement one role, and MAY implement more roles.

A Client MAY implement any combination of the Roles:

- Callee
- Caller
- Publisher
- Subscriber

and a Router MAY implement either or both of the Roles:

- Dealer
- Broker

This document describes WAMP as in client-to-router communication. Direct client-to-client communication is not supported by WAMP. Router-to-router communication MAY be defined by a specific router implementation.

A *Router* is a component which implements one or both of the Broker and Dealer roles. A *Client* is a component which implements any or all of the Subscriber, Publisher, Caller, or Callee roles.

WAMP *Connections* are established by Clients to a Router. Connections can use any *transport* that is message-based, ordered, reliable and bi-directional, with WebSocket as the default transport.

WAMP *Sessions* are established over a WAMP Connection. A WAMP Session is joined to a *Realm* on a Router. Routing occurs only between WAMP Sessions that have joined the same Realm.

The *WAMP Basic Profile* defines the parts of the protocol that are required to establish a WAMP connection, as well as for basic interactions between the four client and two router roles. WAMP implementations are required to implement the Basic Profile, at minimum.

The *WAMP Advanced Profile* defines additions to the Basic Profile which greatly extend the utility of WAMP in real-world applications. WAMP implementations may support any subset of the Advanced Profile features. They are required to announce those supported features during session establishment.

1.3.3. Publish & Subscribe

The Publish & Subscribe ("PubSub") messaging pattern involves peers of three different roles:

- Subscriber (Client)
- Publisher (Client)
- Broker (Router)

A Publisher publishes events to topics by providing the topic URI and any payload for the event. Subscribers of the topic will receive the event together with the event payload.

Subscribers subscribe to topics they are interested in with Brokers. Publishers initiate publication first at Brokers. Brokers route events incoming from Publishers to Subscribers that are subscribed to respective topics.

The Publisher and Subscriber will usually run application code, while the Broker works as a generic router for events decoupling Publishers from Subscribers.

1.3.4. Remote Procedure Calls

The (routed) Remote Procedure Call ("RPC") messaging pattern involves peers of three different roles:

- Callee (Client)
- Caller (Client)
- Dealer (Router)

A Caller issues calls to remote procedures by providing the procedure URI and any arguments for the call. The Callee will execute the procedure using the supplied arguments to the call and return the result of the call to the Caller.

Callees register procedures they provide with Dealers. Callers initiate procedure calls first to Dealers. Dealers route calls incoming from Callers to Callees implementing the procedure called, and route call results back from Callees to Callers.

The Caller and Callee will usually run application code, while the Dealer works as a generic router for remote procedure calls decoupling Callers and Callees.

1.4. Design Aspects

This section is non-normative.

WAMP was designed to be performant, safe and easy to implement. Its entire design was driven by a implement, get feedback, adjust cycle.

An initial version of the protocol was publicly released in March 2012. The intent was to gain insight through implementation and use, and integrate these into a second version of the protocol, where there would be no regard for compatibility between the two versions. Several interoperable, independent implementations were released, and feedback from the implementers and users was collected.

The second version of the protocol, which this RFC covers, integrates this feedback. Routed Remote Procedure Calls are one outcome of this, where the initial version of the protocol only allowed the calling of procedures provided by the router. Another, related outcome was the strict separation of routing and application logic.

While WAMP was originally developed to use WebSocket as a transport, with JSON for serialization, experience in the field revealed that other transports and serialization formats were better suited to some use cases. For instance, with the use of WAMP in the Internet of Things sphere, resource constraints play a much larger role than in the browser, so any reduction

of resource usage in WAMP implementations counts. This lead to the decoupling of WAMP from any particular transport or serialization, with the establishment of minimum requirements for both.

1.4.1. Application Code

WAMP is designed for application code to run within Clients, i.e. *Peers* having the roles Callee, Caller, Publisher, and Subscriber.

Routers, i.e. Peers of the roles Brokers and Dealers are responsible for **generic call and event routing** and do not run application code.

This allows the transparent exchange of Broker and Dealer implementations without affecting the application and to distribute and deploy application components flexibly.

Note that a **program** that implements, for instance, the Dealer role might at the same time implement, say, a built-in Callee. It is the Dealer and Broker that are generic, not the program.

1.4.2. Language Agnostic

WAMP is language agnostic, i.e. can be implemented in any programming language. At the level of arguments that may be part of a WAMP message, WAMP takes a 'superset of all' approach. WAMP implementations may support features of the implementing language for use in arguments, e.g. keyword arguments.

1.4.3. Symmetric Messaging

It is important to note that though the establishment of a Transport might have a inherent asymmetry (like a TCP client establishing a WebSocket connection to a server), and Clients establish WAMP sessions by attaching to Realms on Routers, WAMP itself is designed to be fully symmetric for application components.

After the transport and a session have been established, any application component may act as Caller, Callee, Publisher and Subscriber at the same time. And Routers provide the fabric on top of which WAMP runs a symmetric application messaging service.

1.4.4. Peers with multiple Roles

Note that Peers might implement more than one role: e.g. a Peer might act as Caller, Publisher and Subscriber at the same time. Another Peer might act as both a Broker and a Dealer.

1.4.5. Relationship to WebSocket

WAMP uses WebSocket as its default transport binding, and is a registered WebSocket subprotocol.

2. Building Blocks

WAMP is defined with respect to the following building blocks

1. Identifiers
2. Serializers
3. Transports

For each building block, WAMP only assumes a defined set of requirements, which allows to run WAMP variants with different concrete bindings.

2.1. Identifiers

2.1.1. URIs

WAMP needs to identify the following persistent resources:

1. Topics
2. Procedures
3. Errors

These are identified in WAMP using Uniform Resource Identifiers (URIs) [[RFC3986](#)] that MUST be Unicode strings.

When using JSON as WAMP serialization format, URIs (as other strings) are transmitted in UTF-8 [[RFC3629](#)] encoding.

Examples

- com.myapp.mytopic1
- com.myapp.myprocedure1
- com.myapp.myerror1

The URIs are understood to form a single, global, hierarchical namespace for WAMP. The namespace is unified for topics, procedures and errors, that is these different resource types do NOT have separate namespaces.

To avoid resource naming conflicts, the package naming convention from Java is used, where URIs SHOULD begin with (reversed) domain names owned by the organization defining the URI.

Relaxed/Loose URIs

URI components (the parts between two .s, the head part up to the first ., the tail part after the last .) MUST NOT contain a ., # or whitespace characters and MUST NOT be empty (zero-length strings).

The restriction not to allow . in component strings is due to the fact that . is used to separate components, and WAMP associates semantics with resource hierarchies, such as in pattern-based subscriptions that are part of the Advanced Profile. The restriction not to allow empty (zero-length) strings as components is due to the fact that this may be used to denote wildcard components with pattern-based subscriptions and registrations in the Advanced Profile. The character # is not allowed since this is reserved for internal use by Dealers and Brokers.

As an example, the following regular expression could be used in Python to check URIs according to the above rules, when **NO empty URI components are allowed**:

```
pattern = re.compile(r"^([^\s\.\#]+\.)*([^\s\.\#]+)$")
```

When **empty URI components are allowed** (which is the case for specific messages that are part of the Advanced Profile), this following regular expression can be used (shown used in Python):

```
pattern = re.compile(r"^([^\s\.\#]+\.)|\.\)*([^\s\.\#]+)?$")
```

Strict URIs

While the above rules **MUST** be followed, following a stricter URI rule is recommended: URI components **SHOULD** only contain lower-case letters, digits and `_`.

As an example, the following regular expression could be used in Python to check URIs according to the above rules, when **NO empty URI components are allowed**:

```
pattern = re.compile(r"^([0-9a-z_]+\.)*([0-9a-z_]+)$")
```

When **empty URI components are allowed**, which is the case for specific messages that are part of the Advanced Profile, the following regular expression can be used (shown in Python):

```
pattern = re.compile(r"^([0-9a-z_]+\.)|\.\)*([0-9a-z_]+)?$")
```

Following the suggested regular expression for **strict URIs** will make URI components valid identifiers in most languages (modulo URIs starting with a digit and language keywords) and the use of lower-case only will make those identifiers unique in languages that have case-insensitive identifiers. Following this suggestion can allow implementations to map topics, procedures and errors to the language environment in a completely transparent way.

Reserved URIs

Further, application URIs **MUST NOT** use `wamp` as a first URI component, since this is reserved for URIs predefined with the WAMP protocol itself.

Examples

- `wamp.error.not_authorized`
- `wamp.error.procedure_already_exists`

2.1.2. IDs

WAMP needs to identify the following ephemeral entities each in the scope noted:

1. Sessions (*global scope*)
2. Publications (*global scope*)
3. Subscriptions (*router scope*)
4. Registrations (*router scope*)

5. Requests (*session scope*)

These are identified in WAMP using IDs that are integers between (inclusive) 1 and 2^{53} (9007199254740992):

- IDs in the *global scope* MUST be drawn *randomly* from a *uniform distribution* over the complete range [1, 2^{53}]
- IDs in the *router scope* CAN be chosen freely by the specific router implementation
- IDs in the *session scope* MUST be incremented by 1 beginning with 1 (for each direction - *Client-to-Router* and *Router-to-Client*) {#session_scope_id}

The reason to choose the specific lower bound as 1 rather than 0 is that 0 is the null-like (falsy) value for many programming languages. The reason to choose the specific upper bound is that 2^{53} is the largest integer such that this integer and *all* (positive) smaller integers can be represented exactly in IEEE-754 doubles. Some languages (e.g. JavaScript) use doubles as their sole number type. Most languages do have signed and unsigned 64-bit integer types that both can hold any value from the specified range.

The following is a complete list of usage of IDs in the three categories for all WAMP messages. For a full definition of these see [messages section](#).

Global Scope IDs

- WELCOME.Session
- PUBLISHED.Publication
- EVENT.Publication

Router Scope IDs

- EVENT.Subscription
- SUBSCRIBED.Subscription
- REGISTERED.Registration
- UNSUBSCRIBE.Subscription
- UNREGISTER.Registration
- INVOCATION.Registration

Session Scope IDs {#session_scope_ids}

- SUBSCRIBE.Request
- SUBSCRIBED.Request (mirrored SUBSCRIBE.Request)
- UNSUBSCRIBE.Request
- UNSUBSCRIBED.Request (mirrored UNSUBSCRIBE.Request)
- PUBLISH.Request
- PUBLISHED.Request (mirrored PUBLISH.Request)
- REGISTER.Request
- REGISTERED.Request (mirrored REGISTER.Request)
- UNREGISTER.Request
- UNREGISTERED.Request (mirrored UNREGISTER.Request)

- CALL.Request
- RESULT.Request (mirrored CALL.Request)
- CANCEL.Request (mirrored CALL.Request)
- INVOCATION.Request
- YIELD.Request (mirrored INVOCATION.Request)
- INTERRUPT.Request (mirrored INVOCATION.Request)
- ERROR.Request (mirrored original request ID)

2.2. Serializers

WAMP is a message based protocol that requires serialization of messages to octet sequences to be sent out on the wire.

A message serialization format is assumed that (at least) provides the following types:

- integer (non-negative)
- string (UTF-8 encoded Unicode)
- bool
- list
- dict (with string keys)

WAMP *itself* only uses the above types, e.g. it does not use the JSON data types number (non-integer) and null. The *application payloads* transmitted by WAMP (e.g. in call arguments or event payloads) may use other types a concrete serialization format supports.

There is no required serialization or set of serializations for WAMP implementations (but each implementation **MUST**, of course, implement at least one serialization format). Routers **SHOULD** implement more than one serialization format, enabling components using different kinds of serializations to connect to each other.

The WAMP Basic Profile defines the following bindings for message serialization:

1. JSON
2. MessagePack
3. CBOR

Other bindings for serialization may be defined in the WAMP Advanced Profile.

With JSON serialization, each WAMP message is serialized according to the JSON specification as described in [\[RFC7159\]](#).

Further, binary data follows a convention for conversion to JSON strings. For details see the Appendix.

With [MessagePack](#) serialization, each WAMP message is serialized according to the [MessagePack specification](#).

Version 5 or later of MessagePack MUST BE used, since this version is able to differentiate between strings and binary values.

With CBOR serialization, each WAMP message is serialized according to the CBOR specification as described in [\[RFC8949\]](#).

2.3. Transports

WAMP assumes a transport with the following characteristics:

1. message-based
2. reliable
3. ordered
4. bidirectional (full-duplex)

There is no required transport or set of transports for WAMP implementations (but each implementation MUST, of course, implement at least one transport). Routers SHOULD implement more than one transport, enabling components using different kinds of transports to connect in an application.

2.3.1. WebSocket Transport

The default transport binding for WAMP is WebSocket ([\[RFC6455\]](#)).

In the Basic Profile, WAMP messages are transmitted as WebSocket messages: each WAMP message is transmitted as a separate WebSocket message (not WebSocket frame). The Advanced Profile may define other modes, e.g. a **batched mode** where multiple WAMP messages are transmitted via single WebSocket message.

The WAMP protocol MUST BE negotiated during the WebSocket opening handshake between Peers using the WebSocket subprotocol negotiation mechanism ([\[RFC6455\]](#) section 4).

WAMP uses the following WebSocket subprotocol identifiers (for unbatched modes):

- wamp.2.json
- wamp.2.msgpack
- wamp.2.cbor

With wamp.2.json, *all* WebSocket messages MUST BE of type **text** (UTF8 encoded payload) and use the JSON message serialization.

With wamp.2.msgpack, *all* WebSocket messages MUST BE of type **binary** and use the MessagePack message serialization.

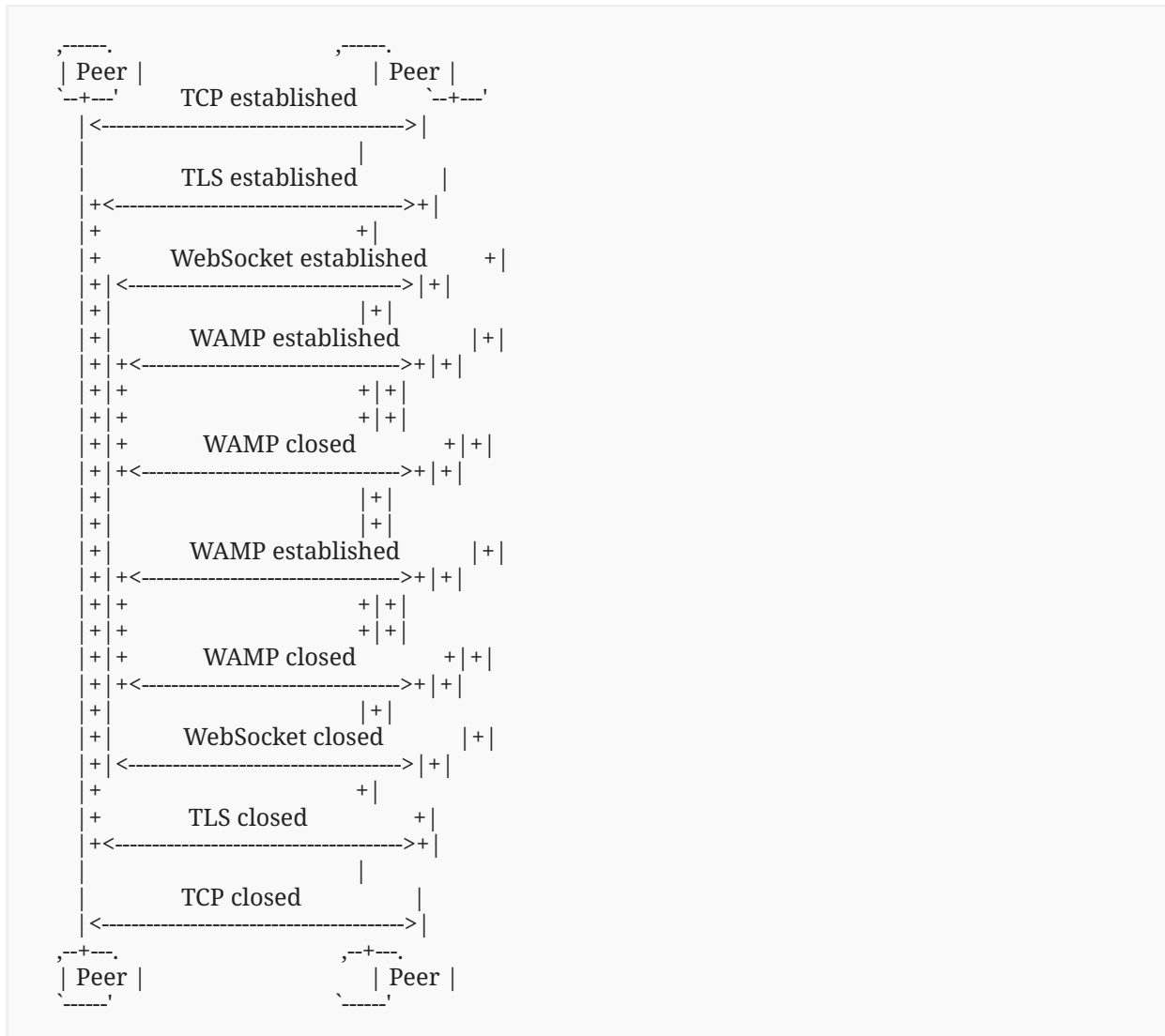
With wamp.2.cbor, *all* WebSocket messages MUST BE of type **binary** and use the CBOR message serialization.

To avoid incompatibilities merely due to naming conflicts with WebSocket subprotocol identifiers, implementers **SHOULD** register identifiers for additional serialization formats with the official WebSocket subprotocol registry.

2.3.2. Transport and Session Lifetime

WAMP implementations **MAY** choose to tie the lifetime of the underlying transport connection for a WAMP connection to that of a WAMP session, i.e. establish a new transport-layer connection as part of each new session establishment. They **MAY** equally choose to allow re-use of a transport connection, allowing subsequent WAMP sessions to be established using the same transport connection.

The diagram below illustrates the full transport connection and session lifecycle for an implementation which uses WebSocket over TCP as the transport and allows the re-use of a transport connection.



2.3.3. Protocol errors

WAMP implementations **MUST** abort sessions (disposing all of their resources such as subscriptions and registrations) on protocol errors caused by offending peers.

Following scenarios have to be considered protocol errors:

- Receiving WELCOME message, after session was established.
- Receiving HELLO message, after session was established.
- Receiving CHALLENGE message, after session was established.
- Receiving GOODBYE message, before session was established.
- Receiving ERROR message, before session was established.
- Receiving ERROR message with invalid REQUEST.Type.
- Receiving SUBSCRIBED message, before session was established.

- Receiving UNSUBSCRIBED message, before session was established.
- Receiving PUBLISHED message, before session was established.
- Receiving RESULT message, before session was established.
- Receiving REGISTERED message, before session was established.
- Receiving UNREGISTERED message, before session was established.
- Receiving INVOCATION message, before session was established.
- Receiving message with non-[sequential session scope](#) request ID, such as SUBSCRIBE, UNSUBSCRIBE, PUBLISH, REGISTER, UNREGISTER, CALL and YIELD.
- Receiving protocol incompatible message, such as empty array, invalid WAMP message type id, etc.
- Catching error during message encoding/decoding.
- Any other exceptional scenario explicitly defined in any relevant section of this specification below (such as receiving a second HELLO within the lifetime of a session).

In all such cases WAMP implementations:

1. MUST send an ABORT message to the offending peer, having reason `wamp.error.protocol_violation` and optional attributes in ABORT.Details such as a human readable error message.
2. MUST abort the WAMP session by disposing any allocated subscriptions/registrations for that particular client and without waiting for or processing any messages subsequently received from the peer,
3. SHOULD also drop the WAMP connection at transport level (recommended to prevent denial of service attacks)

3. Messages

All WAMP messages are a list with a first element `MessageType` followed by one or more message type specific elements:

```
[MessageType | integer, ... one or more message type specific
  elements ...]
```

The notation `Element | type` denotes a message element named `Element` of type `type`, where `type` is one of

- `uri`: a string URI as defined in [URIs](#)
- `id`: an integer ID as defined in [IDs](#)
- `integer`: a non-negative integer
- `string`: a Unicode string, including the empty string
- `bool`: a boolean value (true or false) - integers MUST NOT be used instead of boolean value
- `dict`: a dictionary (map) where keys MUST be strings, keys MUST be unique and serialization order is undefined (left to the serializer being used)

- list: a list (array) where items can be again any of this enumeration

Example

A SUBSCRIBE message has the following format

```
[SUBSCRIBE, Request | id, Options | dict, Topic | uri]
```

Here is an example message conforming to the above format

```
[32, 713845233, {}, "com.myapp.mytopic1"]
```

3.1. Extensibility

Some WAMP messages contain Options | dict or Details | dict elements. This allows for future extensibility and implementations that only provide subsets of functionality by ignoring unimplemented attributes. Keys in Options and Details MUST be of type string and MUST match the regular expression `[a-z][a-z0-9_]{2,}` for WAMP predefined keys. Implementations MAY use implementation-specific keys that MUST match the regular expression `_[a-z0-9_]{3,}`. Attributes unknown to an implementation MUST be ignored.

3.2. No Polymorphism

For a given MessageType and number of message elements the expected types are uniquely defined. Hence there are no polymorphic messages in WAMP. This leads to a message parsing and validation control flow that is efficient, simple to implement and simple to code for rigorous message format checking.

3.3. Structure

The application payload (that is call arguments, call results, event payload etc) is always at the end of the message element list. The rationale is: Brokers and Dealers have no need to inspect (parse) the application payload. Their business is call/event routing. Having the application payload at the end of the list allows Brokers and Dealers to skip parsing it altogether. This can improve efficiency and performance.

3.4. Message Definitions

WAMP defines the following messages that are explained in detail in the following sections.

The messages concerning the WAMP session itself are mandatory for all Peers, i.e. a Client MUST implement HELLO, ABORT and GOODBYE, while a Router MUST implement WELCOME, ABORT and GOODBYE.

All other messages are mandatory per role, i.e. in an implementation that only provides a Client with the role of Publisher MUST additionally implement sending PUBLISH and receiving PUBLISHED and ERROR messages.

3.4.1. Session Lifecycle

3.4.1.1. HELLO

Sent by a Client to initiate opening of a WAMP session to a Router attaching to a Realm.

```
[HELLO, Realm | uri, Details | dict]
```

3.4.1.2. WELCOME

Sent by a Router to accept a Client. The WAMP session is now open.

```
[WELCOME, Session | id, Details | dict]
```

3.4.1.3. ABORT

Sent by a Peer*to abort the opening of a WAMP session. No response is expected.

```
[ABORT, Details | dict, Reason | uri]
```

3.4.1.4. GOODBYE

Sent by a Peer to close a previously opened WAMP session. Must be echo'ed by the receiving Peer.

```
[GOODBYE, Details | dict, Reason | uri]
```

3.4.1.5. ERROR

Error reply sent by a Peer as an error response to different kinds of requests.

```
[ERROR, REQUEST.Type | int, REQUEST.Request | id, Details | dict, Error | uri]
```

```
[ERROR, REQUEST.Type | int, REQUEST.Request | id, Details | dict, Error | uri,  
Arguments | list]
```

```
[ERROR, REQUEST.Type | int, REQUEST.Request | id, Details | dict, Error | uri,  
Arguments | list, ArgumentsKw | dict]
```

3.4.2. Publish & Subscribe

3.4.2.1. PUBLISH

Sent by a Publisher to a Broker to publish an event.

```
[PUBLISH, Request | id, Options | dict, Topic | uri]
[PUBLISH, Request | id, Options | dict, Topic | uri, Arguments | list]
[PUBLISH, Request | id, Options | dict, Topic | uri, Arguments | list,
 ArgumentsKw | dict]
```

3.4.2.2. PUBLISHED

Acknowledge sent by a Broker to a Publisher for acknowledged publications.

```
[PUBLISHED, PUBLISH.Request | id, Publication | id]
```

3.4.2.3. SUBSCRIBE

Subscribe request sent by a Subscriber to a Broker to subscribe to a topic.

```
[SUBSCRIBE, Request | id, Options | dict, Topic | uri]
```

3.4.2.4. SUBSCRIBED

Acknowledge sent by a Broker to a Subscriber to acknowledge a subscription.

```
[SUBSCRIBED, SUBSCRIBE.Request | id, Subscription | id]
```

3.4.2.5. UNSUBSCRIBE

Unsubscribe request sent by a Subscriber to a Broker to unsubscribe a subscription.

```
[UNSUBSCRIBE, Request | id, SUBSCRIBED.Subscription | id]
```

3.4.2.6. UNSUBSCRIBED

Acknowledge sent by a Broker to a Subscriber to acknowledge unsubscription.

```
[UNSUBSCRIBED, UNSUBSCRIBE.Request | id]
```

3.4.2.7. EVENT

Event dispatched by Broker to Subscribers for subscriptions the event was matching.

```
[EVENT, SUBSCRIBED.Subscription | id, PUBLISHED.Publication | id, Details | dict]
[EVENT, SUBSCRIBED.Subscription | id, PUBLISHED.Publication | id, Details | dict,
 PUBLISH.Arguments | list]
[EVENT, SUBSCRIBED.Subscription | id, PUBLISHED.Publication | id, Details | dict,
 PUBLISH.Arguments | list, PUBLISH.ArgumentsKw | dict]
```

An event is dispatched to a Subscriber for a given Subscription | id only once. On the other hand, a Subscriber that holds subscriptions with different Subscription | ids that all match a given event will receive the event on each matching subscription.

3.4.3. Routed Remote Procedure Calls

3.4.3.1. CALL

Call as originally issued by the Caller to the Dealer.

```
[CALL, Request | id, Options | dict, Procedure | uri]
[CALL, Request | id, Options | dict, Procedure | uri, Arguments | list]
[CALL, Request | id, Options | dict, Procedure | uri, Arguments | list,
 ArgumentsKw | dict]
```

3.4.3.2. RESULT

Result of a call as returned by Dealer to Caller.

```
[RESULT, CALL.Request | id, Details | dict]
[RESULT, CALL.Request | id, Details | dict, YIELD.Arguments | list]
[RESULT, CALL.Request | id, Details | dict, YIELD.Arguments | list,
 YIELD.ArgumentsKw | dict]
```

3.4.3.3. REGISTER

A Callee's request to register an endpoint at a Dealer.

```
[REGISTER, Request | id, Options | dict, Procedure | uri]
```

3.4.3.4. REGISTERED

Acknowledge sent by a Dealer to a Callee for successful registration.


```
[REGISTERED, REGISTER.Request | id, Registration | id]
```

3.4.3.5. UNREGISTER

A Callee's request to unregister a previously established registration.

```
[UNREGISTER, Request | id, REGISTERED.Registration | id]
```

3.4.3.6. UNREGISTERED

Acknowledge sent by a Dealer to a Callee for successful unregistration.

```
[UNREGISTERED, UNREGISTER.Request | id]
```

3.4.3.7. INVOCATION

Actual invocation of an endpoint sent by Dealer to a Callee.

```
[INVOCATION, Request | id, REGISTERED.Registration | id, Details | dict]
```

```
[INVOCATION, Request | id, REGISTERED.Registration | id, Details | dict,  
CALL.Arguments | list]
```

```
[INVOCATION, Request | id, REGISTERED.Registration | id, Details | dict,  
CALL.Arguments | list, CALL.ArgumentsKw | dict]
```

3.4.3.8. YIELD

Actual yield from an endpoint sent by a Callee to Dealer.

```
[YIELD, INVOCATION.Request | id, Options | dict]
```

```
[YIELD, INVOCATION.Request | id, Options | dict, Arguments | list]
```

```
[YIELD, INVOCATION.Request | id, Options | dict, Arguments | list, ArgumentsKw | dict]
```

3.5. Message Codes and Direction

The following table lists the message type code for all messages defined in the WAMP basic profile and their direction between peer roles.

Reserved codes may be used to identify additional message types in future standards documents.

"Tx" indicates the message is sent by the respective role, and "Rx" indicates the message is received by the respective role.

Cod	Message	Pub	Brk	Subs	Calr	Dealr	Callee
1	HELLO	Tx	Rx	Tx	Tx	Rx	Tx
2	WELCOME	Rx	Tx	Rx	Rx	Tx	Rx
3	ABORT	Rx	TxRx	Rx	Rx	TxRx	Rx
6	GOODBYE	TxRx	TxRx	TxRx	TxRx	TxRx	TxRx
8	ERROR	Rx	Tx	Rx	Rx	TxRx	TxRx
16	PUBLISH	Tx	Rx				
17	PUBLISHED	Rx	Tx				
32	SUBSCRIBE		Rx	Tx			
33	SUBSCRIBED		Tx	Rx			
34	UNSUBSCRIBE		Rx	Tx			
35	UNSUBSCRIBED		Tx	Rx			
36	EVENT		Tx	Rx			
48	CALL				Tx	Rx	
50	RESULT				Rx	Tx	
64	REGISTER					Rx	Tx
65	REGISTERED					Tx	Rx
66	UNREGISTER					Rx	Tx
67	UNREGISTERED					Tx	Rx
68	INVOCATION					Tx	Rx
70	YIELD					Rx	Tx

Table 1

3.6. Extension Messages

WAMP uses type codes from the core range [0, 255]. Implementations MAY define and use implementation specific messages with message type codes from the extension message range [256, 1023]. For example, a router MAY implement router-to-router communication by using extension messages.

3.7. Empty Arguments and Keyword Arguments

Implementations SHOULD avoid sending empty Arguments lists.

E.g. a CALL message

```
[CALL, Request | id, Options | dict, Procedure | uri, Arguments | list]
```

where Arguments == [] SHOULD be avoided, and instead

```
[CALL, Request | id, Options | dict, Procedure | uri]
```

SHOULD be sent.

Implementations SHOULD avoid sending empty ArgumentsKw dictionaries.

E.g. a CALL message

```
[CALL, Request | id, Options | dict, Procedure | uri, Arguments | list, ArgumentsKw | dict]
```

where ArgumentsKw == {} SHOULD be avoided, and instead

```
[CALL, Request | id, Options | dict, Procedure | uri, Arguments | list]
```

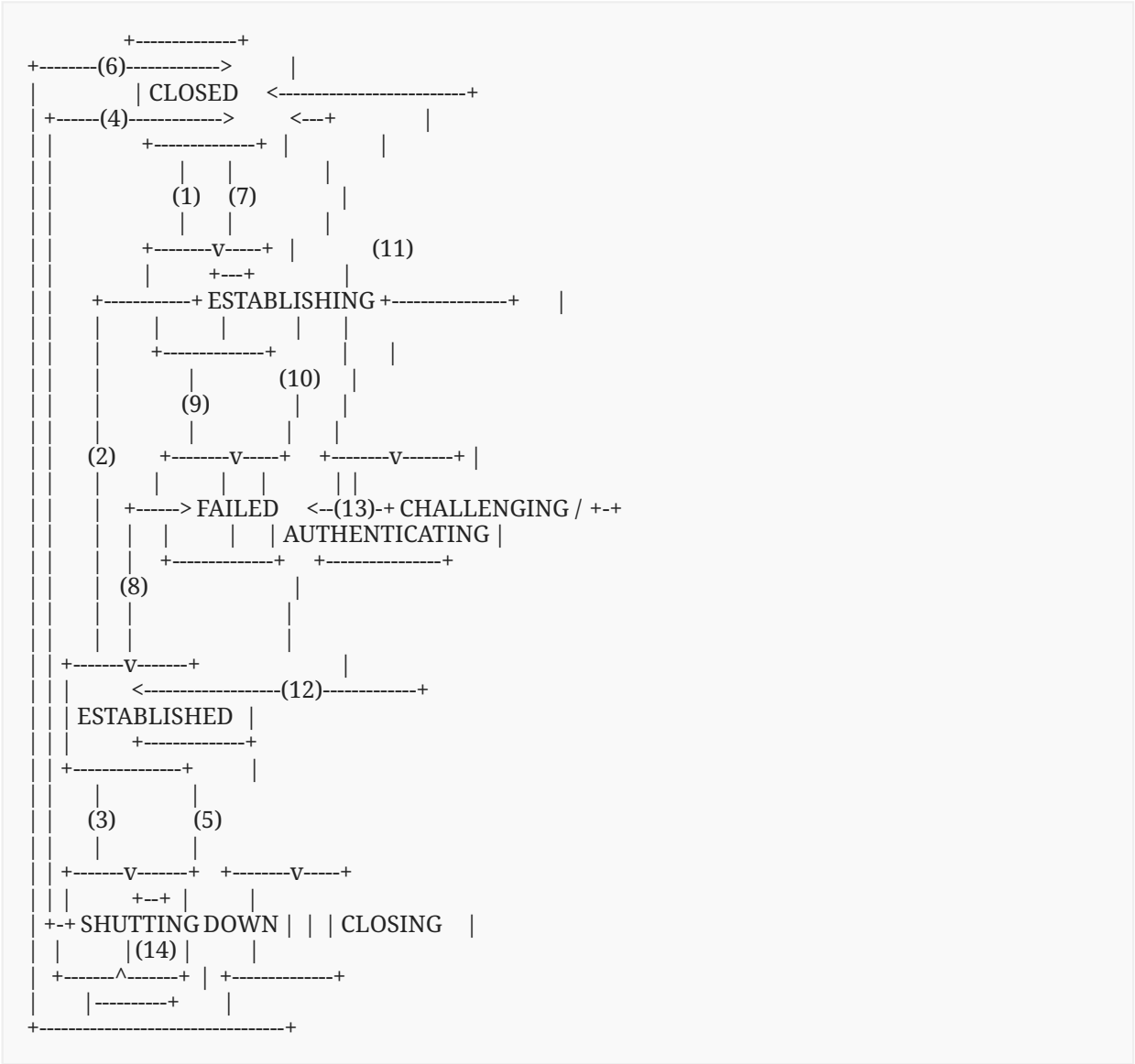
SHOULD be sent when Arguments is non-empty.

4. Sessions

The message flow between Clients and Routers for opening and closing WAMP sessions involves the following messages:

1. HELLO
2. WELCOME
3. ABORT
4. GOODBYE

The following state chart gives the states that a WAMP peer can be in during the session lifetime cycle.



The state transitions are listed in this table:

#	State
1	Sent HELLO
2	Received WELCOME
3	Sent GOODBYE

#	State
4	Received GOODBYE
5	Received GOODBYE
6	Sent GOODBYE
7	Received invalid HELLO / Send ABORT
8	Received HELLO or AUTHENTICATE
9	Received other
10	Received valid HELLO [needs authentication] / Send CHALLENGE
11	Received invalid AUTHENTICATE / Send ABORT
12	Received valid AUTHENTICATE / Send WELCOME
13	Received other
14	Received other / ignore

Table 2

4.1. Session Establishment

4.1.1. HELLO

After the underlying transport has been established, the opening of a WAMP session is initiated by the Client sending a HELLO message to the Router

```
[HELLO, Realm | uri, Details | dict]
```

where

- Realm is a string identifying the realm this session should attach to
- Details is a dictionary that allows to provide additional opening information (see below).

The HELLO message **MUST** be the very first message sent by the Client after the transport has been established.

In the WAMP Basic Profile without session authentication the Router will reply with a WELCOME or ABORT message.



A WAMP session starts its lifetime when the Router has sent a WELCOME message to the Client, and ends when the underlying transport closes or when the session is closed explicitly by either peer sending the GOODBYE message (see below).

It is a [protocol error](#) to receive a second HELLO message during the lifetime of the session and the Peer MUST close the session if that happens.

Client: Role and Feature Announcement

WAMP uses *Role & Feature announcement* instead of *protocol versioning* to allow

- implementations only supporting subsets of functionality
- future extensibility

A Client must announce the roles it supports via `Hello.Details.roles|dict`, with a key mapping to a `Hello.Details.roles.<role>|dict` where `<role>` can be:

- publisher
- subscriber
- caller
- callee

A Client can support any combination of the above roles but must support at least one role.

The `<role>|dict` is a dictionary describing features supported by the peer for that role.

This MUST be empty for WAMP Basic Profile implementations, and MUST be used by implementations implementing parts of the Advanced Profile to list the specific set of features they support.

Example: A Client that implements the Publisher and Subscriber roles of the WAMP Basic Profile.

```
[1, "somerealm", {  
  "roles": {  
    "publisher": {},  
    "subscriber": {}  
  }  
}]
```

Client: Agent Identification

When a software agent operates in a network protocol, it often identifies itself, its application type, operating system, software vendor, or software revision, by submitting a characteristic identification string to its operating peer.

Similar to what browsers do with the User-Agent HTTP header, both the HELLO and the WELCOME message MAY disclose the WAMP implementation in use to its peer:

```
HELLO.Details.agent | string
```

and

```
WELCOME.Details.agent | string
```

Example: A Client "HELLO" message.

```
[1, "somerealm", {  
  "agent": "AutobahnJS-0.9.14",  
  "roles": {  
    "subscriber": {},  
    "publisher": {}  
  }  
}]
```

Example: A Router "WELCOME" message.

```
[2, 9129137332, {  
  "agent": "Crossbar.io-0.10.11",  
  "roles": {  
    "broker": {}  
  }  
}]
```

4.1.2. WELCOME

A Router completes the opening of a WAMP session by sending a WELCOME reply message to the Client.

```
[WELCOME, Session | id, Details | dict]
```

where

- `Session` MUST be a randomly generated ID specific to the WAMP session. This applies for the lifetime of the session.
- `Details` is a dictionary that allows to provide additional information regarding the open session (see below).

In the WAMP Basic Profile without session authentication, a `WELCOME` message MUST be the first message sent by the Router, directly in response to a `HELLO` message received from the Client. Extensions in the Advanced Profile MAY include intermediate steps and messages for authentication.

Note. The behavior if a requested Realm does not presently exist is router-specific. A router may e.g. automatically create the realm, or deny the establishment of the session with a `ABORT` reply message.

Router: Role and Feature Announcement

Similar to a Client announcing Roles and Features supported in the `HELLO` message, a Router announces its supported Roles and Features in the `WELCOME` message.

A Router MUST announce the roles it supports via `Welcome.Details.roles | dict`, with a key mapping to a `Welcome.Details.roles.<role> | dict` where `<role>` can be:

- `broker`
- `dealer`

A Router must support at least one role, and MAY support both roles.

The `<role> | dict` is a dictionary describing features supported by the peer for that role. With WAMP Basic Profile implementations, this MUST be empty, but MUST be used by implementations implementing parts of the Advanced Profile to list the specific set of features they support

Example: A Router implementing the Broker role of the WAMP Basic Profile.

```
[2, 9129137332, {  
  "roles": {  
    "broker": {}  
  }  
}]
```


4.1.3. ABORT

Both the Router and the Client may abort a WAMP session by sending an ABORT message.

```
[ABORT, Details | dict, Reason | uri]
```

where

- Reason **MUST** be a URI.
- Details **MUST** be a dictionary that allows to provide additional, optional closing information (see below).

No response to an ABORT message is expected.

There are few scenarios, when (U+00A0)ABORT is used:

- During session opening, if peer decided to abort connect.



Example

```
[3, {"message": "The realm does not exist."},  
 "wamp.error.no_such_realm"]
```

- After session is opened, when (U+00A0)protocol violation happens (see "Protocol errors" section).

Examples

- Router received second HELLO message.

```
[3, {"message":
  "Received HELLO message after session was established."},
  "wamp.error.protocol_violation"]
```

- Client peer received second WELCOME message

```
[3, {"message":
  "Received WELCOME message after session was established."},
  "wamp.error.protocol_violation"]
```

4.2. Session Closing

4.2.1. GOODBYE

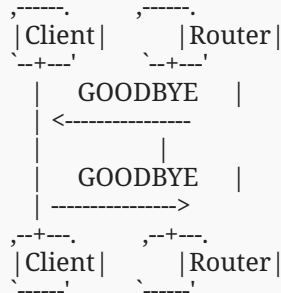
A WAMP session starts its lifetime with the Router sending a WELCOME message to the Client and ends when the underlying transport disappears or when the WAMP session is closed explicitly by a GOODBYE message sent by one Peer and a GOODBYE message sent from the other Peer in response.

```
[GOODBYE, Details | dict, Reason | uri]
```

where

- Reason MUST be a URI.
- Details MUST be a dictionary that allows to provide additional, optional closing information (see below).





Example. One Peer initiates closing

```
[6, {"message": "The host is shutting down now."},
  "wamp.close.system_shutdown"]
```

and the other peer replies

```
[6, {}, "wamp.close.goodbye_and_out"]
```

Example. One Peer initiates closing

```
[6, {}, "wamp.close.close_realm"]
```

and the other peer replies

```
[6, {}, "wamp.close.goodbye_and_out"]
```

Difference between ABORT and GOODBYE

The differences between ABORT and GOODBYE messages is that (U+00A0)ABORT is never replied to by a Peer, whereas GOODBYE must be replied to by the receiving Peer.

Though ABORT and GOODBYE are structurally identical, using different message types serves to reduce overloaded meaning of messages and simplify message handling code.

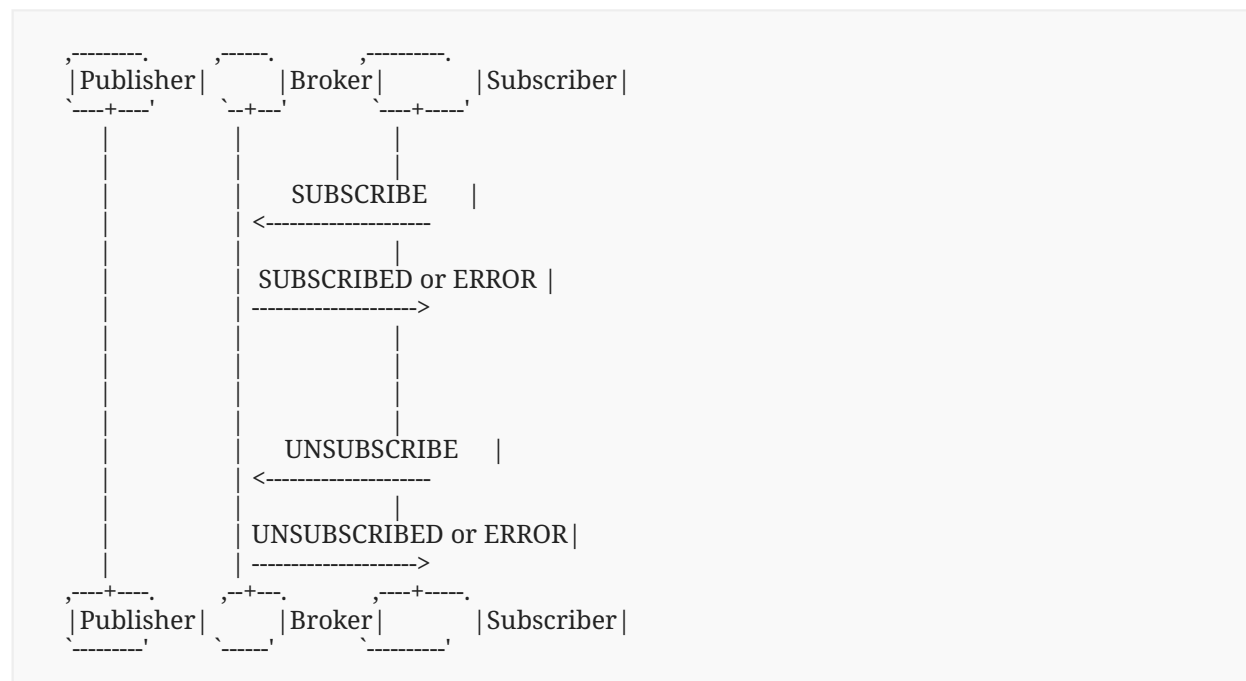
5. Publish and Subscribe

All of the following features for Publish & Subscribe are mandatory for WAMP Basic Profile implementations supporting the respective roles, i.e. *Publisher*, *Subscriber* and *Broker*.

5.1. Subscribing and Unsubscribing

The message flow between Clients implementing the role of Subscriber and Routers implementing the role of Broker for subscribing and unsubscribing involves the following messages:

1. SUBSCRIBE
2. SUBSCRIBED
3. UNSUBSCRIBE
4. UNSUBSCRIBED
5. ERROR



A Subscriber may subscribe to zero, one or more topics, and a Publisher publishes to topics without knowledge of subscribers.

Upon subscribing to a topic via the SUBSCRIBE message, a Subscriber will receive any future events published to the respective topic by Publishers, and will receive those events asynchronously.

A subscription lasts for the duration of a session, unless a Subscriber opts out from a previously established subscription via the UNSUBSCRIBE message.

A Subscriber may have more than one event handler attached to the same subscription. This can be implemented in different ways: a) a Subscriber can recognize itself that it is already subscribed and just attach another handler to the subscription for incoming

events, b) or it can send a new SUBSCRIBE message to broker (as it would be first) and upon receiving a SUBSCRIBED.Subscription | id it already knows about, attach the handler to the existing subscription

5.1.1. SUBSCRIBE

A Subscriber communicates its interest in a topic to a Broker by sending a SUBSCRIBE message:

```
[SUBSCRIBE, Request | id, Options | dict, Topic | uri]
```

where

- Request is a sequential ID in the *session scope*, incremented by the Subscriber and used to correlate the Broker's response with the request.
- Options is a dictionary that allows to provide additional subscription request details in a extensible way. This is described further below.
- Topic is the topic the Subscriber wants to subscribe to and is a URI.

Example

```
[32, 713845233, {}, "com.myapp.mytopic1"]
```

A Broker, receiving a SUBSCRIBE message, can fulfill or reject the subscription, so it answers with SUBSCRIBED or ERROR messages.

5.1.2. SUBSCRIBED

If the Broker is able to fulfill and allow the subscription, it answers by sending a SUBSCRIBED message to the Subscriber

```
[SUBSCRIBED, SUBSCRIBE.Request | id, Subscription | id]
```

where

- SUBSCRIBE.Request is the ID from the original subscription request.
- Subscription is an ID chosen by the Broker for the subscription.

Example

```
[33, 713845233, 5512315355]
```

Note. The Subscription ID chosen by the broker need not be unique to the subscription of a single Subscriber, but may be assigned to the Topic, or the combination of the Topic and some or all Options, such as the topic pattern matching method to be used. Then this ID may be sent to all Subscribers for the Topic or Topic / Options combination. This allows the Broker to serialize an event to be delivered only once for all actual receivers of the event.

In case of receiving a SUBSCRIBE message from the same Subscriber and to already subscribed topic, Broker should answer with SUBSCRIBED message, containing the existing Subscription|id.

5.1.3. Subscribe ERROR

When the request for subscription cannot be fulfilled by the Broker, the Broker sends back an ERROR message to the Subscriber

```
[ERROR, SUBSCRIBE, SUBSCRIBE.Request|id, Details|dict, Error|uri]
```

where

- SUBSCRIBE.Request is the ID from the original request.
- Error is a URI that gives the error of why the request could not be fulfilled.

Example

```
[8, 32, 713845233, {}, "wamp.error.not_authorized"]
```

5.1.4. UNSUBSCRIBE

When a Subscriber is no longer interested in receiving events for a subscription it sends an UNSUBSCRIBE message

```
[UNSUBSCRIBE, Request|id, SUBSCRIBED.Subscription|id]
```

where

- Request is a sequential ID in the *session scope*, incremented by the Subscriber and used to correlate the Broker's response with the request.
- SUBSCRIBED.Subscription is the ID for the subscription to unsubscribe from, originally handed out by the Broker to the Subscriber.

Example

```
[34, 85346237, 5512315355]
```

5.1.5. UNSUBSCRIBED

Upon successful unsubscription, the Broker sends an UNSUBSCRIBED message to the Subscriber

```
[UNSUBSCRIBED, UNSUBSCRIBE.Request | id]
```

where

- UNSUBSCRIBE.Request is the ID from the original request.

Example

```
[35, 85346237]
```

5.1.6. Unsubscribe ERROR

When the request fails, the Broker sends an ERROR

```
[ERROR, UNSUBSCRIBE, UNSUBSCRIBE.Request | id, Details | dict, Error | uri]
```

where

- UNSUBSCRIBE.Request is the ID from the original request.
- Error is a URI that gives the error of why the request could not be fulfilled.

Example

```
[8, 34, 85346237, {}, "wamp.error.no_such_subscription"]
```

5.2. Publishing and Events

The message flow between Publishers, a Broker and Subscribers for publishing to topics and dispatching events involves the following messages:

1. PUBLISH
2. PUBLISHED
3. EVENT
4. ERROR



5.2.1. PUBLISH

When a Publisher requests to publish an event to some topic, it sends a PUBLISH message to a Broker:

```
[PUBLISH, Request | id, Options | dict, Topic | uri]
```

or

```
[PUBLISH, Request | id, Options | dict, Topic | uri, Arguments | list]
```

or

```
[PUBLISH, Request | id, Options | dict, Topic | uri, Arguments | list,
  ArgumentsKw | dict]
```

where

- Request is a sequential ID in the *session scope*, incremented by the Publisher and used to correlate the Broker's response with the request.
- Options is a dictionary that allows to provide additional publication request details in an extensible way. This is described further below.
- Topic is the topic published to.
- Arguments is a list of application-level event payload elements. The list may be of zero length.
- ArgumentsKw is an optional dictionary containing application-level event payload, provided as keyword arguments. The dictionary may be empty.

If the Broker allows and is able to fulfill the publication, the Broker will send the event to all current Subscribers of the topic of the published event.

By default, publications are unacknowledged, and the Broker will not respond, whether the publication was successful indeed or not. This behavior can be changed with the option `PUBLISH.Options.acknowledge|bool` (see below).

Example

```
[16, 239714735, {}, "com.myapp.mytopic1"]
```

Example

```
[16, 239714735, {}, "com.myapp.mytopic1", ["Hello, world!"]]
```

Example

```
[16, 239714735, {}, "com.myapp.mytopic1", [], {"color": "orange",  
"sizes": [23, 42, 7]}]
```

5.2.2. PUBLISHED

If the Broker is able to fulfill and allowing the publication, and `PUBLISH.Options.acknowledge == true`, the Broker replies by sending a PUBLISHED message to the Publisher:

```
[PUBLISHED, PUBLISH.Request|id, Publication|id]
```

where

- `PUBLISH.Request` is the ID from the original publication request.
- `Publication` is an ID chosen by the Broker for the publication.

Example

```
[17, 239714735, 4429313566]
```

5.2.3. Publish ERROR

When the request for publication cannot be fulfilled by the Broker, and `PUBLISH.Options.acknowledge == true`, the Broker sends back an ERROR message to the Publisher

```
[ERROR, PUBLISH, PUBLISH.Request|id, Details|dict, Error|uri]
```

where

- `PUBLISH.Request` is the ID from the original publication request.

- Error is a URI that gives the error of why the request could not be fulfilled.

Example

```
[8, 16, 239714735, {}, "wamp.error.not_authorized"]
```

5.2.4. EVENT

When a publication is successful and a Broker dispatches the event, it determines a list of receivers for the event based on Subscribers for the topic published to and, possibly, other information in the event.

Note that the Publisher of an event will never receive the published event even if the Publisher is also a Subscriber of the topic published to.

The Advanced Profile provides options for more detailed control over publication.

When a Subscriber is deemed to be a receiver, the Broker sends the Subscriber an EVENT message:

```
[EVENT, SUBSCRIBED.Subscription | id, PUBLISHED.Publication | id, Details | dict]
```

or

```
[EVENT, SUBSCRIBED.Subscription | id, PUBLISHED.Publication | id, Details | dict,  
 PUBLISH.Arguments | list]
```

or

```
[EVENT, SUBSCRIBED.Subscription | id, PUBLISHED.Publication | id, Details | dict,  
 PUBLISH.Arguments | list, PUBLISH.ArgumentsKw | dict]
```

where

- SUBSCRIBED.Subscription is the ID for the subscription under which the Subscriber receives the event - the ID for the subscription originally handed out by the Broker to the Subscriber*.
- PUBLISHED.Publication is the ID of the publication of the published event.
- Details is a dictionary that allows the Broker to provide additional event details in an extensible way. This is described further below.
- PUBLISH.Arguments is the application-level event payload that was provided with the original publication request.

- PUBLISH.ArgumentsKw is the application-level event payload that was provided with the original publication request.

Example

```
[36, 5512315355, 4429313566, {}]
```

Example

```
[36, 5512315355, 4429313566, {}, ["Hello, world!"]]
```

Example

```
[36, 5512315355, 4429313566, {}, [], {"color": "orange", "sizes": [23, 42, 7]}]
```

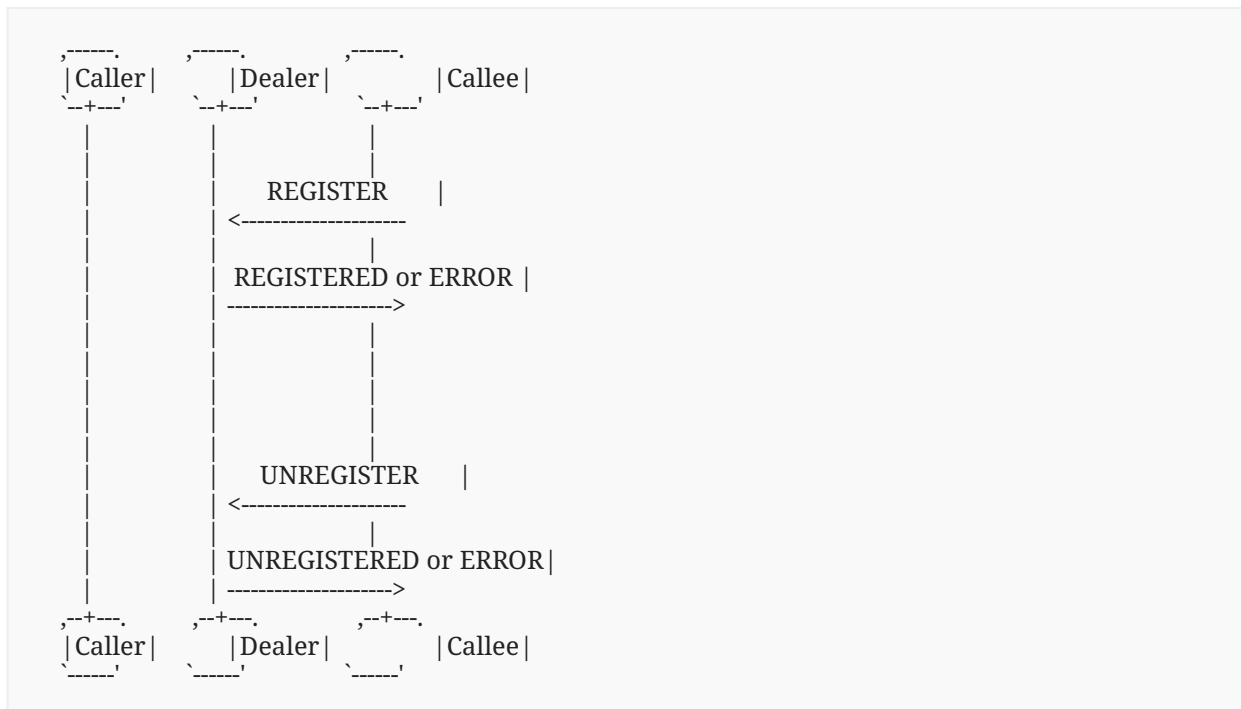
6. Remote Procedure Calls

All of the following features for Remote Procedure Calls are mandatory for WAMP Basic Profile implementations supporting the respective roles.

6.1. Registering and Unregistering

The message flow between Callees and a Dealer for registering and unregistering endpoints to be called over RPC involves the following messages:

1. REGISTER
2. REGISTERED
3. UNREGISTER
4. UNREGISTERED
5. ERROR



6.1.1. REGISTER

A Callee announces the availability of an endpoint implementing a procedure with a Dealer by sending a REGISTER message:

```
[REGISTER, Request | id, Options | dict, Procedure | uri]
```

where

- Request is a sequential ID in the *session scope*, incremented by the Callee and used to correlate the Dealer's response with the request.
- Options is a dictionary that allows to provide additional registration request details in a extensible way. This is described further below.
- Procedure is the procedure the Callee wants to register

Example

```
[64, 25349185, {}, "com.myapp.myprocedure1"]
```

6.1.2. REGISTERED

If the Dealer is able to fulfill and allowing the registration, it answers by sending a REGISTERED message to the Callee:

```
[REGISTERED, REGISTER.Request | id, Registration | id]
```

where

- REGISTER.Request is the ID from the original request.
- Registration is an ID chosen by the Dealer for the registration.

Example

```
[65, 25349185, 2103333224]
```

6.1.3. Register ERROR

When the request for registration cannot be fulfilled by the Dealer, the Dealer sends back an ERROR message to the Callee:

```
[ERROR, REGISTER, REGISTER.Request | id, Details | dict, Error | uri]
```

where

- REGISTER.Request is the ID from the original request.
- Error is a URI that gives the error of why the request could not be fulfilled.

Example

```
[8, 64, 25349185, {}, "wamp.error.procedure_already_exists"]
```

6.1.4. UNREGISTER

When a Callee is no longer willing to provide an implementation of the registered procedure, it sends an UNREGISTER message to the Dealer:

```
[UNREGISTER, Request | id, REGISTERED.Registration | id]
```

where

- Request is a sequential ID in the *session scope*, incremented by the Callee and used to correlate the Dealer's response with the request.
- REGISTERED.Registration is the ID for the registration to revoke, originally handed out by the Dealer to the Callee.

Example

```
[66, 788923562, 210333224]
```

6.1.5. UNREGISTERED

Upon successful unregistration, the Dealer sends an UNREGISTERED message to the Callee:

```
[UNREGISTERED, UNREGISTER.Request | id]
```

where

- UNREGISTER.Request is the ID from the original request.

Example

```
[67, 788923562]
```

6.1.6. Unregister ERROR

When the unregistration request fails, the Dealer sends an ERROR message:

```
[ERROR, UNREGISTER, UNREGISTER.Request | id, Details | dict, Error | uri]
```

where

- UNREGISTER.Request is the ID from the original request.
- Error is a URI that gives the error of why the request could not be fulfilled.

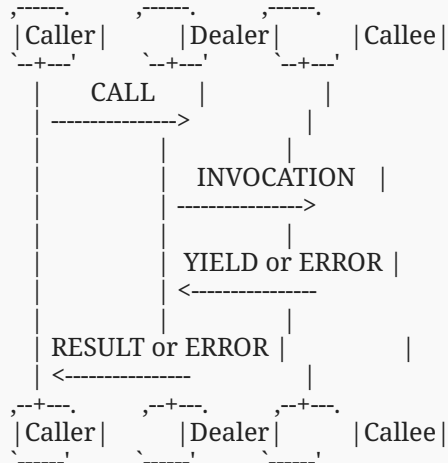
Example

```
[8, 66, 788923562, {}, "wamp.error.no_such_registration"]
```

6.2. Calling and Invocations

The message flow between Callers, a Dealer and Callees for calling procedures and invoking endpoints involves the following messages:

1. CALL
2. RESULT
3. INVOCATION
4. YIELD
5. ERROR



The execution of remote procedure calls is asynchronous, and there may be more than one call outstanding. A call is called outstanding (from the point of view of the Caller), when a (final) result or error has not yet been received by the Caller.

6.2.1. CALL

When a Caller wishes to call a remote procedure, it sends a CALL message to a Dealer:

```
[CALL, Request | id, Options | dict, Procedure | uri]
```

or

```
[CALL, Request | id, Options | dict, Procedure | uri, Arguments | list]
```

or

```
[CALL, Request | id, Options | dict, Procedure | uri, Arguments | list,
  ArgumentsKw | dict]
```

where

- **Request** is a sequential ID in the *session scope*, incremented by the Caller and used to correlate the Dealer's response with the request.
- **Options** is a dictionary that allows to provide additional call request details in an extensible way. This is described further below.
- **Procedure** is the URI of the procedure to be called.
- **Arguments** is a list of positional call arguments (each of arbitrary type). The list may be of zero length.

- ArgumentsKw is a dictionary of keyword call arguments (each of arbitrary type). The dictionary may be empty.

Example

```
[48, 7814135, {}, "com.myapp.ping"]
```

Example

```
[48, 7814135, {}, "com.myapp.echo", ["Hello, world!"]]
```

Example

```
[48, 7814135, {}, "com.myapp.add2", [23, 7]]
```

Example

```
[48, 7814135, {}, "com.myapp.user.new", ["johnny"],  
 {"firstname": "John", "surname": "Doe"}]
```

6.2.2. INVOCATION

If the Dealer is able to fulfill (mediate) the call and it allows the call, it sends a INVOCATION message to the respective Callee implementing the procedure:

```
[INVOCATION, Request | id, REGISTERED.Registration | id, Details | dict]
```

or

```
[INVOCATION, Request | id, REGISTERED.Registration | id, Details | dict,  
 CALL.Arguments | list]
```

or

```
[INVOCATION, Request | id, REGISTERED.Registration | id, Details | dict,  
 CALL.Arguments | list, CALL.ArgumentsKw | dict]
```

where

- Request is a sequential ID in the *session scope*, incremented by the Dealer and used to correlate the *Callee's* response with the request.

- **REGISTERED.Registration** is the registration ID under which the procedure was registered at the Dealer.
- **Details** is a dictionary that allows to provide additional invocation request details in an extensible way. This is described further below.
- **CALL.Arguments** is the original list of positional call arguments as provided by the Caller.
- **CALL.ArgumentsKw** is the original dictionary of keyword call arguments as provided by the Caller.

Example

```
[68, 6131533, 9823526, {}]
```

Example

```
[68, 6131533, 9823527, {}, ["Hello, world!"]]
```

Example

```
[68, 6131533, 9823528, {}, [23, 7]]
```

Example

```
[68, 6131533, 9823529, {}, ["johnny"], {"firstname": "John", "surname": "Doe"}]
```

6.2.3. YIELD

If the Callee is able to successfully process and finish the execution of the call, it answers by sending a YIELD message to the Dealer:

```
[YIELD, INVOCATION.Request | id, Options | dict]
```

or

```
[YIELD, INVOCATION.Request | id, Options | dict, Arguments | list]
```

or

```
[YIELD, INVOCATION.Request | id, Options | dict, Arguments | list, ArgumentsKw | dict]
```

where

- `INVOCATION.Request` is the ID from the original invocation request.
- `Options` is a dictionary that allows to provide additional options.
- `Arguments` is a list of positional result elements (each of arbitrary type). The list may be of zero length.
- `ArgumentsKw` is a dictionary of keyword result elements (each of arbitrary type). The dictionary may be empty.

Example

```
[70, 6131533, {}]
```

Example

```
[70, 6131533, {}, ["Hello, world!"]]
```

Example

```
[70, 6131533, {}, [30]]
```

Example

```
[70, 6131533, {}, [], {"userid": 123, "karma": 10}]
```

6.2.4. RESULT

The Dealer will then send a RESULT message to the original Caller:

```
[RESULT, CALL.Request | id, Details | dict]
```

or

```
[RESULT, CALL.Request | id, Details | dict, YIELD.Arguments | list]
```

or

```
[RESULT, CALL.Request | id, Details | dict, YIELD.Arguments | list,  
YIELD.ArgumentsKw | dict]
```

where

- `CALL.Request` is the ID from the original call request.
- `Details` is a dictionary of additional details.
- `YIELD.Arguments` is the original list of positional result elements as returned by the Callee.
- `YIELD.ArgumentsKw` is the original dictionary of keyword result elements as returned by the Callee.

Example

```
[50, 7814135, {}]
```

Example

```
[50, 7814135, {}, ["Hello, world!"]]
```

Example

```
[50, 7814135, {}, [30]]
```

Example

```
[50, 7814135, {}, [], {"userid": 123, "karma": 10}]
```

6.2.5. Invocation ERROR

If the Callee is unable to process or finish the execution of the call, or the application code implementing the procedure raises an exception or otherwise runs into an error, the Callee sends an ERROR message to the Dealer:

```
[ERROR, INVOCATION, INVOCATION.Request | id, Details | dict, Error | uri]
```

or

```
[ERROR, INVOCATION, INVOCATION.Request | id, Details | dict, Error | uri, Arguments | list]
```

or

```
[ERROR, INVOCATION, INVOCATION.Request | id, Details | dict, Error | uri, Arguments | list,  
ArgumentsKw | dict]
```

where

- `INVOCATION.Request` is the ID from the original `INVOCATION` request previously sent by the Dealer to the Callee.
- `Details` is a dictionary with additional error details.
- `Error` is a URI that identifies the error of why the request could not be fulfilled.
- `Arguments` is a list containing arbitrary, application defined, positional error information. This will be forwarded by the Dealer to the Caller that initiated the call.
- `ArgumentsKw` is a dictionary containing arbitrary, application defined, keyword-based error information. This will be forwarded by the Dealer to the Caller that initiated the call.

Example

```
[8, 68, 6131533, {}, "com.myapp.error.object_write_protected",  
  ["Object is write protected."], {"severity": 3}]
```

6.2.6. Call ERROR

The Dealer will then send a `ERROR` message to the original Caller:

```
[ERROR, CALL, CALL.Request | id, Details | dict, Error | uri]
```

or

```
[ERROR, CALL, CALL.Request | id, Details | dict, Error | uri, Arguments | list]
```

or

```
[ERROR, CALL, CALL.Request | id, Details | dict, Error | uri, Arguments | list,  
  ArgumentsKw | dict]
```

where

- `CALL.Request` is the ID from the original `CALL` request sent by the Caller to the Dealer.
- `Details` is a dictionary with additional error details.
- `Error` is a URI identifying the type of error as returned by the Callee to the Dealer.
- `Arguments` is a list containing the original error payload list as returned by the Callee to the Dealer.
- `ArgumentsKw` is a dictionary containing the original error payload dictionary as returned by the Callee to the Dealer

Example

```
[8, 48, 7814135, {}, "com.myapp.error.object_write_protected",  
["Object is write protected."], {"severity": 3}]
```

If the original call already failed at the Dealer **before** the call would have been forwarded to any Callee, the Dealer will send an ERROR message to the Caller:

```
[ERROR, CALL, CALL.Request | id, Details | dict, Error | uri]
```

Example

```
[8, 48, 7814135, {}, "wamp.error.no_such_procedure"]
```

7. Security Model

The following discusses the security model for the Basic Profile. Any changes or extensions to this for the Advanced Profile are discussed further on as part of the Advanced Profile definition.

All WAMP implementations, in particular Routers **MUST** support the following ordering guarantees.

A WAMP Advanced Profile may provide applications options to relax ordering guarantees, in particular with distributed calls.

7.1. Ordering Guarantees

Publish & Subscribe Ordering

Regarding **Publish & Subscribe**, the ordering guarantees are as follows:

If *Subscriber A* is subscribed to both **Topic 1** and **Topic 2**, and *Publisher B* first publishes an **Event 1** to **Topic 1** and then an **Event 2** to **Topic 2**, then *Subscriber A* will first receive **Event 1** and then **Event 2**. This also holds if **Topic 1** and **Topic 2** are identical.

In other words, WAMP guarantees ordering of events between any given *pair* of Publisher and Subscriber.

Further, if *Subscriber A* subscribes to **Topic 1**, the SUBSCRIBED message will be sent by the *Broker* to *Subscriber A* before any EVENT message for **Topic 1**.

There is no guarantee regarding the order of return for multiple subsequent subscribe requests. A subscribe request might require the *Broker* to do a time-consuming lookup in some database, whereas another subscribe request second might be permissible immediately.

Remote Procedure Call Ordering

Regarding **Remote Procedure Calls**, the ordering guarantees are as follows:

If *Callee A* has registered endpoints for both **Procedure 1** and **Procedure 2**, and *Caller B* first issues a **Call 1** to **Procedure 1** and then a **Call 2** to **Procedure 2**, and both calls are routed to *Callee A*, then *Callee A* will first receive an invocation corresponding to **Call 1** and then **Call 2**. This also holds if **Procedure 1** and **Procedure 2** are identical.

In other words, WAMP guarantees ordering of invocations between any given *pair* of Caller and Callee.

There are no guarantees on the order of call results and errors in relation to *different* calls, since the execution of calls upon different invocations of endpoints in Callees are running independently. A first call might require an expensive, long-running computation, whereas a second, subsequent call might finish immediately.

Further, if *Callee A* registers for **Procedure 1**, the REGISTERED message will be sent by *Dealer* to *Callee A* before any INVOCATION message for **Procedure 1**.

There is no guarantee regarding the order of return for multiple subsequent register requests. A register request might require the *Broker* to do a time-consuming lookup in some database, whereas another register request second might be permissible immediately.

7.2. Transport Encryption and Integrity

WAMP transports may provide (optional) transport-level encryption and integrity verification. If so, encryption and integrity is point-to-point: between a Client and the Router it is connected to.

Transport-level encryption and integrity is solely at the transport-level and transparent to WAMP. WAMP itself deliberately does not specify any kind of transport-level encryption.

Implementations that offer TCP based transport such as WAMP-over-WebSocket or WAMP-over-RawSocket SHOULD implement Transport Layer Security (TLS).

WAMP deployments are encouraged to stick to a TLS-only policy with the TLS code and setup being hardened.

Further, when a Client connects to a Router over a local-only transport such as Unix domain sockets, the integrity of the data transmitted is implicit (the OS kernel is trusted), and the privacy of the data transmitted can be assured using file system permissions (no one can tap a Unix domain socket without appropriate permissions or being root).

7.3. Router Authentication

To authenticate Routers to Clients, deployments MUST run TLS and Clients MUST verify the Router server certificate presented. WAMP itself does not provide mechanisms to authenticate a Router (only a Client).

The verification of the Router server certificate can happen

1. against a certificate trust database that comes with the Clients operating system
2. against an issuing certificate/key hard-wired into the Client
3. by using new mechanisms like DNS-based Authentication of Named Entities (DNSSEC)/TLSA

Further, when a Client connects to a Router over a local-only transport such as Unix domain sockets, the file system permissions can be used to create implicit trust. E.g. if only the OS user under which the Router runs has the permission to create a Unix domain socket under a specific path, Clients connecting to that path can trust in the router authenticity.

7.4. Client Authentication

Authentication of a Client to a Router at the WAMP level is not part of the basic profile.

When running over TLS, a Router MAY authenticate a Client at the transport level by doing a *client certificate based authentication*.

7.5. Routers are trusted

Routers are *trusted* by Clients. In particular, Routers can read (and modify) any application payload transmitted in events, calls, call results and call errors (the Arguments or ArgumentsKw message fields).

Hence, Routers do not provide confidentiality with respect to application payload, and also do not provide authenticity or integrity of application payloads that could be verified by a receiving Client.

Routers need to read the application payloads in cases of automatic conversion between different serialization formats.

Further, Routers are trusted to **actually perform** routing as specified. E.g. a Client that publishes an event has to trust a Router that the event is actually dispatched to all (eligible) Subscribers by the Router.

A rogue Router might deny normal routing operation without a Client taking notice.

8. Basic Profile URIs

WAMP pre-defines the following error URIs for the **Basic Profile**. WAMP peers SHOULD only use the defined error messages.

Incorrect URIs

When a Peer provides an incorrect URI for any URI-based attribute of a WAMP message (e.g. realm, topic), then the other Peer MUST respond with an ERROR message and give the following *Error URI*:

```
wamp.error.invalid_uri
```

Interaction

Peer provided an incorrect URI for any URI-based attribute of WAMP message, such as realm, topic or procedure

```
wamp.error.invalid_uri
```

A Dealer could not perform a call, since no procedure is currently registered under the given URI.

```
wamp.error.no_such_procedure
```

A procedure could not be registered, since a procedure with the given URI is already registered.

```
wamp.error.procedure_already_exists
```

A Dealer could not perform an unregister, since the given registration is not active.

```
wamp.error.no_such_registration
```

A Broker could not perform an unsubscribe, since the given subscription is not active.

```
wamp.error.no_such_subscription
```

A call failed since the given argument types or values are not acceptable to the called procedure. In this case the Callee may throw this error. Alternatively a Router may throw this error if it performed *payload validation* of a call, call result, call error or publish, and the payload did not conform to the requirements.

```
wamp.error.invalid_argument
```

A message could not be delivered due to transport payload size limits.

```
wamp.error.payload_size_exceeded
```

Session Close

The Peer is shutting down completely - used as a GOODBYE (or ABORT) reason.


```
wamp.close.system_shutdown
```

The Peer want to leave the realm - used as a GOODBYE reason.

```
wamp.close.close_realm
```

A Peer acknowledges ending of a session - used as a GOODBYE reply reason.

```
wamp.close.goodbye_and_out
```

A Peer received invalid WAMP protocol message (e.g. HELLO message after session was already established) - used as a ABORT reply reason.

```
wamp.error.protocol_violation
```

Authorization

A join, call, register, publish or subscribe failed, since the Peer is not authorized to perform the operation.

```
wamp.error.not_authorized
```

A Dealer or Broker could not determine if the Peer is authorized to perform a join, call, register, publish or subscribe, since the authorization operation *itself* failed. E.g. a custom authorizer did run into an error.

```
wamp.error.authorization_failed
```

Peer wanted to join a non-existing realm (and the Router did not allow to auto-create the realm).

```
wamp.error.no_such_realm
```

A Peer was to be authenticated under a Role that does not (or no longer) exists on the Router. For example, the Peer was successfully authenticated, but the Role configured does not exists - hence there is some misconfiguration in the Router.

```
wamp.error.no_such_role
```

9. WAMP Advanced Profile

While all implementations **MUST** implement the subset of the Basic Profile necessary for the particular set of WAMP roles they provide, they **MAY** implement any subset of features from the Advanced Profile. Implementers **SHOULD** implement the maximum of features possible considering the aims of an implementation.

Note: Features listed here may be experimental or underspecced and yet unimplemented in any implementation. This part of the specification is very much a work in progress. An approximate status of each feature is given at the beginning of the feature section.

9.1. Feature Announcement

Support for advanced features must be announced by the peers which implement them. The following is a complete list of advanced features currently defined or proposed.

Advanced RPC Features

Feature	Status	P	B	S	Cr	D	Ce
Progressive Call Results	stable				X	X	X
Progressive Calls	alpha				X	X	X
Call Timeout	alpha				X	X	X
Call Canceling	alpha				X	X	X
Caller Identification	stable				X	X	X
Call Trustlevels	alpha					X	X
Registration Meta API	beta					X	
Pattern-based Registration	stable					X	X
Shared Registration	beta					X	X
Sharded Registration	alpha					X	X
Registration Revocation	alpha					X	X

Feature	Status	P	B	S	Cr	D	Ce
(Interface) Procedure Reflection	sketch					X	

Table 3

Advanced PubSub Features

Feature	Status	P	B	S	Cr	D	Ce
Subscriber Blackwhite Listing	stable	X	X				
Publisher Exclusion	stable	X	X				
Publisher Identification	stable	X	X	X			
Publication Trustlevels	alpha		X	X			
Subscription Meta API	beta		X				
Pattern-based Subscription	stable		X	X			
Sharded Subscription	alpha		X	X			
Event History	beta		X				
(Interface) Topic Reflection	sketch		X				

Table 4

Other Advanced Features

Feature	Status
Challenge-response Authentication	stable
Ticket authentication	beta
Cryptosign authentication	beta
RawSocket transport	stable
Batched WebSocket transport	sketch
HTTP Longpoll transport	beta
Session Meta API	beta
Call Rerouting	sketch

Feature	Status
Payload Passthru Mode	sketch

Table 5

The status of the respective AP feature is marked as follows:

Status	Description
sketch	There is a rough description of an itch to scratch, but the feature use case isn't clear, and there is no protocol proposal at all.
alpha	The feature use case is still fuzzy and/or the feature definition is unclear, but there is at least a protocol level proposal.
beta	The feature use case is clearly defined and the feature definition in the spec is sufficient to write a prototype implementation. The feature definition and details may still be incomplete and change.
stable	The feature definition in the spec is complete and stable and the feature use case is field proven in real applications. There are multiple, interoperable implementations.

Table 6

9.2. Additional Messages

The Advanced Profile defines additional WAMP-level messages which are explained in detail in separate sections. The following 4 additional message types MAY be used in the Advanced Profile and their direction between peer roles. Here, "Tx" ("Rx") means the message is sent (received) by a peer of the respective role.

Code	Message	Publisher	Broker	Subscriber	Caller	Dealer	Callee
4	CHALLENGE	Rx	Tx	Rx	Rx	Tx	Rx
5	AUTHENTICATE	Tx	Rx	Tx	Tx	Rx	Tx
49	CANCEL				Tx	Rx	
69	INTERRUPT					Tx	Rx

Table 7

9.2.1. CHALLENGE

The CHALLENGE message is used with certain Authentication Methods. During authenticated session establishment, a **Router** sends a challenge message.

```
[CHALLENGE, AuthMethod | string, Extra | dict]
```

9.2.2. AUTHENTICATE

The AUTHENTICATE message is used with certain Authentication Methods. A **Client** having received a challenge is expected to respond by sending a signature or token.

```
[AUTHENTICATE, Signature | string, Extra | dict]
```

9.2.3. CANCEL

The CANCEL message is used with the Call Canceling advanced feature. A *Caller* can cancel and issued call actively by sending a cancel message to the *Dealer*.

```
[CANCEL, CALL.Request | id, Options | dict]
```

9.2.4. INTERRUPT

The INTERRUPT message is used with the Call Canceling advanced feature. Upon receiving a cancel for a pending call, a *Dealer* will issue an interrupt to the *Callee*.

```
[INTERRUPT, INVOCATION.Request | id, Options | dict]
```

10. Meta API

10.1. Session Meta API

WAMP enables the monitoring of when sessions join a realm on the router or when they leave it via **Session Meta Events**. It also allows retrieving information about currently connected sessions via **Session Meta Procedures**.

Meta events are created by the router itself. This means that the events, as well as the data received when calling a meta procedure, can be accorded the same trust level as the router.

Note that an implementation that only supports a *Broker* or *Dealer* role, not both at the same time, essentially cannot offer the **Session Meta API**, as it requires both roles to support this feature.

The following sections contain an informal, easy to digest description of the WAMP procedures and topics available in (this part of) the WAMP Meta API. A formal definition of the WAMP Meta API in terms of available WAMP procedures and topics including precise and complete type definitions of the application payloads, that is procedure arguments and results or event payloads is contained in

- Compiled Binary Schema: <WAMP API Catalog>/schema/wamp-meta.bfbs
- FlatBuffers Schema Source: <WAMP API Catalog>/src/wamp-meta.fbs

which uses FlatBuffers IDL to describe the API. The method of using FlatBuffers IDL and type definitions to formally define WAMP procedures and topics is detailed in section [WAMP IDL](#).

Feature Announcement

Support for this feature **MUST** be announced by **both** *Dealers* and *Brokers* via:

```
HELLO.Details.roles.<role>.features.  
  session_meta_api|bool := true
```

Here is a WELCOME message from a *Router* with support for both the *Broker* and *Dealer* role, and with support for **Session Meta API**:

```
[  
  2,  
  4580268554656113,  
  {  
    "authid": "OL3AeppwDLXiAAPbqm9IVhnw",  
    "authrole": "anonymous",  
    "authmethod": "anonymous",  
    "roles": {  
      "broker": {  
        "features": {  
          "session_meta_api": true  
        }  
      },  
      "dealer": {  
        "features": {  
          "session_meta_api": true  
        }  
      }  
    }  
  }  
]
```

Note in particular that the feature is announced on both the *Broker* and the *Dealer* roles.

10.1.1. Events

A client can subscribe to the following session meta-events, which cover the lifecycle of a session:

- `wamp.session.on_join`: Fired when a session joins a realm on the router.
- `wamp.session.on_leave`: Fired when a session leaves a realm on the router or is disconnected.

Session Meta Events MUST be dispatched by the *Router* to the same realm as the WAMP session which triggered the event.

10.1.1.1. `wamp.session.on_join`

Fired when a session joins a realm on the router. The event payload consists of a single positional argument `details` dict:

- `session` | `id` - The session ID of the session that joined
- `authid` | `string` - The authentication ID of the session that joined
- `authrole` | `string` - The authentication role of the session that joined
- `authmethod` | `string` - The authentication method that was used for authentication the session that joined
- `authprovider` | `string` - The provider that performed the authentication of the session that joined
- `transport` | `dict` - Optional, implementation defined information about the WAMP transport the joined session is running over.

See **Authentication** for a description of the `authid`, `authrole`, `authmethod` and `authprovider` properties.

10.1.1.2. `wamp.session.on_leave`

Fired when a session leaves a realm on the router or is disconnected. The event payload consists of three positional arguments:

- `session` | `id` - The session ID of the session that left
- `authid` | `string` - The authentication ID of the session that left
- `authrole` | `string` - The authentication role of the session that left

10.1.2. Procedures

A client can actively retrieve information about sessions, or forcefully close sessions, via the following meta-procedures:

- `wamp.session.count`: Obtains the number of sessions currently attached to the realm.
- `wamp.session.list`: Retrieves a list of the session IDs for all sessions currently attached to the realm.

- `wamp.session.get`: Retrieves information on a specific session.
- `wamp.session.kill`: Kill a single session identified by session ID.
- `wamp.session.kill_by_authid`: Kill all currently connected sessions that have the specified authid.
- `wamp.session.kill_by_authrole`: Kill all currently connected sessions that have the specified authrole.
- `wamp.session.kill_all`: Kill all currently connected sessions in the caller's realm.

Session meta procedures MUST be registered by the *Router* on the same realm as the WAMP session about which information is retrieved.

10.1.2.1. `wamp.session.count`

Obtains the number of sessions currently attached to the realm.

Positional arguments

1. `filter_authroles` | `list[string]` - Optional filter: if provided, only count sessions with an authrole from this list.

Positional results

1. `count` | `int` - The number of sessions currently attached to the realm.

10.1.2.2. `wamp.session.list`

Retrieves a list of the session IDs for all sessions currently attached to the realm.

Positional arguments

1. `filter_authroles` | `list[string]` - Optional filter: if provided, only count sessions with an authrole from this list.

Positional results

1. `session_ids` | `list` - List of WAMP session IDs (order undefined).

10.1.2.3. `wamp.session.get`

Retrieves information on a specific session.

Positional arguments

1. `session` | `id` - The session ID of the session to retrieve details for.

Positional results

1. `details` | `dict` - Information on a particular session:
 - `session` | `id` - The session ID of the session that joined
 - `authid` | `string` - The authentication ID of the session that joined

- `authrole`|string - The authentication role of the session that joined
- `authmethod`|string - The authentication method that was used for authentication the session that joined
- `authprovider`|string- The provider that performed the authentication of the session that joined
- `transport`|dict - Optional, implementation defined information about the WAMP transport the joined session is running over.

See **Authentication** for a description of the `authid`, `authrole`, `authmethod` and `authprovider` properties.

Errors

- `wamp.error.no_such_session` - No session with the given ID exists on the router.

10.1.2.4. `wamp.session.kill`

Kill a single session identified by session ID.

The caller of this meta procedure may only specify session IDs other than its own session. Specifying the caller's own session will result in a `wamp.error.no_such_session` since no *other* session with that ID exists.

The keyword arguments are optional, and if not provided the reason defaults to `wamp.close.normal` and the message is omitted from the GOODBYE sent to the closed session.

Positional arguments

1. `session`|id - The session ID of the session to close.

Keyword arguments

1. `reason`|uri - reason for closing session, sent to client in GOODBYE.Reason.
2. `message`|string - additional information sent to client in GOODBYE.Details under the key "message".

Errors

- `wamp.error.no_such_session` - No session with the given ID exists on the router.
- `wamp.error.invalid_uri` - A reason keyword argument has a value that is not a valid non-empty URI.

10.1.2.5. `wamp.session.kill_by_authid`

Kill all currently connected sessions that have the specified `authid`.

If the caller's own session has the specified authid, the caller's session is excluded from the closed sessions.

The keyword arguments are optional, and if not provided the reason defaults to `wamp.close.normal` and the message is omitted from the GOODBYE sent to the closed session.

Positional arguments

1. `authid|string` - The authentication ID identifying sessions to close.

Keyword arguments

1. `reason|uri` - reason for closing sessions, sent to clients in `GOODBYE.Reason`
2. `message|string` - additional information sent to clients in `GOODBYE.Details` under the key "message".

Positional results

1. `sessions|list` - The list of WAMP session IDs of session that were killed.

Errors

- `wamp.error.invalid_uri` - A reason keyword argument has a value that is not a valid non-empty URI.

10.1.2.6. `wamp.session.kill_by_authrole`

Kill all currently connected sessions that have the specified authrole.

If the caller's own session has the specified authrole, the caller's session is excluded from the closed sessions.

The keyword arguments are optional, and if not provided the reason defaults to `wamp.close.normal` and the message is omitted from the GOODBYE sent to the closed session.

Positional arguments

1. `authrole|string` - The authentication role identifying sessions to close.

Keyword arguments

1. `reason|uri` - reason for closing sessions, sent to clients in `GOODBYE.Reason`
2. `message|string` - additional information sent to clients in `GOODBYE.Details` under the key "message".

Positional results

1. `count|int` - The number of sessions closed by this meta procedure.

Errors

- `wamp.error.invalid_uri` - A reason keyword argument has a value that is not a valid non-empty URI.

10.1.2.7. `wamp.session.kill_all`

Kill all currently connected sessions in the caller's realm.

The caller's own session is excluded from the closed sessions. Closing all sessions in the realm will not generate session meta events or testament events, since no subscribers would remain to receive these events.

The keyword arguments are optional, and if not provided the reason defaults to `wamp.close.normal` and the message is omitted from the GOODBYE sent to the closed session.

Keyword arguments

1. `reason|uri` - reason for closing sessions, sent to clients in `GOODBYE.Reason`
2. `message|string` - additional information sent to clients in `GOODBYE.Details` under the key "message".

Positional results

1. `count|int` - The number of sessions closed by this meta procedure.

Errors

- `wamp.error.invalid_uri` - A reason keyword argument has a value that is not a valid non-empty URI.

10.2. Registration Meta API

Registration Meta Events are fired when registrations are first created, when *Callees* are attached (removed) to (from) a registration, and when registrations are finally destroyed.

Furthermore, WAMP allows actively retrieving information about registrations via **Registration Meta Procedures**.

Meta-events are created by the router itself. This means that the events as well as the data received when calling a meta-procedure can be accorded the same trust level as the router.

Note that an implementation that only supports a *Broker* or *Dealer* role, not both at the same time, essentially cannot offer the **Registration Meta API**, as it requires both roles to support this feature.

The following sections contain an informal, easy to digest description of the WAMP procedures and topics available in (this part of) the WAMP Meta API. A formal definition of the WAMP Meta API in terms of available WAMP procedures and topics including precise and complete type definitions of the application payloads, that is procedure arguments and results or event payloads is contained in:

- Compiled Binary Schema: <WAMP API Catalog>/schema/wamp-meta.bfbs
- FlatBuffers Schema Source: <WAMP API Catalog>/src/wamp-meta.fbs

which uses FlatBuffers IDL to describe the API. The method of using FlatBuffers IDL and type definitions to formally define WAMP procedures and topics is detailed in section [WAMP IDL](#).

Feature Announcement

Support for this feature **MUST** be announced by a *Dealers* (role := "dealer") via:

```
HELLO.Details.roles.<role>.features.  
  registration_meta_api | bool := true
```

Here is a WELCOME message from a *Router* with support for both the *Broker* and *Dealer* role, and with support for **Registration Meta API**:

```
[  
  2,  
  4580268554656113,  
  {  
    "authid": "OL3AeppwDLXiAAPbqm9IVhnw",  
    "authrole": "anonymous",  
    "authmethod": "anonymous",  
    "roles": {  
      "broker": {  
        "features": {  
        }  
      },  
      "dealer": {  
        "features": {  
          "registration_meta_api": true  
        }  
      }  
    }  
  }  
]
```

10.2.1. Events

A client can subscribe to the following registration meta-events, which cover the lifecycle of a registration:

- `wamp.registration.on_create`: Fired when a registration is created through a registration request for a URI which was previously without a registration.

- `wamp.registration.on_register`: Fired when a *Callee* session is added to a registration.
- `wamp.registration.on_unregister`: Fired when a *Callee* session is removed from a registration.
- `wamp.registration.on_delete`: Fired when a registration is deleted after the last *Callee* session attached to it has been removed.

A `wamp.registration.on_register` event MUST be fired subsequent to a `wamp.registration.on_create` event, since the first registration results in both the creation of the registration and the addition of a session.

Similarly, the `wamp.registration.on_delete` event MUST be preceded by a `wamp.registration.on_unregister` event.

Registration Meta Events MUST be dispatched by the router to the same realm as the WAMP session which triggered the event.

10.2.1.1. `wamp.registration.on_create`

Fired when a registration is created through a registration request for a URI which was previously without a registration. The event payload consists of positional arguments:

- `session|id`: The session ID performing the registration request.
- `RegistrationDetails|dict`: Information on the created registration.

Object Schemas

```
RegistrationDetails :=  
{  
  "id": registration|id,  
  "created": time_created|iso_8601_string,  
  "uri": procedure|uri,  
  "match": match_policy|string,  
  "invoke": invocation_policy|string  
}
```

See [Pattern-based Registrations](#) for a description of `match_policy`.

NOTE: `invocation_policy` IS NOT YET DESCRIBED IN THE ADVANCED SPEC

10.2.1.2. `wamp.registration.on_register`

Fired when a session is added to a registration. The event payload consists of positional arguments:

- `session|id`: The ID of the session being added to a registration.
- `registration|id`: The ID of the registration to which a session is being added.

10.2.1.3. **wamp.registration.on_unregister**

Fired when a session is removed from a subscription. The event payload consists of positional arguments:

- `session|id`: The ID of the session being removed from a registration.
- `registration|id`: The ID of the registration from which a session is being removed.

10.2.1.4. **wamp.registration.on_delete**

Fired when a registration is deleted after the last session attached to it has been removed. The event payload consists of positional arguments:

- `session|id`: The ID of the last session being removed from a registration.
- `registration|id`: The ID of the registration being deleted.

10.2.2. **Procedures**

A client can actively retrieve information about registrations via the following meta-procedures:

- `wamp.registration.list`: Retrieves registration IDs listed according to match policies.
- `wamp.registration.lookup`: Obtains the registration (if any) managing a procedure, according to some match policy.
- `wamp.registration.match`: Obtains the registration best matching a given procedure URI.
- `wamp.registration.get`: Retrieves information on a particular registration.
- `wamp.registration.list_callees`: Retrieves a list of session IDs for sessions currently attached to the registration.
- `wamp.registration.count_callees`: Obtains the number of sessions currently attached to the registration.

10.2.2.1. **wamp.registration.list**

Retrieves registration IDs listed according to match policies.

Arguments

- None

Results

- `RegistrationLists|dict`: A dictionary with a list of registration IDs for each match policy.

Object Schemas

```
RegistrationLists :=  
{  
  "exact": registration_ids | list,  
  "prefix": registration_ids | list,  
  "wildcard": registration_ids | list  
}
```

See [Pattern-based Registrations](#) for a description of match policies.

10.2.2.2. **wamp.registration.lookup**

Obtains the registration (if any) managing a procedure, according to some match policy.

Arguments

- procedure | uri: The procedure to lookup the registration for.
- (Optional) options | dict: Same options as when registering a procedure.

Results

- (Nullable) registration | id: The ID of the registration managing the procedure, if found, or null.

10.2.2.3. **wamp.registration.match**

Obtains the registration best matching a given procedure URI.

Arguments

- procedure | uri: The procedure URI to match

Results

- (Nullable) registration | id: The ID of best matching registration, or null.

10.2.2.4. **wamp.registration.get**

Retrieves information on a particular registration.

Arguments

- registration | id: The ID of the registration to retrieve.

Results

- RegistrationDetails | dict: Details on the registration.

Error URIs

- wamp.error.no_such_registration: No registration with the given ID exists on the router.

Object Schemas

```
RegistrationDetails :=  
{  
  "id": registration | id,  
  "created": time_created | iso_8601_string,  
  "uri": procedure | uri,  
  "match": match_policy | string,  
  "invoke": invocation_policy | string  
}
```

See [Pattern-based Registrations](#) for a description of match policies.

NOTE: invocation_policy IS NOT YET DESCRIBED IN THE ADVANCED SPEC

10.2.2.5. wamp.registration.list_callees

Retrieves a list of session IDs for sessions currently attached to the registration.

Arguments

- registration | id: The ID of the registration to get callees for.

Results

- callee_ids | list: A list of WAMP session IDs of callees currently attached to the registration.

Error URIs

- wamp.error.no_such_registration: No registration with the given ID exists on the router.

10.2.2.6. wamp.registration.count_callees

Obtains the number of sessions currently attached to a registration.

Arguments

- registration | id: The ID of the registration to get the number of callees for.

Results

- count | int: The number of callees currently attached to a registration.

Error URIs

- wamp.error.no_such_registration: No registration with the given ID exists on the router.

10.3. Subscriptions Meta API

Within an application, it may be desirable for a publisher to know whether a publication to a specific topic currently makes sense, i.e. whether there are any subscribers who would receive an event based on the publication. It may also be desirable to keep a current count of subscribers to a topic to then be able to filter out any subscribers who are not supposed to receive an event.

Subscription *meta-events* are fired when topics are first created, when clients subscribe/unsubscribe to them, and when topics are deleted. WAMP allows retrieving information about subscriptions via subscription *meta-procedures*.

Support for this feature **MUST** be announced by Brokers via

```
HELLO.Details.roles.broker.features.subscription_meta_api |
  bool := true
```

Meta-events are created by the router itself. This means that the events as well as the data received when calling a meta-procedure can be accorded the same trust level as the router.

The following sections contain an informal, easy to digest description of the WAMP procedures and topics available in (this part of) the WAMP Meta API. A formal definition of the WAMP Meta API in terms of available WAMP procedures and topics including precise and complete type definitions of the application payloads, that is procedure arguments and results or event payloads is contained in

- Compiled Binary Schema: <WAMP API Catalog>/schema/wamp-meta.bfbs
- FlatBuffers Schema Source: <WAMP API Catalog>/src/wamp-meta.fbs

which uses FlatBuffers IDL to describe the API. The method of using FlatBuffers IDL and type definitions to formally define WAMP procedures and topics is detailed in section [WAMP IDL](#).

Feature Announcement

Support for this feature **MUST** be announced by a *Brokers* (role := "nroker") via:

```
HELLO.Details.roles.<role>.features.
  subscription_meta_api | bool := true
```

Here is a WELCOME message from a *Router* with support for both the *Broker* and *Dealer* role, and with support for **Subscription Meta API**:

```
[
  2,
  4580268554656113,
  {
    "authid": "OL3AeppwDLXiAAPbqm9IVhnw",
    "authrole": "anonymous",
    "authmethod": "anonymous",
    "roles": {
      "broker": {
        "features": {
          "subscription_meta_api": true
        }
      },
      "dealer": {
        "features": {
        }
      }
    }
  }
]
```

10.3.1. Events

A client can subscribe to the following session meta-events, which cover the lifecycle of a subscription:

- `wamp.subscription.on_create`: Fired when a subscription is created through a subscription request for a topic which was previously without subscribers.
- `wamp.subscription.on_subscribe`: Fired when a session is added to a subscription.
- `wamp.subscription.on_unsubscribe`: Fired when a session is removed from a subscription.
- `wamp.subscription.on_delete`: Fired when a subscription is deleted after the last session attached to it has been removed.

A `wamp.subscription.on_subscribe` event **MUST** always be fired subsequent to a `wamp.subscription.on_create` event, since the first subscribe results in both the creation of the subscription and the addition of a session. Similarly, the `wamp.subscription.on_delete` event **MUST** always be preceded by a `wamp.subscription.on_unsubscribe` event.

The WAMP subscription meta events shall be dispatched by the router to the same realm as the WAMP session which triggered the event.

10.3.1.1. `wamp.subscription.on_create`

Fired when a subscription is created through a subscription request for a topic which was previously without subscribers. The event payload consists of positional arguments:

- `session|id`: ID of the session performing the subscription request.
- `SubscriptionDetails|dict`: Information on the created subscription.

Object Schemas

```
SubscriptionDetails :=  
{  
  "id": subscription | id,  
  "created": time_created | iso_8601_string,  
  "uri": topic | uri,  
  "match": match_policy | string  
}
```

See [Pattern-based Subscriptions](#) for a description of match_policy.

10.3.1.2. wamp.subscription.on_subscribe

Fired when a session is added to a subscription. The event payload consists of positional arguments:

- session | id: ID of the session being added to a subscription.
- subscription | id: ID of the subscription to which the session is being added.

10.3.1.3. wamp.subscription.on_unsubscribe

Fired when a session is removed from a subscription. The event payload consists of positional arguments:

- session | id: ID of the session being removed from a subscription.
- subscription | id: ID of the subscription from which the session is being removed.

10.3.1.4. wamp.subscription.on_delete

Fired when a subscription is deleted after the last session attached to it has been removed. The event payload consists of positional arguments:

- session | id: ID of the last session being removed from a subscription.
- subscription | id: ID of the subscription being deleted.

10.3.2. Procedures

A client can actively retrieve information about subscriptions via the following meta-procedures:

- wamp.subscription.list: Retrieves subscription IDs listed according to match policies.
- wamp.subscription.lookup: Obtains the subscription (if any) managing a topic, according to some match policy.
- wamp.subscription.match: Retrieves a list of IDs of subscriptions matching a topic URI, irrespective of match policy.
- wamp.subscription.get: Retrieves information on a particular subscription.
- wamp.subscription.list_subscribers: Retrieves a list of session IDs for sessions currently attached to the subscription.
- wamp.subscription.count_subscribers: Obtains the number of sessions currently attached to the subscription.

10.3.2.1. **wamp.subscription.list**

Retrieves subscription IDs listed according to match policies.

Arguments - None

Results

The result consists of one positional argument:

- `SubscriptionLists` | dict: A dictionary with a list of subscription IDs for each match policy.

Object Schemas

```
SubscriptionLists :=  
{  
  "exact": subscription_ids | list,  
  "prefix": subscription_ids | list,  
  "wildcard": subscription_ids | list  
}
```

See [Pattern-based Subscriptions](#) for information on match policies.

10.3.2.2. **wamp.subscription.lookup**

Obtains the subscription (if any) managing a topic, according to some match policy.

Arguments

- `topic` | uri: The URI of the topic.
- (Optional) `options` | dict: Same options as when subscribing to a topic.

Results

The result consists of one positional argument:

- (Nullable) `subscription` | id: The ID of the subscription managing the topic, if found, or null.

10.3.2.3. **wamp.subscription.match**

Retrieves a list of IDs of subscriptions matching a topic URI, irrespective of match policy.

Arguments

- `topic` | uri: The topic to match.

Results

The result consists of positional arguments:

- (Nullable) `subscription_ids` | list: A list of all matching subscription IDs, or null.

10.3.2.4. **wamp.subscription.get**

Retrieves information on a particular subscription.

Arguments

- `subscription|id`: The ID of the subscription to retrieve.

Results

The result consists of one positional argument:

- `SubscriptionDetails|dict`: Details on the subscription.

Error URIs

- `wamp.error.no_such_subscription`: No subscription with the given ID exists on the router.

Object Schemas

```
SubscriptionDetails :=  
{  
  "id": subscription|id,  
  "created": time_created|iso_8601_string,  
  "uri": topic|uri,  
  "match": match_policy|string  
}
```

See [Pattern-based Subscriptions](#) for information on match policies.

10.3.2.5. **wamp.subscription.list_subscribers**

Retrieves a list of session IDs for sessions currently attached to the subscription.

Arguments - `subscription|id`: The ID of the subscription to get subscribers for.

Results

The result consists of positional arguments:

- `subscribers_ids|list`: A list of WAMP session IDs of subscribers currently attached to the subscription.

Error URIs

- `wamp.error.no_such_subscription`: No subscription with the given ID exists on the router.

10.3.2.6. **wamp.subscription.count_subscribers**

Obtains the number of sessions currently attached to a subscription.

Arguments

- `subscription|id`: The ID of the subscription to get the number of subscribers for.

Results

The result consists of one positional argument:

- `count|int`: The number of sessions currently attached to a subscription.

Error URIs

- `wamp.error.no_such_subscription`: No subscription with the given ID exists on the router.

11. Advanced RPC

11.1. Progressive Call Results

A procedure implemented by a *Callee* and registered at a *Dealer* may produce progressive results. Progressive results can e.g. be used to return partial results for long-running operations, or to chunk the transmission of larger results sets.

Feature Announcement

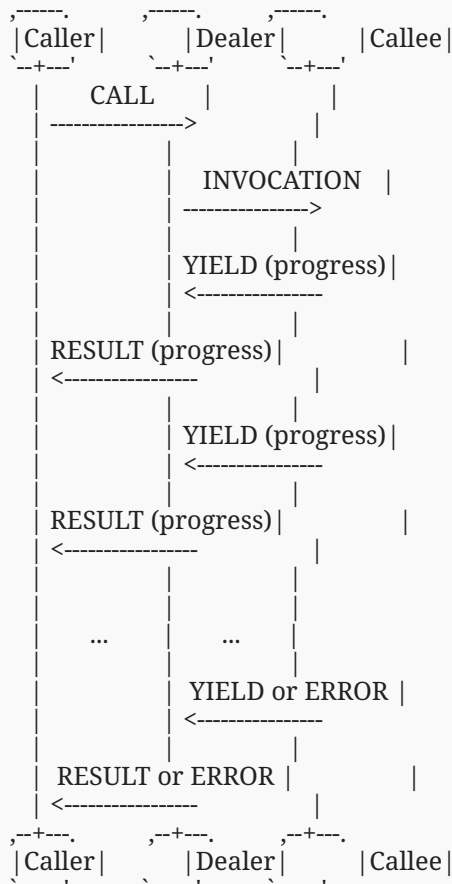
Support for this advanced feature MUST be announced by *Callers* (role := "caller"), *Callees* (role := "callee") and *Dealers* (role := "dealer") via

```
HELLO.Details.roles.<role>.features.  
  progressive_call_results|bool := true
```

Additionally, *Callees* and *Dealers* MUST support Call Canceling, which is required for canceling progressive results if the original *Caller* leaves the realm. If a *Callee* supports Progressive Call Results, but not Call Canceling, then the *Dealer* disregards the *Callees* Progressive Call Results feature.

Message Flow

The message flow for progressive results involves:



A *Caller* indicates its willingness to receive progressive results by setting

```
CALL.Options.receive_progress | bool := true
```

Example. Caller-to-Dealer CALL

```
[
  48,
  77133,
  {
    "receive_progress": true
  },
  "com.myapp.compute_revenue",
  [2010, 2011, 2012]
]
```

If the *Callee* supports progressive calls, the *Dealer* will forward the *Caller's* willingness to receive progressive results by setting

```
INVOCATION.Details.receive_progress|bool := true
```

Example. Dealer-to-Callee INVOCATION

```
[
  68,
  87683,
  324,
  {
    "receive_progress": true
  },
  [2010, 2011, 2012]
]
```

An endpoint implementing the procedure produces progressive results by sending YIELD messages to the *Dealer* with

```
YIELD.Options.progress|bool := true
```

Example. Callee-to-Dealer progressive YIELDS

```
[
  70,
  87683,
  {
    "progress": true
  },
  ["Y2010", 120]
]
```

```
[
  70,
  87683,
  {
    "progress": true
  },
  ["Y2011", 205]
]
```

Upon receiving an YIELD message from a *Callee* with YIELD.Options.progress == true (for a call that is still ongoing), the *Dealer* will **immediately** send a RESULT message to the original *Caller* with

```
RESULT.Details.progress|bool := true
```

Example. Dealer-to-Caller progressive RESULTS


```
[
  50,
  77133,
  {
    "progress": true
  },
  ["Y2010", 120]
]
```

```
[
  50,
  77133,
  {
    "progress": true
  },
  ["Y2011", 205]
]
```

and so on...

An invocation *MUST always* end in either a *normal* RESULT or ERROR message being sent by the *Callee* and received by the *Dealer*.

Example. Callee-to-Dealer final YIELD

```
[
  70,
  87683,
  {},
  ["Total", 490]
]
```

Example. Callee-to-Dealer final ERROR

```
[
  8,
  68,
  87683,
  {},
  "com.myapp.invalid_revenue_year",
  [1830]
]
```

A call *MUST always* end in either a *normal* RESULT or ERROR message being sent by the *Dealer* and received by the *Caller*.

Example. Dealer-to-Caller final RESULT

```
[
  50,
  77133,
  {},
  ["Total", 490]
]
```

Example. Dealer-to-Caller final ERROR

```
[
  8,
  68,
  77133,
  {},
  "com.myapp.invalid_revenue_year",
  [1830]
]
```

In other words: YIELD with `YIELD.Options.progress == true` and RESULT with `RESULT.Details.progress == true` messages may only be sent *during* a call or invocation is still ongoing.

The final YIELD and final RESULT may also be empty, e.g. when all actual results have already been transmitted in progressive result messages.

Example. Callee-to-Dealer YIELDS

```
[70, 87683, {"progress": true}, ["Y2010", 120]]
[70, 87683, {"progress": true}, ["Y2011", 205]]
...
[70, 87683, {"progress": true}, ["Total", 490]]
[70, 87683, {}]
```

Example. Dealer-to-Caller RESULTS

```
[50, 77133, {"progress": true}, ["Y2010", 120]]
[50, 77133, {"progress": true}, ["Y2011", 205]]
...
[50, 77133, {"progress": true}, ["Total", 490]]
[50, 77133, {}]
```

The progressive YIELD and progressive RESULT may also be empty, e.g. when those messages are only used to signal that the procedure is still running and working, and the actual result is completely delivered in the final YIELD and RESULT:

Example. Callee-to-Dealer YIELDS

```
[70, 87683, {"progress": true}]
[70, 87683, {"progress": true}]
...
[70, 87683, {}, [{"Y2010", 120}, {"Y2011", 205}, ...,
  ["Total", 490]]]
```

Example. Dealer-to-Caller RESULTS

```
[50, 77133, {"progress": true}]
[50, 77133, {"progress": true}]
...
[50, 77133, {}, [{"Y2010", 120}, {"Y2011", 205}, ...,
  ["Total", 490]]]
```

Note that intermediate, progressive results and/or the final result MAY have different structure. The WAMP peer implementation is responsible for mapping everything into a form suitable for consumption in the host language.

Example. Callee-to-Dealer YIELDS

```
[70, 87683, {"progress": true}, ["partial 1", 10]]
[70, 87683, {"progress": true}, [], {"foo": 10,
  "bar": "partial 1"}]
...
[70, 87683, {}, [1, 2, 3], {"moo": "hello"}]
```

Example. Dealer-to-Caller RESULTS

```
[50, 77133, {"progress": true}, ["partial 1", 10]]
[50, 77133, {"progress": true}, [], {"foo": 10,
  "bar": "partial 1"}]
...
[50, 77133, {}, [1, 2, 3], {"moo": "hello"}]
```

Even if a *Caller* has indicated its expectation to receive progressive results by setting `CALL.Options.receive_progress|bool := true`, a *Callee* is **not required** to produce progressive results. `CALL.Options.receive_progress` and `INVOCATION.Details.receive_progress` are simply indications that the *Caller* is prepared to process progressive results, should there be any produced. In other words, *Callees* are free to ignore such `receive_progress` hints at any time.

Progressive Call Result Cancellation

Upon receiving a YIELD message from a *Callee* with `YIELD.Options.progress == true` (for a call that is still ongoing), if the original *Caller* is no longer available (has left the realm), then the *Dealer* will send an INTERRUPT to the *Callee*. The INTERRUPT will have `Options.mode` set to "killnowait" to indicate to the client that no response should be sent to the INTERRUPT. This INTERRUPT is only sent in response to a progressive YIELD (`Details.progress == true`), and is not sent in response to a normal or final YIELD.

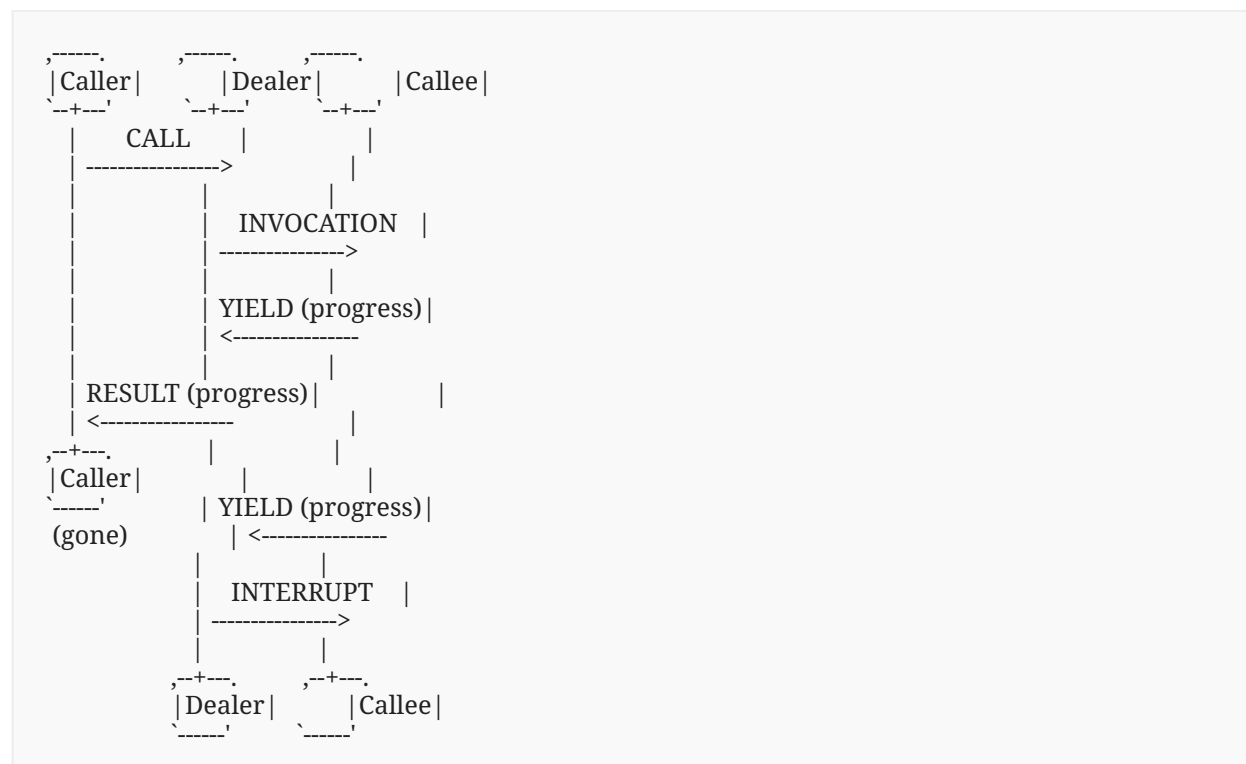
```
[INTERRUPT, INVOCATION.Request | id, Options | dict]
```

Options:

```
INTERRUPT.Options.mode | string == "killnowait"
```

Progressive call result cancellation closes an important safety gap: In cases where progressive results are used to stream data to *Callers*, and network connectivity is unreliable, *Callers* may often get disconnected in the middle of receiving progressive results. Recurring connect, call, disconnect cycles can quickly build up *Callees* streaming results to dead *Callers*. This can overload the router and further degrade network connectivity.

The message flow for progressive results cancellation involves:



Note: Any ERROR returned by the *Callee*, in response to the INTERRUPT, is ignored (same as in call canceling when mode="killnowait"). So, it is not necessary for the *Callee* to send an ERROR message.

Ignoring Requests for Progressive Call Results

A *Callee* that does not support progressive results SHOULD ignore any INVOCATION.Details.receive_progress flag.

A *Callee* that supports progressive results, but does not support call canceling is considered by the *Dealer* to not support progressive results.

Timeouts

When the *Call Timeouts* feature is used in combination with Progressive Call Results, the CALL.Options.timeout|integer option shall represent the time limit between the initial call and the first result, and between results thereafter.

For Dealer-initiated timeouts, this corresponds to - the time between receipt of the CALL message and receipt of the first YIELD message, and, - the time between received YIELD messages thereafter.

For Callee-initiated timeouts, this corresponds to - the time between receipt of the INVOCATION message and acquisition of the first result, and, - the time between acquisition of successive results thereafter.

Note that for progressive results, the timeout value does *not* correspond to the duration of the complete call from initiation to the final result. The rationale for this is that it would be unfeasible to compute a reasonable timeout value for a call having a non-deterministic number of progressive results.

11.2. Progressive Calls

A *Caller* may issue a progressive call. This can be useful in a few cases:

- Payload is too big to send it whole in one request, e.g., uploading a file.
- Long-term data transfer that needs to be consumed early, such as a media stream.
- RPC is called too often and overall processing can be optimized: avoid the need to generate a new id for requests, initiate data structures for a new call, etc.

In such cases, a procedure implemented by a *Callee* and registered at a *Dealer* may be made to receive progressive calls, where the *Callee* waits after receiving the entire set of payload chunks before sending the result.

Feature Announcement

Support for this advanced feature MUST be announced by *Callers* (role := "caller"), *Callees* (role := "callee") and *Dealers* (role := "dealer") via

```
HELLO.Details.roles.<role>.features.progressive_calls|bool := true
```

Progressive Calls can work only if all three peers support and announce this feature. In addition, *Callees* MUST announce support of the *Call Cancelling* feature via

```
HELLO.Details.roles.callee.features.call_cancelling|bool := true
```

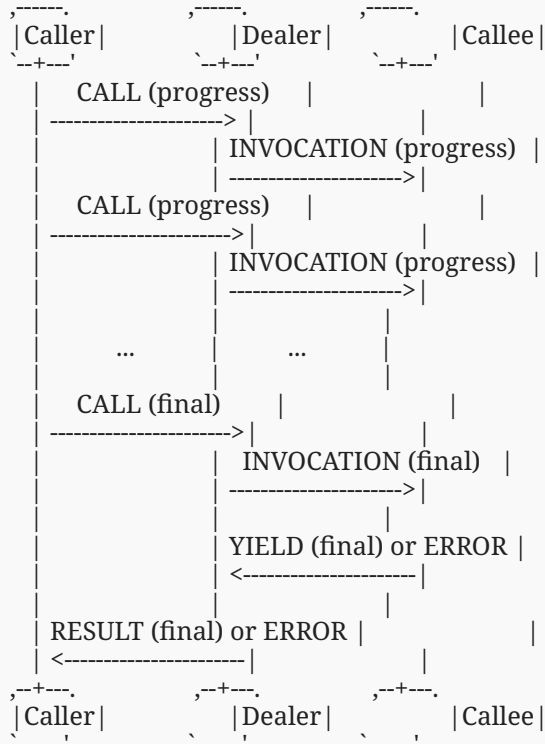
The following cases, where a *Caller* sends a CALL message with `progress := true`, MUST be treated as *protocol errors* with the underlying WAMP sessions being aborted:

- The *Caller* did not announce the progressive calls feature during the HELLO handshake.
- The *Dealer* did not announce the progressive calls feature during the HELLO handshake.

Otherwise, in cases where the *Caller* sends a CALL message with `progress := true` but the *Callee* does not support progressive calls or call cancelling, the call MUST be treated as an *application error* with the *Dealer* responding to the *Caller* with the `wamp.error.feature_not_supported` error message.

Message Flow

The message flow for a progressive call when a *Callee* waits for all chunks before processing and sending a single result:



As a progressive call chunks are part of the same overall call, the *Caller* must send the same `Request|id` for every `CALL` and the *Dealer* must also use the same `Request|id` with every `INVOCATION` to the *Callee*.

A *Caller* indicates its willingness to issue a progressive call by setting

```
CALL.Options.progress|bool := true
```

Example. Caller-to-Dealer `CALL`

```
[
  48,
  77245,
  {
    "progress": true
  },
  "com.myapp.get_country_by_coords",
  [50.450001, 30.523333]
]
```

If the *Callee* supports progressive calls, the *Dealer* shall forward the *Caller*'s willingness to send progressive calls by setting

```
INVOCATION.Details.progress | bool := true
```

Example. Dealer-to-Callee INVOCATION

```
[
  68,
  35224,
  379,
  {
    "progress": true
  },
  [50.450001, 30.523333]
]
```

A call invocation MUST *always* end in a *normal* CALL without the "progress": true option, or explicitly set "progress": false which is the default.

Progressive Calls and Shared Registration

RPCs can have a multiple registrations (see Shared Registration feature) with different <invocation_policies>. In this case, progressive CALL messages can be routed to different *Callees*, which can lead to unexpected results. To bind INVOCATION messages to the same *Callee*, the *Caller* can specify the sticky option during CALL

```
CALL.Options.sticky | bool := true
```

In this case, the *Dealer* must make a first INVOCATION based on <invocation_policy> and then route all subsequent progressive calls to the same *Callee*.

If binding all ongoing progressive calls to the same *Callee* is not required, the *Caller* can set the sticky option to false.

If CALL.Options.sticky is not specified, it is treated like true, so all progressive calls go to the same *Callee*.

Progressive Call Cancellation

If the original *Caller* is no longer available for some reason (has left the realm), then the *Dealer* shall send an INTERRUPT to the *Callee*. The INTERRUPT MUST have Options.mode set to "killnowait" to indicate to the client that no response should be sent to the INTERRUPT.

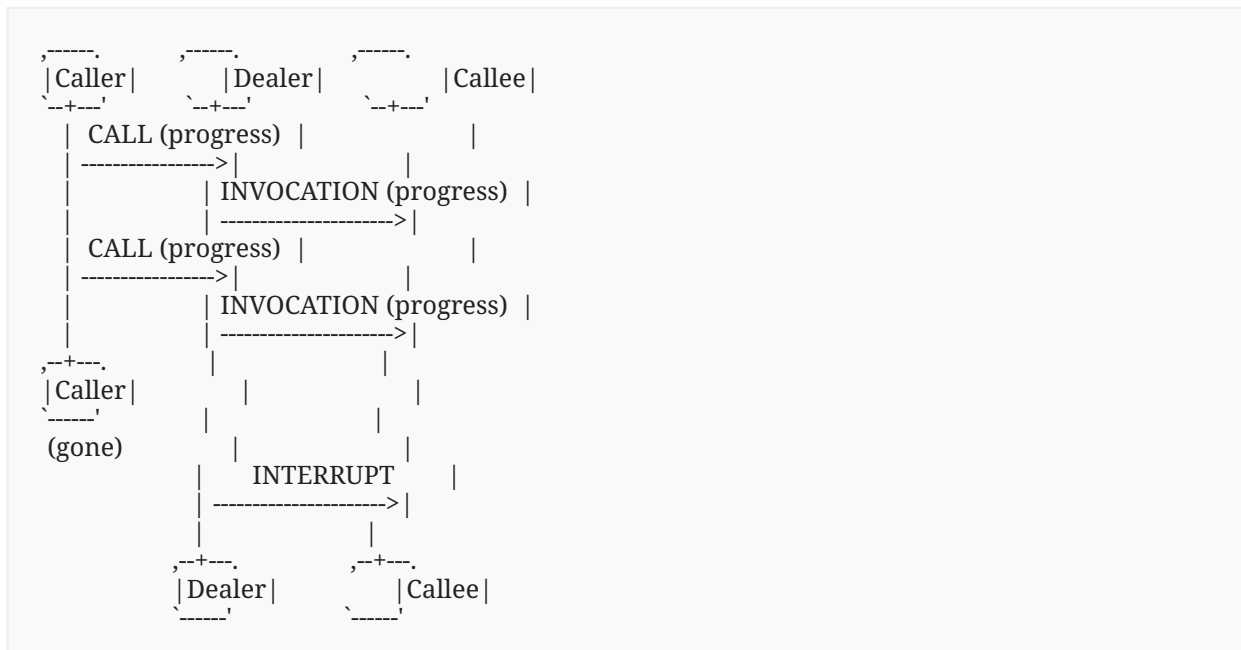
```
[INTERRUPT, INVOCATION.Request | id, Options | dict]
```

Options:


```
INTERRUPT.Options.mode|string=="killnowait"
```

Progressive call cancellation, like in progressive calls, closes an important safety gap: In cases where progressive calls are used to stream data from a *Caller*, and network connectivity is unreliable, the *Caller* may often get disconnected in the middle of sending progressive data. This can lead to unneeded memory consumption for the *Dealer* and *Callee*, due to the need to store temporary metadata about ongoing calls.

The message flow for cancelling progressive calls involves:



Note: Any **ERROR** returned by the *Callee*, in response to an **INTERRUPT**, is ignored (same as in regular call canceling when `mode="killnowait"`). It is therefore not necessary for the *Callee* to send an **ERROR** message.

Ignoring Progressive Call Requests

Unlike some other advanced features, a *Callee* cannot be unaware of progressive call requests. Therefore, if a *Callee* doesn't support this feature, the *Dealer* **MUST** respond to the *Caller* with a `wamp.error.feature_not_supported` error message.

A *Callee* that supports progressive calls, but does not support call canceling, shall be considered by the *Dealer* as not supporting progressive calls.

Progressive Calls with Progressive Call Results

Progressive calls may be used in conjunction with *Progressive Call Results* if the *Caller*, *Dealer*, and *Callee* all support both features. This allows the *Callee* to start sending partial results back to the *Caller* after receiving one or more initial payload chunks. Efficient two-way streams between a *Caller* and *Callee* can be implemented this way.

The following message flow illustrates a progressive call when a *Callee* starts sending progressive call results immediately. Note that YIELD messages don't need to be matched with CALL/INVOCATION messages. For example, the *caller* can send a few CALL messages before starting to receive RESULT messages; they do not need to be matched pairs.



Because they are part of the same call operation, the request ID is the same in all CALL, INVOCATION, YIELD, and ERROR messages in the above exchange.

Freezing of Options in Progressive Calls

Except for progress, items in the Options dictionary of the **initiating** progressive CALL shall be effective for the entirety of the progressive call request. Only the progress option shall be considered by the *Dealer* in subsequent progressive calls (within the same overall request). Except for progress, items in the Details dictionary of corresponding INVOCATION messages shall be based on the initiating progressive CALL only.

For example, if `disclose_me=true` was specified in the initiating progressive call, all subsequent progressive calls (within the same request) shall be considered by the *Dealer* to implicitly have `disclose_me=true` as well. That is, all INVOCATION messages associated with the overall request shall contain caller identify information.

Note that any option (besides progress) can be omitted altogether in subsequent progressive calls. Not having to repeat (and not being able to change) options is more in tune with the concept of a media stream where options are set up initially, and the source (*Caller*) only needs to keep uploading more data thereafter.

For reference, here is a list of options that are frozen upon the initial progressive call:

- `CALL.Options.disclose_me` | bool
- `CALL.Options.ppt_cipher` | string
- `CALL.Options.ppt_keyid` | string
- `CALL.Options.ppt_scheme` | string
- `CALL.Options.ppt_serializer` | string
- `CALL.Options.receive_progress` | bool
- `CALL.Options.rkey`
- `CALL.Options.runmode` | string
- `CALL.Options.sticky` | bool
- `CALL.Options.timeout` | integer

11.3. Call Timeouts

The Call Timeouts feature allows for **automatic** cancellation of a remote procedure call by the *Dealer* or *Callee* after a specified time duration.

A *Caller* specifies a timeout by providing

```
CALL.Options.timeout | integer
```

in milliseconds. Automatic call timeouts are deactivated if there is no timeout option, or if its value is 0.

Dealer-Initiated Timeouts

If the *Callee* does not support Call Timeouts, a *Dealer* supporting this feature MUST start a timeout timer upon receiving a CALL message with a timeout option. The message flow for call timeouts is identical to Call Canceling, except that there is no CANCEL message that originates from the *Caller*. The cancellation mode is implicitly killnowait if the *Callee* supports call cancellation, otherwise the cancellation mode is skip.

The error message that is returned to the *Caller* MUST use wamp.error.timeout as the reason URI.

Callee-Initiated Timeouts

If the *Callee* supports Call Timeouts, the *Dealer* MAY propagate the CALL.Options.timeout|integer option via the INVOCATION message and allow the *Callee* to handle the timeout logic. If the operation times out, the *Callee* MUST return an ERROR message with wamp.error.timeout as the reason URI.

The decision by *Dealers* to delegate timeouts to *Callees* supporting this feature MAY be determined by router configuration.

Caller-Initiated Timeouts

Callers may run their own timeout timer and send a CANCEL message upon timeout. This is permitted if the *Dealer* supports Call Canceling and is not considered to be a usage of the Call Timeouts feature.

Feature Announcement

Support for this feature MUST be announced by *Dealers* (role := "dealer") and MAY be announced by *Callees* (role := "callee") via

```
HELLO.Details.roles.<role>.features.call_timeout|bool := true
```

If a *Callee* does not support Call Timeouts, it may optionally announce support for Call Cancellation via

```
HELLO.Details.roles.<role>.features.call_canceling|bool := true
```

11.4. Call Canceling

A *Caller* might want to actively cancel a call that was issued, but not has yet returned. An example where this is useful could be a user triggering a long running operation and later changing his mind or no longer willing to wait.

Feature Announcement

Support for this feature MUST be announced by *Callers* (role := "caller"), *Callees* (role := "callee") and *Dealers* (role := "dealer") via

```
HELLO.Details.roles.<role>.features.call_canceling|bool := true
```

Message Flow

The message flow between *Callers*, a *Dealer* and *Callees* for canceling remote procedure calls involves the following messages:

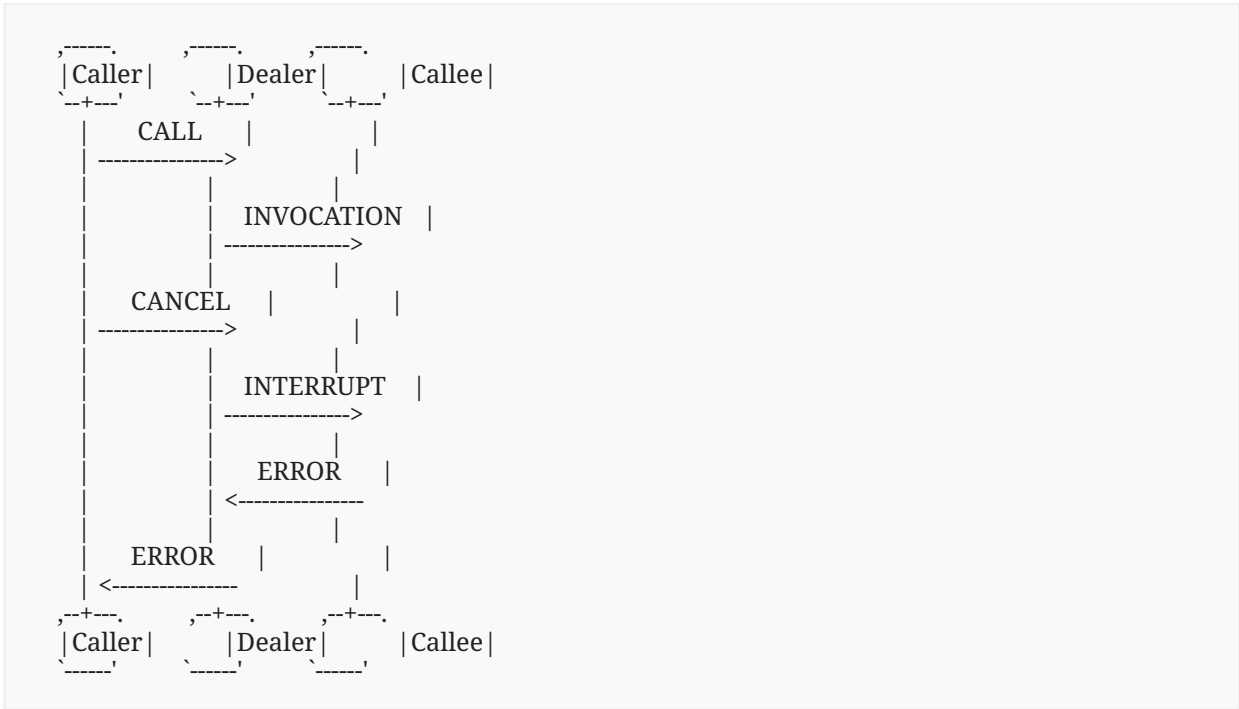
- CANCEL
- INTERRUPT
- ERROR

A call may be canceled at the *Callee* or (U+00A0)at (U+00A0)the (U+00A0)*Dealer* side. Cancellation behaves differently depending on the mode:

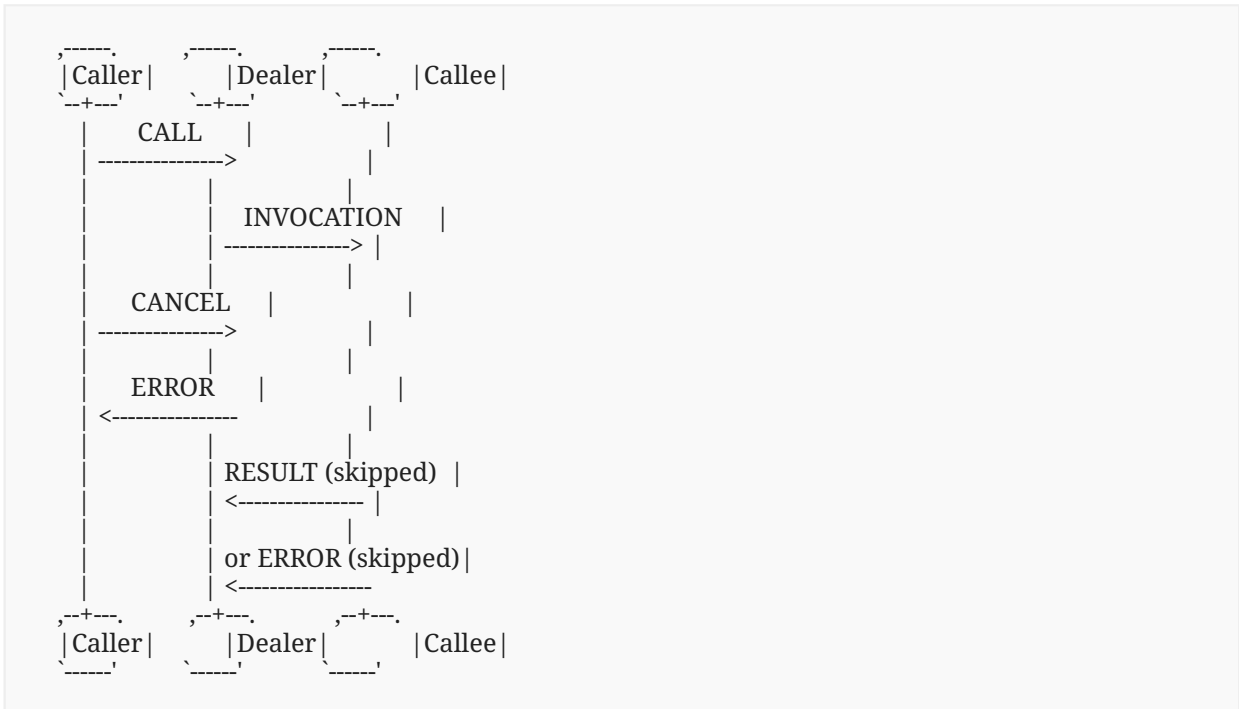
- **skip**: The pending call is canceled and ERROR is sent immediately back to the caller. No INTERRUPT is sent to the callee and the result is discarded when received.
- **kill**: INTERRUPT is sent to the callee, but ERROR is not returned to the caller until after the callee has responded to the canceled call. In this case the caller may receive RESULT or ERROR depending whether the callee finishes processing the invocation or the interrupt first.
- **killnowait**: The pending call is canceled and ERROR is sent immediately back to the caller. INTERRUPT is sent to the callee and any response to the invocation or interrupt from the callee is discarded when received.

If the callee does not support call canceling, then behavior is **skip**.

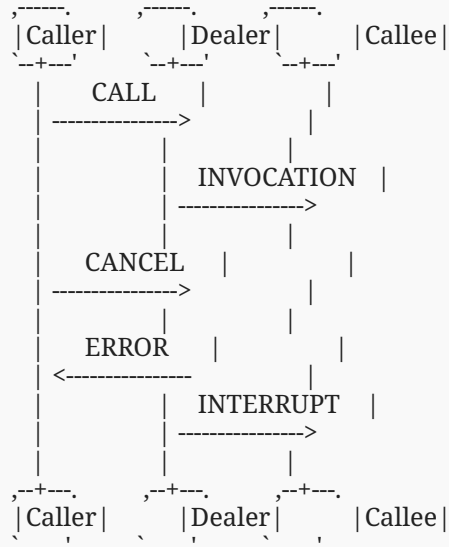
Message flow during call canceling when (U+00A0)*Callee* supports this feature and (U+00A0)mode is kill



Message flow during call canceling when (U+00A0)*Callee* does not support this feature or (U+00A0)mode is skip



Message flow during call canceling when (U+00A0)*Callee* supports this feature and (U+00A0)mode is killnowait



A *Caller* cancels a remote procedure call initiated (but not yet finished) by sending a CANCEL message to the *Dealer*:

```
[CANCEL, CALL.Request | id, Options | dict]
```

A *Dealer* cancels an invocation of an endpoint initiated (but not yet finished) by sending a INTERRUPT message to the *Callee*:

```
[INTERRUPT, INVOCATION.Request | id, Options | dict]
```

Options:

```
CANCEL.Options.mode | string == "skip" | "kill" | "killnowait"
```

Ignoring Results after Cancel

After the *Dealer* sends an INTERRUPT when mode="killnowait", any responses from the *Callee* are ignored. This means that it is not necessary for the *Callee* to respond with an ERROR message, when mode="killnowait", since the *Dealer* ignores it.

11.5. Call Re-Routing

A *CALLEE* might not be able to attend to a call. This may be due to a multitude of reasons including, but not limited to:

- *CALLEE* is busy handling other requests and is not able to attend

- *CALLEE* has dependency issues which prevent it from being able to fulfil the request
- In a HA environment, the *Callee* knows that it is scheduled to be taken off the HA cluster and as such should not handle the request.

A *unavailable* response allows for **automatic** reroute of a call by the *Dealer* without the *CALLER* ever having to know about it.

When such a situation occurs, the *Callee* responds to a *INVOCATION* message with the error uri:

wamp.error.unavailable

When the *Dealer* receives the wamp.error.unavailable message in response to an *INVOCATION*, it will reroute the *CALL* to another *registration* according to the rerouting rules of the *invocation_policy* of the procedure, as given below.

Feature Announcement

Support for this feature **MUST** be announced by *Callees* (role := "callee") and *Dealers* (role := "dealer") via

HELLO.Details.roles.<role>.features.call_reroute | bool := true

Rerouting Rules

The *Dealer* **MUST** adhere to the invocation policy of the procedure when rerouting the *CALL*, while assuming that the *unavailable* registration virtually does not exist.

For different invocation policy the *Dealer* **MUST** follow:

Invocation Policy	Operation
single	Responds with a wamp.error.no_available_callee error message to the <i>CALLER</i>
roundrobin	Picks the next registration from the <i>Registration Queue</i> of the <i>Procedure</i>
random	Picks another registration at random from the <i>Registration Queue</i> of the <i>Procedure</i> , as long as it is not the same registration
first	Picks the registration which was registered after the <i>called</i> registration was registered
last	Picks the registration which was registered right before the <i>called</i> registration was registered

Table 8

Failure Scenario

In case all available registrations of a *Procedure* responds with a `wamp.error.unavailable` for a *CALL*, the *Dealer* MUST respond with a `wamp.error.no_available_callee` to the *CALLER*

11.6. Caller Identification

A *Caller* MAY **request** the disclosure of its identity (its WAMP session ID) to endpoints of a routed call via

```
CALL.Options.disclose_me|bool := true
```

Example

```
[48, 7814135, {"disclose_me": true}, "com.myapp.echo",  
["Hello, world!"]]
```

If above call is issued by a *Caller* with WAMP session ID 3335656, the *Dealer* sends an INVOCATION message to *Callee* with the *Caller's* WAMP session ID in `INVOCATION.Details.caller`:

Example

```
[68, 6131533, 9823526, {"caller": 3335656}, ["Hello, world!"]]
```

Note that a *Dealer* MAY disclose the identity of a *Caller* even without the *Caller* having explicitly requested to do so when the *Dealer* configuration (for the called procedure) is setup to do so.

Feature Announcement

Support for this feature MUST be announced by *Callers* (role := "caller"), *Callees* (role := "callee") and *Dealers* (role := "dealer") via

```
HELLO.Details.roles.<role>.features.  
caller_identification|bool := true
```

Request Identification

A *Dealer* MAY deny a *Caller's* request to disclose its identity:

Example

```
[8, 7814135, "wamp.error.disclose_me.not_allowed"]
```

A *Callee* MAY **request** the disclosure of caller identity via

```
REGISTER.Options.disclose_caller | bool := true
```

Example

```
[64, 927639114088448, {"disclose_caller": true},  
  "com.maypp.add2"]
```

With the above registration, the registered procedure is called with the caller's sessionID as part of the call details object.

11.7. Call Trust Levels

A *Dealer* may be configured to automatically assign *trust levels* to calls issued by *Callers* according to the *Dealer* configuration on a per-procedure basis and/or depending on the application defined role of the (authenticated) *Caller*.

A *Dealer* supporting trust level will provide

```
INVOCATION.Details.trustlevel | integer
```

in an INVOCATION message sent to a *Callee*. The trustlevel 0 means lowest trust, and higher integers represent (application-defined) higher levels of trust.

Example

```
[68, 6131533, 9823526, {"trustlevel": 2}, ["Hello, world!"]]
```

In above event, the *Dealer* has (by configuration and/or other information) deemed the call (and hence the invocation) to be of trustlevel 2.

Feature Announcement

Support for this feature MUST be announced by *Callees* (role := "callee") and *Dealers* (role := "dealer") via

```
HELLO.Details.roles.<role>.features.call_trustlevels | bool := true
```

11.8. Pattern-based Registrations

By default, *Callees* register procedures with **exact matching policy**. That is a call will only be routed to a *Callee* by the *Dealer* if the procedure called (CALL.Procedure) *exactly* matches the endpoint registered (REGISTER.Procedure).

A *Callee* might want to register procedures based on a *pattern*. This can be useful to reduce the number of individual registrations to be set up or to subscribe to a open set of topics, not known beforehand by the *Subscriber*.

If the *Dealer* and the *Callee* support **pattern-based registrations**, this matching can happen by

- **prefix-matching policy**
- **wildcard-matching policy**

Feature Announcement

Support for this feature MUST be announced by *Callees* (role := "callee") and *Dealers* (role := "dealer") via

```
HELLO.Details.roles.<role>.features.  
  pattern_based_registration | bool := true
```

11.8.1. Prefix Matching

A *Callee* requests **prefix-matching policy** with a registration request by setting

```
REGISTER.Options.match | string := "prefix"
```

Example

```
[  
  64,  
  612352435,  
  {  
    "match": "prefix"  
  },  
  "com.myapp.myobject1"  
]
```

When a **prefix-matching policy** is in place, any call with a procedure that has REGISTER.Procedure as a *prefix* will match the registration, and potentially be routed to *Callees* on that registration.

In above example, the following calls with CALL.Procedure

- com.myapp.myobject1.myprocedure1
- com.myapp.myobject1-mysubobject1
- com.myapp.myobject1.mysubobject1.myprocedure1
- com.myapp.myobject1

will all apply for call routing. A call with one of the following CALL.Procedure

- com.myapp.myobject2
- com.myapp.myobject

will not apply.

11.8.2. Wildcard Matching

A *Callee* requests **wildcard-matching policy** with a registration request by setting

```
REGISTER.Options.match | string := "wildcard"
```

Wildcard-matching allows to provide wildcards for **whole** URI components.

Example

```
[
  64,
  612352435,
  {
    "match": "wildcard"
  },
  "com.myapp..myprocedure1"
]
```

In the above registration request, the 3rd URI component is empty, which signals a wildcard in that URI component position. In this example, calls with CALL.Procedure e.g.

- com.myapp.myobject1.myprocedure1
- com.myapp.myobject2.myprocedure1

will all apply for call routing. Calls with CALL.Procedure e.g.

- com.myapp.myobject1.myprocedure1.mysubprocedure1
- com.myapp.myobject1.myprocedure2
- com.myapp2.myobject1.myprocedure1

will not apply for call routing.

When a single call matches more than one of a *Callees* registrations, the call MAY be routed for invocation on multiple registrations, depending on call settings.

11.8.3. Design Aspects

No set semantics

Since each *Callee's* registrations "stands on its own", there is no *set semantics* implied by pattern-based registrations.

E.g. a *Callee* cannot register to a broad pattern, and then unregister from a subset of that broad pattern to form a more complex registration. Each registration is separate.

Calls matching multiple registrations

There can be situations, when (U+00A0)some call URI matches more then one registration. In (U+00A0)this case a call is routed to one and (U+00A0)only one best matched RPC registration, or (U+00A0)fails with `ERROR wamp.error.no_such_procedure`.

The following algorithm **MUST** be applied to (U+00A0)find a single RPC registration to (U+00A0)which a call is routed:

1. Check for (U+00A0)exact matching registration. If this match exists — (U+00A0 U+2014) use it.
2. If there are prefix-based registrations, (U+00A0)find the registration with the longest prefix match. Longest means it has more URI components matched, e.g. for (U+00A0)call URI `a1.b2.c3.d4` registration `a1.b2.c3` has higher priority than registration `a1.b2`. If this match exists — (U+00A0 U+2014) use it.
3. If there are wildcard-based registrations, find the registration with the longest portion of (U+00A0)URI components matched before each wildcard. E.g. for (U+00A0)call URI `a1.b2.c3.d4` registration `a1.b2..d4` has higher priority than registration `a1...d4`, see below for more complex examples. If this match exists — (U+00A0 U+2014) use it.
4. If there is no exact match, no prefix match, and no wildcard match, then *Dealer* **MUST** return `ERROR wamp.error.no_such_procedure`.

Examples

Registered RPCs:

1. 'a1.b2.c3.d4.e55' (exact),
2. 'a1.b2.c3' (prefix),
3. 'a1.b2.c3.d4' (prefix),
4. 'a1.b2..d4.e5',
5. 'a1.b2.c33..e5',
6. 'a1.b2..d4.e5..g7',
7. 'a1.b2..d4..f6.g7'

Call request RPC URI: 'a1.b2.c3.d4.e55' →
exact match. Use RPC 1

Call request RPC URI: 'a1.b2.c3.d98.e74' →
no exact match, single prefix match. Use RPC 2

Call request RPC URI: 'a1.b2.c3.d4.e325' →
no exact match, 2 prefix matches (2,3), select longest one.
Use RPC 3

Call request RPC URI: 'a1.b2.c55.d4.e5' →
no exact match, no prefix match, single wildcard match.
Use RPC 4

Call request RPC URI: 'a1.b2.c33.d4.e5' →
no exact match, no prefix match, 2 wildcard matches (4,5),
select longest one. Use RPC 5

Call request RPC URI: 'a1.b2.c88.d4.e5.f6.g7' →
no exact match, no prefix match, 2 wildcard matches (6,7),
both having equal first portions (a1.b2), but RPC 6 has longer
second portion (d4.e5). Use RPC 6

Call request RPC URI: 'a2.b2.c2.d2.e2' →
no exact match, no prefix match, no wildcard match.
Return wamp.error.no_such_procedure

Concrete procedure called

If an endpoint was registered with a pattern-based matching policy, a *Dealer* MUST supply the original CALL.Procedure as provided by the *Caller* in

```
INVOCATION.Details.procedure
```

to the *Callee*.

Example

```
[
  68,
  6131533,
  9823527,
  {
    "procedure": "com.myapp.procedure.proc1"
  },
  ["Hello, world!"]
]
```

11.9. Shared Registration

Feature status: **alpha**

As a default, only a single **Callee** may register a procedure for a URI.

There are use cases where more flexibility is required. As an example, for an application component with a high computing load, several instances may run, and load balancing of calls across these may be desired. As another example, in an application a second or third component providing a procedure may run, which are only to be called in case the primary component is no longer reachable (hot standby).

When shared registrations are supported, then the first **Callee** to register a procedure for a particular URI MAY determine that additional registrations for this URI are allowed, and what **Invocation Rules** to apply in case such additional registrations are made.

This is done through setting

```
REGISTER.Options.invoke | string := <invocation_policy>
```

where <invocation_policy> is one of

- 'single'
- 'roundrobin'
- 'random'
- 'first'
- 'last'

If the option is not set, 'single' is applied as a default.

With 'single', the **Dealer** MUST fail all subsequent attempts to register a procedure for the URI while the registration remains in existence.

With the other values, the **Dealer** MUST fail all subsequent attempts to register a procedure for the URI where the value for this option does not match that of the initial registration.

Feature Announcement

Support for this feature MUST be announced by *Callees* (role := "callee") and *Dealers* (role := "dealer") via

```
HELLO.Details.roles.<role>.features.  
shared_registration | bool := true
```


11.9.1. Load Balancing

For sets of registrations registered using either 'roundrobin' or 'random', load balancing is performed across calls to the URI.

For 'roundrobin', callees are picked subsequently from the list of registrations (ordered by the order of registration), with the picking looping back to the beginning of the list once the end has been reached.

For 'random' a callee is picked randomly from the list of registrations for each call.

11.9.2. Hot Stand-By

For sets of registrations registered using either 'first' or 'last', the first respectively last callee on the current list of registrations (ordered by the order of registration) is called.

11.10. Sharded Registration

Feature status: **sketch**

Sharded Registrations are intended to allow calling a procedure which is offered by a sharded database, by routing the call to a single shard.

Feature Announcement

Support for this feature **MUST** be announced by *Callers* (role := "caller"), *Callees* (role := "callee") and *Dealers* (role := "dealer") via

```
HELLO.Details.roles.<role>.features.sharded_registration | bool := true
```

11.10.1. "All" Calls

Write me.

11.10.2. "Partitioned" Calls

If CALL.Options.runmode == "partition", then CALL.Options.rkey **MUST** be present.

The call is then routed to all endpoints that were registered ..

The call is then processed as for "All" Calls.

11.11. Registration Revocation

Feature status: **alpha**

This feature allows a *Dealer* to actively revoke a previously granted registration. To achieve this, the existing UNREGISTERED message is extended as described below.

Feature Announcement

Support for this feature **MUST** be announced by *Callees* (role := "callee") and *Dealers* (role := "dealer") via

```
HELLO.Details.roles.<role>.features.  
  registration_revocation|bool := true
```

If the *Callee* does not support `registration_revocation`, the *Dealer* may still revoke a registration to support administrative functionality. In this case, the *Dealer* **MUST NOT** send an **UNREGISTERED** message to the *Callee*. The *Callee* **MAY** use the registration meta event `wamp.registration.on_unregister` to determine whether a session is removed from a registration.

Extending UNREGISTERED

When revoking a registration, the router has no request ID to reply to. So it's set to zero and another argument is appended to indicate which registration to revoke. Optionally, a reason why the registration was revoked is also appended.

```
[UNREGISTERED, 0, Details|dict]
```

where

- `Details.registration|bool` **MUST** be a previously issued registration ID.
- `Details.reason|string` **MAY** provide a reason as to why the registration was revoked.

Example

```
[67, 0, {"registration": 1293722, "reason": "moving endpoint to other callee"}]
```

12. Advanced PubSub

12.1. Subscriber Black- and Whitelisting

Subscriber Black- and Whitelisting is an advanced *Broker* feature where a *Publisher* is able to restrict the set of receivers of a published event.

Under normal Publish & Subscriber event dispatching, a *Broker* will dispatch a published event to all (authorized) *Subscribers* other than the *Publisher* itself. This set of receivers can be further reduced on a per-publication basis by the *Publisher* using **Subscriber Black- and Whitelisting**.

The *Publisher* can explicitly **exclude** *Subscribers* based on WAMP sessionid, authid or authrole. This is referred to as **Blacklisting**.

A *Publisher* may also explicitly define a **eligible** list of **Subscribers** based on WAMP sessionid, authid or authrole. This is referred to as **Whitelisting**.

Use Cases include the following.

Avoiding Callers from being self-notified

Consider an application that exposes a procedure to update a product price. The procedure might not only actually update the product price (e.g. in a backend database), but additionally publish an event with the updated product price, so that **all** application components get notified actively of the new price.

However, the application might want to exclude the originator of the product price update (the **Caller** of the price update procedure) from receiving the update event - as the originator naturally already knows the new price, and might get confused when it receives an update the **Caller** has triggered himself.

The product price update procedure can use `PUBLISH.Options.exclude|list[int]` to exclude the **Caller** of the procedure.

Note that the product price update procedure needs to know the session ID of the **Caller** to be able to exclude him. For this, please see **Caller Identification**.

A similar approach can be used for other CRUD-like procedures.

Restricting receivers of sensitive information

Consider an application with users that have different authroles, such as "manager" and "staff" that publishes events with updates to "customers". The topics being published to could be structured like

```
com.example.myapp.customer.<customer ID>
```

The application might want to restrict the receivers of customer updates depending on the authrole of the user. E.g. a user authenticated under authrole "manager" might be allowed to receive any kind of customer update, including personal and business sensitive information. A user under authrole "staff" might only be allowed to receive a subset of events.

The application can publish **all** customer updates to the **same** topic `com.example.myapp.customer.<customer ID>` and use `PUBLISH.Options.eligible_authrole|list[string]` to safely restrict the set of actual receivers as desired.

Feature Definition

A *Publisher* may restrict the actual receivers of an event from the set of *Subscribers* through the use of

- Blacklisting Options
 - PUBLISH.Options.exclude | list[int]
 - PUBLISH.Options.exclude_authid | list[string]
 - PUBLISH.Options.exclude_authrole | list[string]
- Whitelisting Options
 - PUBLISH.Options.eligible | list[int]
 - PUBLISH.Options.eligible_authid | list[string]
 - PUBLISH.Options.eligible_authrole | list[string]

PUBLISH.Options.exclude is a list of integers with WAMP sessionids providing an explicit list of (potential) *Subscribers* that won't receive a published event, even though they may be subscribed. In other words, PUBLISH.Options.exclude is a **blacklist** of (potential) *Subscribers*.

PUBLISH.Options.eligible is a list of integers with WAMP WAMP sessionids providing an explicit list of (potential) *Subscribers* that are allowed to receive a published event. In other words, PUBLISH.Options.eligible is a **whitelist** of (potential) *Subscribers*.

The exclude_authid, exclude_authrole, eligible_authid and eligible_authrole options work similar, but not on the basis of WAMP sessionid, but authid and authrole.

An (authorized) *Subscriber* to topic T will receive an event published to T if and only if all of the following statements hold true:

1. if there is an eligible attribute present, the *Subscriber's* sessionid is in this list
2. if there is an eligible_authid attribute present, the *Subscriber's* authid is in this list
3. if there is an eligible_authrole attribute present, the *Subscriber's* authrole is in this list
4. if there is an exclude attribute present, the *Subscriber's* sessionid is NOT in this list
5. if there is an exclude_authid attribute present, the *Subscriber's* authid is NOT in this list
6. if there is an exclude_authrole attribute present, the *Subscriber's* authrole is NOT in this list

For example, if both PUBLISH.Options.exclude and PUBLISH.Options.eligible are present, the *Broker* will dispatch events published only to *Subscribers* that are not explicitly excluded in PUBLISH.Options.exclude **and** which are explicitly eligible via PUBLISH.Options.eligible.

Example

```
[
  16,
  239714735,
  {
    "exclude": [
      7891255,
      1245751
    ]
  },
  "com.myapp.mytopic1",
  [
    "Hello, world!"
  ]
]
```

The above event will get dispatched to all *Subscribers* of com.myapp.mytopic1, but not WAMP sessions with IDs 7891255 or 1245751 (and also not the publishing session).

Example

```
[
  16,
  239714735,
  {
    "eligible": [
      7891255,
      1245751
    ]
  },
  "com.myapp.mytopic1",
  [
    "Hello, world!"
  ]
]
```

The above event will get dispatched to WAMP sessions with IDs 7891255 or 1245751 only - but only if those are actually subscribed to the topic com.myapp.mytopic1.

Example

```
[
  16,
  239714735,
  {
    "eligible": [
      7891255,
      1245751,
      9912315
    ],
    "exclude": [
      7891255
    ]
  },
  "com.myapp.mytopic1",
  [
    "Hello, world!"
  ]
]
```

The above event will get dispatched to WAMP sessions with IDs 1245751 or 9912315 only, since 7891255 is excluded - but only if those are actually subscribed to the topic `com.myapp.mytopic1`.

Feature Announcement

Support for this feature MUST be announced by *Publishers* (role := "publisher") and *Brokers* (role := "broker") via

```
HELLO.Details.roles.<role>.features.
  subscriber_blackwhite_listing|bool := true
```

12.2. Publisher Exclusion

By default, a *Publisher* of an event will **not** itself receive an event published, even when subscribed to the Topic the *Publisher* is publishing to. This behavior can be overridden using this feature.

To override the exclusion of a publisher from its own publication, the PUBLISH message must include the following option:

```
PUBLISH.Options.exclude_me|bool
```

When publishing with `PUBLISH.Options.exclude_me := false`, the *Publisher* of the event will receive that event, if it is subscribed to the Topic published to.

Example

```
[
  16,
  239714735,
  {
    "exclude_me": false
  },
  "com.myapp.mytopic1",
  ["Hello, world!"]
]
```

In this example, the *Publisher* will receive the published event, if it is subscribed to `com.myapp.mytopic1`.

Feature Announcement

Support for this feature MUST be announced by *Publishers* (role := "publisher") and *Brokers* (role := "broker") via

```
HELLO.Details.roles.<role>.features.
  publisher_exclusion | bool := true
```

12.3. Publisher Identification

A *Publisher* may request the disclosure of its identity (its WAMP session ID) to receivers of a published event by setting

```
PUBLISH.Options.disclose_me | bool := true
```

Example

```
[16, 239714735, {"disclose_me": true}, "com.myapp.mytopic1",
 ["Hello, world!"]]
```

If above event is published by a *Publisher* with WAMP session ID 3335656, the *Broker* would send an EVENT message to *Subscribers* with the *Publisher's* WAMP session ID in `EVENT.Details.publisher`:

Example

```
[36, 5512315355, 4429313566, {"publisher": 3335656},
 ["Hello, world!"]]
```

Note that a *Broker* may deny a *Publisher's* request to disclose its identity:

Example

```
[8, 239714735, {}, "wamp.error.option_disallowed.disclose_me"]
```

A *Broker* may also (automatically) disclose the identity of a *Publisher* even without the *Publisher* having explicitly requested to do so when the *Broker* configuration (for the publication topic) is set up to do so.

Feature Announcement

Support for this feature MUST be announced by *Publishers* (role := "publisher"), *Brokers* (role := "broker") and *Subscribers* (role := "subscriber") via

```
HELLO.Details.roles.<role>.features.  
  publisher_identification | bool := true
```

12.4. Publication Trust Levels

A *Broker* may be configured to automatically assign *trust levels* to events published by *Publishers* according to the *Broker* configuration on a per-topic basis and/or depending on the application defined role of the (authenticated) *Publisher*.

A *Broker* supporting trust level will provide

```
EVENT.Details.trustlevel | integer
```

in an EVENT message sent to a *Subscriber*. The trustlevel 0 means lowest trust, and higher integers represent (application-defined) higher levels of trust.

Example

```
[36, 5512315355, 4429313566, {"trustlevel": 2},  
 ["Hello, world!"]]
```

In above event, the *Broker* has (by configuration and/or other information) deemed the event publication to be of trustlevel 2.

Feature Announcement

Support for this feature MUST be announced by *Subscribers* (role := "subscriber") and *Brokers* (role := "broker") via

```
HELLO.Details.roles.<role>.features.  
  publication_trustlevels | bool := true
```


12.5. Pattern-based Subscription

By default, *Subscribers* subscribe to topics with **exact matching policy**. That is an event will only be dispatched to a *Subscriber* by the *Broker* if the topic published to (PUBLISH.Topic) *exactly* matches the topic subscribed to (SUBSCRIBE.Topic).

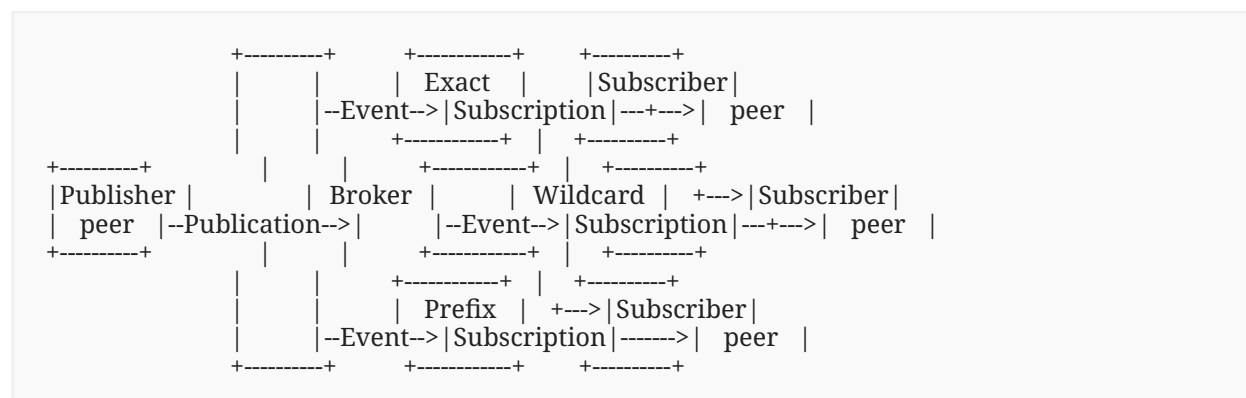
A *Subscriber* might want to subscribe to topics based on a *pattern*. This can be useful to reduce the number of individual subscriptions to be set up and to subscribe to topics the *Subscriber* is not aware of at the time of subscription, or which do not yet exist at this time.

Let's review the event publication flow. When one peer decides to publish a message to a topic, it results in a PUBLISH WAMP message with fields for the Publication id, Details dictionary, and, optionally, the payload arguments.

A given event received by the router from a publisher via a PUBLISH message will match one or more subscriptions:

- zero or one exact subscription
- zero or more prefix subscriptions
- zero or more wildcard subscriptions

The same published event is then forwarded to subscribers for every matching subscription. Thus, a given event might be sent multiple times to the same client under different subscriptions. Every subscription instance, based on a topic URI and some options, has a unique ID. All subscribers of the same subscription are given the same subscription ID.



If the *Broker* and the *Subscriber* support **pattern-based subscriptions**, this matching can happen by

- prefix-matching policy
- wildcard-matching policy

Feature Announcement

Support for this feature **MUST** be announced by *Subscribers* (role := "subscriber") and *Brokers* (role := "broker") via

```
HELLO.Details.roles.<role>.features.  
  pattern_based_subscription | bool := true
```

12.5.1. Prefix Matching

A *Subscriber* requests **prefix-matching policy** with a subscription request by setting

```
SUBSCRIBE.Options.match | string := "prefix"
```

Example

```
[  
  32,  
  912873614,  
  {  
    "match": "prefix"  
  },  
  "com.myapp.topic.emergency"  
]
```

When a **prefix-matching policy** is in place, any event with a topic that has SUBSCRIBE.Topic as a *prefix* will match the subscription, and potentially be delivered to *Subscribers* on the subscription.

In the above example, events with PUBLISH.Topic

- com.myapp.topic.emergency.11
- com.myapp.topic.emergency-low
- com.myapp.topic.emergency.category.severe
- com.myapp.topic.emergency

will all apply for dispatching. An event with PUBLISH.Topic e.g. com.myapp.topic.emerge will not apply.

12.5.2. Wildcard Matching

A *Subscriber* requests **wildcard-matching policy** with a subscription request by setting

```
SUBSCRIBE.Options.match | string := "wildcard"
```

Wildcard-matching allows to provide wildcards for **whole** URI components.

Example

```
[
  32,
  912873614,
  {
    "match": "wildcard"
  },
  "com.myapp..userevent"
]
```

In above subscription request, the 3rd URI component is empty, which signals a wildcard in that URI component position. In this example, events with PUBLISH.Topic

- com.myapp.foo.userevent
- com.myapp.bar.userevent
- com.myapp.a12.userevent

will all apply for dispatching. Events with PUBLISH.Topic

- com.myapp.foo.userevent.bar
- com.myapp.foo.user
- com.myapp2.foo.userevent

will not apply for dispatching.

12.5.3. Design Aspects

No set semantics

Since each *Subscriber*'s subscription "stands on its own", there is no *set semantics* implied by pattern-based subscriptions.

E.g. a *Subscriber* cannot subscribe to a broad pattern, and then unsubscribe from a subset of that broad pattern to form a more complex subscription. Each subscription is separate.

Events matching multiple subscriptions

When a single event matches more than one of a *Subscriber*'s subscriptions, the event will be delivered for each subscription.

The *Subscriber* can detect the delivery of that same event on multiple subscriptions via EVENT.PUBLISHED.Publication, which will be identical.

Concrete topic published to

If a subscription was established with a pattern-based matching policy, a *Broker* MUST supply the original PUBLISH.Topic as provided by the *Publisher* in

```
EVENT.Details.topic|uri
```

to the *Subscribers*.

Example

```
[
  36,
  5512315355,
  4429313566,
  {
    "topic": "com.myapp.topic.emergency.category.severe"
  },
  ["Hello, world!"]
]
```

12.6. Sharded Subscription

Feature status: **alpha**

Support for this feature **MUST** be announced by *Publishers* (role := "publisher"), *Subscribers* (role := "subscriber") and *Brokers* (role := "broker") via

```
HELLO.Details.roles.<role>.features.sharded_subscriptions |
bool := true
```

Resource keys: PUBLISH.Options.rkey | string is a stable, technical **resource key**.

E.g. if your sensor has a unique serial identifier, you can use that.

Example

```
[16, 239714735, {"rkey": "sn239019"}, "com.myapp.sensor.sn239019.
temperature", [33.9]]
```

Node keys: SUBSCRIBE.Options.nkey | string is a stable, technical **node key**.

E.g. if your backend process runs on a dedicated host, you can use its hostname.

Example

```
[32, 912873614, {"match": "wildcard", "nkey": "node23"},
"com.myapp.sensor..temperature"]
```

12.7. Event History

Instead of complex QoS for message delivery, a *Broker* may provide *Event History*. With event history, a *Subscriber* is responsible for handling overlaps (duplicates) when it wants "exactly-once" message processing across restarts.

The event history may be transient, or it may be persistent where it survives *Broker* restarts.

The *Broker* implementation may allow for configuration of event history on a per-topic or per-topic-pattern basis. Such configuration could enable/disable the feature, set the event history storage location, set parameters for sub-features such as compression, or set the event history data retention policy.

Event History saves events published to discrete subscriptions, in the chronological order received by the broker. Let us examine an example.

Subscriptions:

1. Subscription to exact match 'com.mycompany.log.auth' topic
2. Subscription to exact match 'com.mycompany.log.basket' topic
3. Subscription to prefix-based 'com.mycompany.log' topic

Publication messages:

1. Publication to topic 'com.mycompany.log.auth'. Forwarded as events to subscriptions 1 and 3.
2. Publication to topic 'com.mycompany.log.basket'. Delivered as event to subscriptions 2 and 3.
3. Publication to topic 'com.mycompany.log.basket'. Delivered as events to subscriptions 2 and 3.
4. Publication to topic 'com.mycompany.log.basket'. Delivered as events subscriptions 2 and 3.
5. Publication to topic 'com.mycompany.log.checkout'. Delivered as an event to subscription 3 only.

Event History:

- Event history for subscription 1 contains publication 1 only.
- Event history for subscription 2 contains publications 2, 3, and 4.
- Event history for subscription 3 contains all publications.

Feature Announcement

A *Broker* that implements *event history* must indicate `HELLO.roles.broker.features.event_history = true`, must announce the role `HELLO.roles.callee`, and must provide the meta procedures described below.

Receiving Event History

A *Caller* can request message history by calling the *Broker* meta procedure

```
wamp.subscription.get_events
```

With payload:

- Arguments = [subscription|id]. The subscription id for which to retrieve event history
- ArgumentsKw:
 - reverse. Boolean. Optional. Traverses events in reverse order of occurrence. The default is to traverse events in order of occurrence.
 - limit. Positive integer. Optional. Indicates the maximum number of events to retrieve. Can be used for pagination.
 - from_time. RFC3339-formatted timestamp string. Optional. Only include publications occurring at the given timestamp or after (using `>=` comparison).
 - after_time. RFC3339-formatted timestamp string. Optional. Only include publications occurring after the given timestamp (using `>` comparison).
 - before_time. RFC3339-formatted timestamp string. Optional. Only include publications occurring before the given timestamp (using `<` comparison).
 - until_time. RFC3339-formatted timestamp string. Optional. Only include publications occurring before the given timestamp including date itself (using `<=` comparison).
 - topic. WAMP URI. Optional. For pattern-based subscriptions, only include publications to the specified topic.
 - from_publication. Positive integer. Optional. Events in the results must have occurred at or following the event with the given publication|id (includes the event with the given publication|id in the results).
 - after_publication. Positive integer. Optional. Events in the results must have occurred following the event with the given publication_id (excludes the event with the given publication|id in the results). Useful for pagination: pass the publication|id attribute of the last event returned in the previous page of results when navigating in order of occurrence (reverse argument absent or false).
 - before_publication. Positive integer. Optional. Events in the results must have occurred previously to the event with the given publication|id (excludes the event with the given publication|id in the results). Useful for pagination: pass the publication|id attribute of the last event returned in the previous page of results when navigating in reverse order of occurrence (reverse=true).
 - until_publication. Positive integer. Optional. Events in the results must have occurred at or previously to the event with the given publication|id (includes the event with the given publication|id in the results).

It is possible to pass multiple options at the same time. In this case they will be treated as conditions with logical AND. Note that the `publication|id` event attribute is not ordered as it belongs to the Global scope. But since events are stored in the order they are received by the broker, it is possible to find an event with the specified `publication|id` and then return events including or excluding the matched one depending on the `*_publication` filter attributes.

The arguments payload field returned by the above RPC uses the same schema: an array of Event objects containing an additional timestamp string attribute in [RFC3339](#) format. It can also be an empty array in the case where there were no publications to the specified subscription, or all events were filtered out by the specified criteria. Additional general information about the query may be returned via the `argumentsKw` payload field.

```
[
  {
    "timestamp": "yyyy-MM-ddThh:mm:ss.SSSZ", // string with event date/time in RFC3339 format
    "subscription": 2342423, // The subscription ID of the event
    "publication": 32445235, // The original publication ID of the event
    "details": {},           // The original details of the event
    "args": [],             // The original list arguments payload of the event. May be omitted
    "kwargs": {}           // The original key-value arguments payload of the event. May be omitted
  }
]
```

Clients should not rely on timestamps being unique and monotonic. When events occur in quick succession, it's possible for some of them to have the same timestamp. When a router in an IoT system is deployed off-grid and is not synchronized to an NTP server, it's possible for the timestamps to jump backwards when the router's wall clock time or time zone is manually adjusted.

In cases where the events list is too large to send as a single RPC result, router implementations may provide additional options, such as pagination or returning progressive results.

As the Event History feature operates on `subscription|id`, there can be situations when there are not yet any subscribers to a topic of interest, but publications to the topic occur. In this situation, the *Broker* cannot predict that events under that topic should be stored. If the *Broker* implementation allows configuration on a per-topic basis, it may overcome this situations by preinitializing history-enabled topics with "dummy" subscriptions even if there are not yet any real subscribers to those topics.

Sometimes, a client may not be willing to subscribe to a topic just for the purpose of obtaining a subscription id. In that case a client may use other [Subscriptions Meta API RPC](#) for retrieving subscription IDs by topic URIs if the router supports it.

Security Aspects

TODO/FIXME: This part of Event History needs more discussion and clarification. But at least provides some basic information to take into account.

In order to request event history, a peer must be allowed to subscribe to a desired subscription first. Thus, if a peer cannot subscribe to a topic resulting in a subscription, it means that it cannot receive events history for that topic either. To sidestep this problem, a peer must be allowed to call related meta procedures for obtaining the event history as described above. Prohibited Event History meta procedure calls must fail with the `wamp.error.not_authorized` error URI.

Original publications may include additional options, such as black-white-listing that triggers special event processing. These same rules must also apply to event history requests. For example, if the original publication contains `eligible_authrole = 'admin'`, but the request for history came from a peer with `authrole = 'user'`, then even if user is authorized to subscribe to the topic (and thus is authorized to ask for event history), this publication must be filtered out from the results of this specific request, by the router side.

The black-white-listing feature also allows the filtering of event delivery on a session ID basis. In the context of event history, this can result in unexpected behaviour: session ids are generated randomly at runtime for every session establishment, so newly connected sessions asking for event history may receive events that were originally excluded, or, vice versa, may not receive expected events due to session ID mismatch. To prevent this unexpected behaviour, all events published with `Options.exclude|list[int]` or `Options.eligible|list[int]` should be ignored by the Event History mechanism and not be saved at all.

Finally, Event History should only filter according to attributes that do not change during the run time of the router, which are currently `authrole` and `authid`. Filtering based on ephemeral attributes like session ID – (U+2013) and perhaps other future custom attributes – (U+2013) should result in the event not being stored in the history at all, to avoid unintentional leaking of event information.

12.8. Event Retention

Event Retention is where a particular topic has an event associated with it which is delivered upon an opting-in client subscribing to the topic.

It can be used for topics that generally have single or very few Publishers notifying Subscribers of a single updating piece of data -- for example, a topic where a sensor publishes changes of temperature & humidity in a data center. It may do this every time the data changes (making the time between updates potentially very far apart), which causes an issue for new Subscribers who may need the last-known value upon connection, rather than waiting an unknown period of time until it is updated. Event Retention covers this use case by allowing the Publisher to mark a event as 'retained', bound to the topic it was sent to, which can be delivered upon a new client subscription that asks for it. It is similar to Event History, but allows the publisher to decide what the most important recent event is on the topic, even if other events are being delivered.

A *Broker* that advertises support MAY provide *event retention* on topics it provides. This event retention SHOULD be provided on a best-effort basis, and MUST NOT be interpreted as permanent or reliable storage by clients. This event retention is limited to one event that all subscribers would receive, and MAY include other supplemental events that have limited distribution (for example, a event published with subscriber black/whitelisting).

A *Publisher* can request storage of a new Retained Event by setting `Publish.Options.retain|bool` to `true`. Lack of the key in `Publish.Options` MUST be interpreted as a false value. A *Broker* MAY decline to provide event retention on certain topics by ignoring the `Publish.Options.retain` value. Brokers that allow event retention on the given topic MUST set the topic Retained Event to this if it were eligible to be published on the topic.

Subscribers may request access to the Retained Event by setting `Subscribe.Options.get_retained|bool` to `true`. Lack of the key in `Subscribe.Options` MUST be interpreted as a false value. When they opt-in to receiving the Retained Event, the *Broker* MUST send the *Subscriber* the **most recent** Retained Event that they would have received if they were subscribing when it was published. The *Broker* MUST NOT send the *Subscriber* a Retained Event that they would not be eligible to receive if they were subscribing when it was published. The *Retained Event*, as sent to the subscribing client, MUST have `Event.Details.retained|bool` set to `true`, to inform subscribers that it is not an immediately new message.

Feature Announcement

Support for this feature MUST be announced by *Brokers* (role := "broker") via

```
Welcome.Details.roles.broker.features.event_retention|bool := true
```

12.9. Subscription Revocation

Feature status: **alpha**

This feature allows a *Broker* to actively revoke a previously granted subscription. To achieve this, the existing **UNSUBSCRIBED** message is extended as described below.

Feature Announcement

Support for this feature MUST be announced by *Subscribers* (role := "subscriber") and *Brokers* (role := "broker") via

```
HELLO.Details.roles.<role>.features.  
subscription_revocation|bool := true
```

If the *Subscriber* does not support `subscription_revocation`, the *Broker* MAY still revoke a subscription to support administrative functionality. In this case, the *Broker* MUST NOT send an **UNSUBSCRIBED** message to the *Subscriber*. The *Subscriber* MAY use the subscription meta event `wamp.subscription.on_unsubscribe` to determine whether a session is removed from a subscription.

Extending UNSUBSCRIBED

When revoking a subscription, the router has no request ID to reply to. So it's set to zero and another argument is appended to indicate which subscription to revoke. Optionally, a reason why the subscription was revoked is also appended.

```
[UNSUBSCRIBED, 0, Details|dict]
```

where

- Details.subscription|bool MUST be a previously issued subscription ID.
- Details.reason|string MAY provide a reason as to why the subscription was revoked.

Example

```
[35, 0, {"subscription": 1293722, "reason": "no longer authorized"}]
```

12.10. Session Testament

When a WAMP client disconnects, or the WAMP session is destroyed, it may want to notify other subscribers or publish some fixed data. Since a client may disconnect uncleanly, this can't be done reliably by them. A *Testament*, however, set on the server, can be reliably sent by the *Broker* once either the WAMP session has detached or the client connection has been lost, and allows this functionality. It can be triggered when a Session is either detached (the client has disconnected from it, or frozen it, in the case of Session Resumption) or destroyed (when the WAMP session no longer exists on the server).

This allows clients that otherwise would not be able to know when other clients disconnect get a notification (for example, by using the WAMP Session Meta API) with a format the disconnected client chose.

Feature Announcement

Support for this feature MUST be announced by *Dealers* (role := "dealer") via

```
HELLO.Details.roles.dealer.features.  
testament_meta_api|bool := true
```

Testament Meta Procedures

A *Client* can call the following procedures to set/flush Testaments:

- wamp.session.add_testament to add a Testament which will be published on a particular topic when the Session is detached or destroyed.
- wamp.session.flush_testaments to remove the Testaments for that Session, either for when it is detached or destroyed.

wamp.session.add_testament

Adds a new testament:

Positional arguments

1. `topic|uri` - the topic to publish the event on
2. `args|list` - positional arguments for the event
3. `kwargs|dict` - keyword arguments for the event

Keyword arguments

1. `publish_options|dict` - options for the event when it is published -- see `Publish.Options`. Not all options may be honoured (for example, `acknowledge`). By default, there are no options.
2. `scope|string` - When the testament should be published. Valid values are `detached` (when the WAMP session is detached, for example, when using Event Retention) or `destroyed` (when the WAMP session is finalized and destroyed on the Broker). Default **MUST** be `destroyed`.

`wamp.session.add_testament` does not return a value.

wamp.session.flush_testaments

Removes testaments for the given scope:

Keyword arguments

1. `scope|string` - Which set of testaments to be removed. Valid values are the same as `wamp.session.add_testament`, and the default **MUST** be `destroyed`.

`wamp.session.flush_testaments` does not return a value.

Testaments in Use

A *Client* that wishes to send some form of data when their *Session* ends unexpectedly or their *Transport* becomes lost can set a testament using the WAMP Testament Meta API, when a *Router* supports it. For example, a client may call `add_testament` (this example uses the implicit scope option of `destroyed`):

```
yield self.call('wamp.session.add_testament',
               'com.myapp.mytopic', ['Seeya!'], {'my_name': 'app1'})
```

The *Router* will then store this information on the WAMP Session, either in a detached or destroyed bucket, in the order they were added. A client **MUST** be able to set multiple testaments per-scope. If the *Router* does not support Session Resumption (therefore removing the distinction between a detached and destroyed session), it **MUST** still use these two separate buckets to allow `wamp.session.flush_testaments` to work.

When a *Session* is *detached*, the *Router* will inspect it for any Testaments in the detached scope, and publish them in the order that the Router received them, on the specified topic, with the specified arguments, keyword arguments, and publish options. The *Router* MAY ignore publish options that do not make sense for a Testament (for example, acknowledged publishes).

When a *Session* is going to be *destroyed*, the *Router* will inspect it for any Testaments in the destroyed scope, and publish them in the same way as it would for the detached scope, in the order that they were received.

A *Router* that does not allow Session Resumption MUST send detached-scope Testaments before destroyed-scope Testaments.

A *Client* can also clear testaments if the information is no longer relevant (for example, it is shutting down completely cleanly). For example, a client may call `wamp.session.flush_testaments`:

```
yield self.call('wamp.session.flush_testaments', scope='detached')
yield self.call('wamp.session.flush_testaments', scope='destroyed')
```

The *Router* will then flush all Testaments stored for the given scope.

13. Authentication Methods

Authentication is a complex area. Some applications might want to leverage authentication information coming from the transport underlying WAMP, e.g. HTTP cookies or TLS certificates.

Some transports might imply trust or implicit authentication by their very nature, e.g. Unix domain sockets with appropriate file system permissions in place.

Other application might want to perform their own authentication using external mechanisms (completely outside and independent of WAMP).

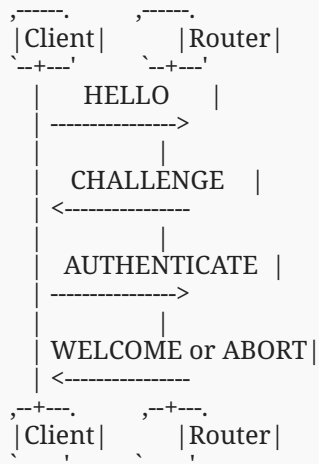
Some applications might want to perform their own authentication schemes by using basic WAMP mechanisms, e.g. by using application-defined remote procedure calls.

And some applications might want to use a transport independent scheme, nevertheless predefined by WAMP.

WAMP-level Authentication

The message flow between Clients and Routers for establishing and tearing down sessions MAY involve the following messages which authenticate a session:

1. CHALLENGE
2. AUTHENTICATE



Concrete use of **CHALLENGE** and **AUTHENTICATE** messages depends on the specific authentication method.

See [WAMP Challenge-Response Authentication](#) or [ticket authentication](#) for the use in these authentication methods.

If two-factor authentication is desired, then two subsequent rounds of **CHALLENGE** and **RESPONSE** may be employed.

CHALLENGE

An authentication **MAY** be required for the establishment of a session. Such requirement **MAY** be based on the Realm the connection is requested for.

To request authentication, the Router **MUST** send a **CHALLENGE** message to the *Endpoint*.

```
[CHALLENGE, AuthMethod | string, Extra | dict]
```

AUTHENTICATE

In response to a **CHALLENGE** message, the Client **MUST** send an **AUTHENTICATE** message.

```
[AUTHENTICATE, Signature | string, Extra | dict]
```

If the authentication succeeds, the Router **MUST** send a **WELCOME** message, else it **MUST** send an **ABORT** message.

Transport-level Authentication

Cookie-based Authentication

When running WAMP over WebSocket, the transport provides HTTP client cookies during the WebSocket opening handshake. The cookies can be used to authenticate one peer (the client) against the other (the server). The other authentication direction cannot be supported by cookies.

This transport-level authentication information may be forwarded to the WAMP level within `HELLO.Details.transport.auth|any` in the client-to-server direction.

TLS Certificate Authentication

When running WAMP over a TLS (either secure WebSocket or raw TCP) transport, a peer may authenticate to the other via the TLS certificate mechanism. A server might authenticate to the client, and a client may authenticate to the server (TLS client-certificate based authentication).

This transport-level authentication information may be forwarded to the WAMP level within `HELLO.Details.transport.auth|any` in both directions (if available).

13.1. Ticket-based Authentication

With *Ticket-based authentication*, the client needs to present the server an authentication "ticket" - some magic value to authenticate itself to the server.

This "ticket" could be a long-lived, pre-agreed secret (e.g. a user password) or a short-lived authentication token (like a Kerberos token). WAMP does not care or interpret the ticket presented by the client.

Caution: This scheme is extremely simple and flexible, but the resulting security may be limited. E.g., the ticket value will be sent over the wire. If the transport WAMP is running over is not encrypted, a man-in-the-middle can sniff and possibly hijack the ticket. If the ticket value is reused, that might enable replay attacks.

A typical authentication begins with the client sending a HELLO message specifying the ticket method as (one of) the authentication methods:

```
[1, "realm1",
 {
   "roles": ...,
   "authmethods": ["ticket"],
   "authid": "joe"
 }
]
```

The `HELLO.Details.authmethods|list` is used by the client to announce the authentication methods it is prepared to perform. For Ticket-based, this MUST include "ticket".

The `HELLO.Details.authid|string` is the authentication ID (e.g. username) the client wishes to authenticate as. For Ticket-based authentication, this MUST be provided.

If the server is unwilling or unable to perform Ticket-based authentication, it'll either skip forward trying other authentication methods (if the client announced any) or send an ABORT message.

If the server is willing to let the client authenticate using a ticket and the server recognizes the provided authid, it'll send a CHALLENGE message:

```
[4, "ticket", {}]
```

The client will send an AUTHENTICATE message containing a ticket:

```
[5, "secret!!!", {}]
```

The server will then check if the ticket provided is permissible (for the authid given).

If the authentication succeeds, the server will finally respond with a WELCOME message:

```
[2, 3251278072152162,
 {
  "authid": "joe",
  "authrole": "user",
  "authmethod": "ticket",
  "authprovider": "static",
  "roles": ...
 }
]
```

where

1. authid|string: The authentication ID the client was (actually) authenticated as.
2. authrole|string: The authentication role the client was authenticated for.
3. authmethod|string: The authentication method, here "ticket"
4. authprovider|string: The actual provider of authentication. For Ticket-based authentication, this can be freely chosen by the app, e.g. static or dynamic.

The WELCOME.Details again contain the actual authentication information active. If the authentication fails, the server will response with an ABORT message.

13.2. Challenge Response Authentication

WAMP Challenge-Response ("WAMP-CRA") authentication is a simple, secure authentication mechanism using a shared secret. The client and the server share a secret. The secret never travels the wire, hence WAMP-CRA can be used via non-TLS connections. The actual pre-sharing of the secret is outside the scope of the authentication mechanism.

A typical authentication begins with the client sending a HELLO message specifying the wampcra method as (one of) the authentication methods:

```
[1, "realm1",
 {
   "roles": ...,
   "authmethods": ["wampcra"],
   "authid": "peter"
 }
]
```

The `HELLO.Details.authmethods|list` is used by the client to announce the authentication methods it is prepared to perform. For WAMP-CRA, this **MUST** include "wampcra".

The `HELLO.Details.authid|string` is the authentication ID (e.g. username) the client wishes to authenticate as. For WAMP-CRA, this **MUST** be provided.

If the server is unwilling or unable to perform WAMP-CRA authentication, it **MAY** either skip forward trying other authentication methods (if the client announced any) or send an ABORT message.

If the server is willing to let the client authenticate using WAMP-CRA, and the server recognizes the provided authid, it **MUST** send a CHALLENGE message:

```
[4, "wampcra",
 {
   "challenge": "{ \"nonce\": \"LHRTC9zeOIrt_9U3\",
   \"authprovider\": \"userdb\", \"authid\": \"peter\",
   \"timestamp\": \"2014-06-22T16:36:25.448Z\",
   \"authrole\": \"user\", \"authmethod\": \"wampcra\",
   \"session\": 3251278072152162}"
 }
]
```

The `CHALLENGE.Details.challenge|string` is a string the client needs to create a signature for. The string **MUST BE** a JSON serialized object which **MUST** contain:

1. `authid|string`: The authentication ID the client will be authenticated as when the authentication succeeds.
2. `authrole|string`: The authentication role the client will be authenticated as when the authentication succeeds.
3. `authmethod|string`: The authentication methods, here "wampcra"
4. `authprovider|string`: The actual provider of authentication. For WAMP-CRA, this can be freely chosen by the app, e.g. userdb.
5. `nonce|string`: A random value.
6. `timestamp|string`: The UTC timestamp (ISO8601 format) the authentication was started, e.g. 2014-06-22T16:51:41.643Z.

7. `session|int`: The WAMP session ID that will be assigned to the session once it is authenticated successfully.

The client needs to compute the signature as follows:

```
signature := HMAC[SHA256]_{secret} (challenge)
```

That is, compute the HMAC-SHA256 using the shared secret over the challenge.

After computing the signature, the client will send an `AUTHENTICATE` message containing the signature, as a base64-encoded string:

```
[5, "gir1mSx+deCDUV7wRM5SGIn/+R/ClqLZuH4m7FJeBVI=", {}]
```

The server will then check if

- the signature matches the one expected
- the `AUTHENTICATE` message was sent in due time

If the authentication succeeds, the server will finally respond with a `WELCOME` message:

```
[2, 3251278072152162,
 {
   "authid": "peter",
   "authrole": "user",
   "authmethod": "wampcra",
   "authprovider": "userdb",
   "roles": ...
 }
]
```

The `WELCOME.Details` again contain the actual authentication information active.

If the authentication fails, the server will response with an `ABORT` message.

Server-side Verification

The challenge sent during WAMP-CRA contains

1. random information (the nonce) to make WAMP-CRA robust against replay attacks
2. timestamp information (the timestamp) to allow WAMP-CRA timeout on authentication requests that took too long
3. session information (the `session`) to bind the authentication to a WAMP session ID
4. all the authentication information that relates to authorization like `authid` and `authrole`

Three-legged Authentication

The signing of the challenge sent by the server usually is done directly on the client. However, this is no strict requirement.

E.g. a client might forward the challenge to another party (hence the "three-legged") for creating the signature. This can be used when the client was previously already authenticated to that third party, and WAMP-CRA should run piggy packed on that authentication.

The third party would, upon receiving a signing request, simply check if the client is already authenticated, and if so, create a signature for WAMP-CRA.

In this case, the secret is actually shared between the WAMP server who wants to authenticate clients using WAMP-CRA and the third party server, who shares a secret with the WAMP server.

This scenario is also the reason the challenge sent with WAMP-CRA is not simply a random value, but a JSON serialized object containing sufficient authentication information for the third party to check.

Password Salting

WAMP-CRA operates using a shared secret. While the secret is never sent over the wire, a shared secret often requires storage of that secret on the client and the server - and storing a password verbatim (unencrypted) is not recommended in general.

WAMP-CRA allows the use of salted passwords following the [PBKDF2](#) key derivation scheme. With salted passwords, the password itself is never stored, but only a key derived from the password and a password salt. This derived key is then practically working as the new shared secret.

When the password is salted, the server will during WAMP-CRA send a CHALLENGE message containing additional information:

```
[4, "wampcra",
 {
   "challenge": "{ \"nonce\": \"LHRTC9zeOIrt_9U3\",
     \"authprovider\": \"userdb\", \"authid\": \"peter\",
     \"timestamp\": \"2014-06-22T16:36:25.448Z\",
     \"authrole\": \"user\", \"authmethod\": \"wampcra\",
     \"session\": 3251278072152162}",
   "salt": "salt123",
   "keylen": 32,
   "iterations": 1000
 }
]
```

The CHALLENGE.Details.salt|string is the password salt in use. The CHALLENGE.Details.keylen|int and CHALLENGE.Details.iterations|int are parameters for the PBKDF2 algorithm.

13.3. Salted Challenge Response Authentication

The WAMP Salted Challenge Response Authentication Mechanism ("WAMP-SCRAM"), is a password-based authentication method where the shared secret is neither transmitted nor stored as cleartext. WAMP-SCRAM is based on [RFC5802](#) (*Salted Challenge Response Authentication Mechanism*) and [RFC7677](#) (*SCRAM-SHA-256 and SCRAM-SHA-256-PLUS*).

WAMP-SCRAM supports the Argon2 ([draft-irtf-cfrg-argon2](#)) password-based key derivation function, a memory-hard algorithm intended to resist cracking on GPU hardware. PBKDF2 ([RFC2898](#)) is also supported for applications that are required to use primitives currently approved by cryptographic standards.

Security Considerations

With WAMP-SCRAM, if the authentication database is stolen, an attacker cannot impersonate a user unless they guess the password offline by brute force.

In the event that the server's authentication database is stolen, and the attacker either eavesdrops on one authentication exchange or impersonates a server, the attacker gains the ability to impersonate that particular user on that server. If the same salt is used on other servers, the attacker would gain the ability to impersonate that user on all servers using the same salt. That's why it's important to use a per-user random salt.

An eavesdropper that captures a user authentication exchange has enough information to mount an offline, brute-force dictionary attack for that particular user. If passwords are sufficiently strong, the cost/time needed to crack a password becomes prohibitive.

Note that when HTML/JavaScript assets are served to a web browser, WAMP-SCRAM does not safeguard against a man-in-the-middle tampering with those assets. Those assets could be tampered with in a way that captures the user's password and sends it to the attacker.

In light of the above security concerns, a secure TLS transport is therefore advised to prevent such attacks. The channel binding feature of SCRAM can be used to ensure that the TLS endpoints are the same between client and router.

Deviations from RFC5802

1. To simplify parsing, SCRAM attributes in the authentication exchange messages are encoded as members of the Options/Details objects without escaping the , and = characters. However, the AuthMessage used to compute the client and server signatures DOES use the exact syntax specified in [RFC5802, section 7](#). This makes it possible to use existing test vectors to verify WAMP-SCRAM implementations.
2. Hashing based on the weaker SHA-1 specified in [RFC5802](#) is intentionally not supported by WAMP-SCRAM, in favor of the stronger SHA-256 specified in [RFC7677](#).
3. The [Argon2](#) key derivation function MAY be used instead of PBKDF2.

4. Nonces are required to be base64-encoded, which is stricter than the printable syntax specification of [RFC5802](#).
5. The "y" channel binding flag is not used as there is currently no standard way for WAMP routers to announce channel binding capabilities.
6. The use of `authzid` for user impersonation is not supported.

authmethod Type String

"wamp-scam" SHALL be used as the `authmethod` type string for WAMP-SCRAM authentication. Announcement by routers of WAMP-SCRAM support is outside the scope of this document.

Base64 encoding

Base64 encoding of octet strings is restricted to canonical form with no whitespace, as defined in [RFC4648](#) (*The Base16, Base32, and Base64 Data Encodings*).

Nonces

In WAMP-SCRAM, a *nonce* (number used once) is a base64-encoded sequence of random octets. It SHOULD be of sufficient length to make a replay attack unfeasible. A length of 16 octets (128 bits) is recommended for each of the client and server-generated nonces.

See [RFC4086](#) (*Randomness Requirements for Security*) for best practices concerning randomness.

Salts

A *salt* is a base64-encoded sequence of random octets.

To prevent rainbow table attacks in the event of database theft, the salt MUST be generated randomly by the server **for each user**. The random salt is stored with each user record in the authentication database.

Username/Password String Normalization

Username and password strings SHALL be normalized according to the *SASLprep* profile described in [RFC4013](#), using the *stringprep* algorithm described in [RFC3454](#).

While SASLprep preserves the case of usernames, the server MAY choose to perform case insensitive comparisons when searching for a username in the authentication database.

Channel Binding

Channel binding is a feature that allows a higher layer to establish that the other end of an underlying secure channel is bound to its higher layer counterpart. See [RFC5056](#) (*On the Use of Channel Bindings*) for an in-depth discussion.

[RFC5929](#) defines binding types for use with TLS transports, of which `tls-unique` and `tls-server-end-point` are applicable for WAMP-SCRAM. For each channel binding type, there is a corresponding definition of the *channel binding data* that must be sent in response to the authentication challenge.

Negotiation and announcement of channel binding is outside the scope of this document. [RFC5929 section 6](#) recommends that application protocols use `tls-unique` exclusively, except perhaps where server-side proxies are commonly deployed.

Note that WAMP-SCRAM channel binding is not generally possible with web browser clients due to the lack of a suitable API for this purpose.

The `tls-unique` Channel Binding Type

The `tls-unique` channel binding type allows the WAMP layer to establish that the other peer is authenticating over the same, unique TLS connection. The channel binding data for this type corresponds to the bytes of the first TLS Finished message, as described in [RFC5929, section 3](#). [RFC5929 section 10.2](#) addresses the concern of disclosing this data over the TLS channel (in short, the TLS Finished message would already be visible to eavesdroppers).

To safeguard against the *triple handshake attack* described in [RFC7627](#), this channel binding type MUST be used over a TLS channel that uses the *extended master secret* extension, or over a TLS channel where session resumption is not permitted.

The `tls-server-end-point` Channel Binding Type

The `tls-server-end-point` channel binding type allows the WAMP layer to establish that the other peer is authenticating over a TLS connection to a server having been issued a Public Key Infrastructure Certificate. The channel binding data for this type is a hash of the TLS server's certificate, computed as described in [RFC5929, section 4.1](#). The certificate is hashed to accommodate memory-constrained implementations.

Authentication Exchange

WAMP-SCRAM uses a single round of challenge/response pairs after the client authentication request and before the authentication outcome.

The mapping of RFC5802 messages to WAMP messages is as follows:

SCRAM Message	WAMP Message
client-first-message	HELLO
server-first-message	CHALLENGE
client-final-message	AUTHENTICATE
server-final-message with verifier	WELCOME

SCRAM Message	WAMP Message
server-final-message with server-error	ABORT

*Table 9**Initial Client Authentication Message*

WAMP-SCRAM authentication begins with the client sending a HELLO message specifying the wamp-scam method as (one of) the authentication methods:

```
[1, "realm1",
 {
   "roles": ...,
   "authmethods": ["wamp-scam"],
   "authid": "user",
   "authextra":
     {
       "nonce": "egVDf3DMJh0=",
       "channel_binding": null
     }
 }
]
```

where:

1. authid | string: The identity of the user performing authentication. This corresponds to the username parameter in RFC5802.
2. authextra.nonce | string: A base64-encoded sequence of random octets, generated by the client. See [Nonces](#).
3. authextra.channel_binding | string: Optional string containing the desired channel binding type. See [Channel Bindings](#).

Upon receiving the HELLO message, the server MUST terminate the authentication process by sending an ABORT message under any of the following circumstances:

- The server does not support the WAMP-SCRAM authmethods, and there are no other methods left that the server supports for this authid.
- The the server does not support the requested channel_binding type.
- (Optional) The server does not recognize the given authid. In this case, the server MAY proceed with a mock CHALLENGE message to avoid leaking information on the existence of usernames. This mock CHALLENGE SHOULD contain a generated salt value that is always the same for a given authid, otherwise an attacker may discover that the user doesn't actually exist.

Initial Server Authentication Message

If none of the above failure conditions apply, and the server is ready to let the client authenticate using WAMP-SCRAM, then it SHALL send a CHALLENGE message:

```
[4, "wamp-scram",
{
  "nonce": "egVDf3DMJh0=SBmkFIh7sSo=",
  "salt": "aBc+fx0NAVA=",
  "kdf": "pbkdf2",
  "iterations": 4096,
  "memory": null
}]
```

where:

1. nonce|string: A server-generated nonce that is appended to the client-generated nonce sent in the previous HELLO message. See [Nonces](#).
2. salt|string: The base64-encoded salt for this user, to be passed to the key derivation function. This value is stored with each user record in the authentication database. See [Salts](#).
3. kdf: The key derivation function (KDF) used to hash the password. This value is stored with each user record in the authentication database. See [Key Derivation Functions](#).
4. iterations|integer: The execution time cost factor to use for generating the SaltedPassword hash. This value is stored with each user record in the authentication database.
5. memory|integer: The memory cost factor to use for generating the SaltedPassword hash. This is only used by the Argon2 key derivation function, where it is stored with each user record in the authentication database.

The client MUST respond with an ABORT message if CHALLENGE.Details.nonce does not begin with the client nonce sent in HELLO.Details.nonce.

The client SHOULD respond with an ABORT message if it detects that the cost parameters are unusually low. Such low-cost parameters could be the result of a rogue server attempting to obtain a weak password hash that can be easily cracked. What constitutes unusually low parameters is implementation-specific and is not covered by this document.

Final Client Authentication Message

Upon receiving a valid CHALLENGE message, the client SHALL respond with an AUTHENTICATE message:

```
[5, "dHzbZapWik4jUhN+Ute9ytag9zjfMHgsqmmiz7AndVQ=",
{
  "nonce": "egVDf3DMJh0=SBmkFIh7sSo=",
  "channel_binding": null,
  "cbind_data": null
}]
```

where:

1. `Signature|string` argument: The base64-encoded `ClientProof`, computed as described in the [SCRAM-Algorithms](#) section.
2. `nonce|string`: The concatenated client-server nonce from the previous CHALLENGE message.
3. `channel_binding|string`: Optional string containing the channel binding type that was sent in the original HELLO message.
4. `cbind_data|string`: Optional base64-encoded channel binding data. MUST be present if and only if `channel_binding` is not null. The format of the binding data is dependent on the binding type. See [Channel Binding](#).

Upon receiving the AUTHENTICATE message, the server SHALL then check that:

- The AUTHENTICATE message was received in due time.
- The `ClientProof` passed via the `Signature|string` argument is validated against the `StoredKey` and `ServerKey` stored in the authentication database. See [SCRAM Algorithms](#).
- `nonce` matches the one previously sent via CHALLENGE.
- The `channel_binding` matches the one sent in the HELLO message.
- The `cbind_data` sent by the client matches the channel binding data that the server sees on its side of the channel.

Final Server Authentication Message - Success

If the authentication succeeds, the server SHALL finally respond with a WELCOME message:

```
[2, 3251278072152162,
 {
  "authid": "user",
  "authrole": "frontend",
  "authmethod": "wamp-scam",
  "authprovider": "static",
  "roles": ...,
  "authextra":
  {
    "verifier":
    "v=6rriTRBi23WpRR/wtup+mMhUZUn/dB5nLTJRsjl95G4="
  }
 }
]
```

where:

1. `authid|string`: The authentication ID the client was actually authenticated as.
2. `authrole|string`: The authentication role the client was authenticated for.
3. `authmethod|string`: The authentication method, here "wamp-scam".
4. `authprovider|string`: The actual provider of authentication. For WAMP-SCRAM authentication, this can be freely chosen by the app, e.g. static or dynamic.

5. `authextra.verifier|string`: The base64-encoded `ServerSignature`, computed as described in the [SCRAM Algorithms](#) section.

The client SHOULD check the verifier for mutual authentication, terminating the session if invalid.

Final Server Authentication Message - Failure

If the authentication fails, the server SHALL respond with an ABORT message.

The server MAY include a SCRAM-specific error string in the ABORT message as a `Details.scram` attribute. SCRAM error strings are listed in [RFC5802, section 7](#), under `server-error-value`.

SCRAM Algorithms

This section is non-normative.

[RFC5802](#) specifies the algorithms used to compute the `ClientProof`, `ServerSignature`, `ServerKey`, and `StoredKey` values referenced by this document. Those algorithms are summarized here in pseudocode for reference.

Notation

- `"="`: The variable on the left-hand side is the result of the expression on the right-hand side.
- `"+"`: String concatenation.
- `IsNull(attribute, value, else)`: If the given attribute is absent or null, evaluates to the given value, otherwise evaluates to the given else value.
- `Decimal(integer)`: The decimal string representation of the given integer.
- `Base64(octets)`: Base64 encoding of the given octet sequence, restricted to canonical form with no whitespace, as defined in [RFC4648](#).
- `UnBase64(str)`: Decode the given Base64 string into an octet sequence.
- `Normalize(str)`: Normalize the given string using the SASLprep profile [RFC4013](#) of the "stringprep" algorithm [RFC3454](#).
- `XOR`: The exclusive-or operation applied to each octet of the left and right-hand-side octet sequences.
- `SHA256(str)`: The SHA-256 cryptographic hash function.
- `HMAC(key, str)`: Keyed-hash message authentication code, as defined in [RFC2104](#), with SHA-256 as the underlying hash function.
- `KDF(str, salt, params...)`: One of the supported key derivations function, with the output key length the same as the SHA-256 output length (32 octets). `params...` are the additional parameters that are applicable for the function: iterations and memory.
- `Escape(str)`: Replace every occurrence of `"`, `,` and `=` in the given string with `"=2C"` and `"=3D"` respectively.

Data Stored on the Server

For each user, the server needs to store:

1. A random, per-user salt.
2. The type string corresponding to the key derivation function (KDF) used to hash the password (e.g. "argon2id13"). This is needed to handle future revisions of the KDF, as well as allowing migration to stronger KDFs that may be added to WAMP-SCRAM in the future. This may also be needed if the KDF used during user registration is configurable or selectable on a per-user basis.
3. Parameters that are applicable to the key derivation function : iterations and possibly memory.
4. The StoredKey.
5. The ServerKey.

where StoredKey and ServerKey are computed as follows:

```
SaltedPassword = KDF(Normalize(password), salt, params...)
ClientKey      = HMAC(SaltedPassword, "Client Key")
StoredKey      = SHA256(ClientKey)
ServerKey      = HMAC(SaltedPassword, "Server Key")
```

Note that "Client Key" and "Server Key" are string literals.

The manner in which the StoredKey and ServerKey are shared with the server during user registration is outside the scope of SCRAM and this document.

AuthMessage

In SCRAM, AuthMessage is used for computing ClientProof and ServerSignature. AuthMessage is computed using attributes that were sent in the first three messages of the authentication exchange.

```
ClientFirstBare = "n=" + Escape(HELLO.Details.authid) + "," +  
    "r=" + HELLO.Details.authextra.nonce  
  
ServerFirst = "r=" + CHALLENGE.Details.nonce + "," +  
    "s=" + CHALLENGE.Details.salt + "," +  
    "i=" + Decimal(CHALLENGE.Details.iterations)  
  
CBindName = AUTHENTICATE.Extra.channel_binding  
CBindData = AUTHENTICATE.Extra.cbind_data  
CBindFlag = IfNull(CBindName, "n", "p=" + CBindName)  
CBindInput = CBindFlag + "," +  
    IfNull(CBindData, "", UnBase64(CBindData))  
  
ClientFinalNoProof = "c=" + Base64(CBindInput) + "," +  
    "r=" + AUTHENTICATE.Extra.nonce  
  
AuthMessage = ClientFirstBare + "," + ServerFirst + "," +  
    ClientFinalNoProof
```

ClientProof

ClientProof is computed by the client during the authentication exchange as follows:

```
SaltedPassword = KDF(Normalize(password), salt, params...)  
ClientKey      = HMAC(SaltedPassword, "Client Key")  
StoredKey      = SHA256(ClientKey)  
ClientSignature = HMAC(StoredKey, AuthMessage)  
ClientProof    = ClientKey XOR ClientSignature
```

The ClientProof is then sent to the server, base64-encoded, via the AUTHENTICATE.Signature argument.

The server verifies the ClientProof by computing the RecoveredStoredKey and comparing it to the actual StoredKey:

```
ClientSignature = HMAC(StoredKey, AuthMessage)  
RecoveredClientKey = ClientSignature XOR ReceivedClientProof  
RecoveredStoredKey = SHA256(RecoveredClientKey)
```

Note that the client MAY cache the ClientKey and StoredKey (or just SaltedPassword) to avoid having to perform the expensive KDF computation for every authentication exchange. Storing these values securely on the client is outside the scope of this document.

ServerSignature

ServerSignature is computed by the server during the authentication exchange as follows:

```
ServerSignature = HMAC(ServerKey, AuthMessage)
```

The ServerSignature is then sent to the client, base64-encoded, via the WELCOME.Details.authextra.verifier attribute.

The client verifies the ServerSignature by computing it and comparing it with the ServerSignature sent by the server:

```
ServerKey      = HMAC(SaltedPassword, "Server Key")
ServerSignature = HMAC(ServerKey, AuthMessage)
```

Key Derivation Functions

SCRAM uses a password-based key derivation function (KDF) to hash user passwords. WAMP-SCRAM supports both [Argon2](#) and [PBKDF2](#) as the KDF. Argon2 is recommended because of its memory hardness and resistance against GPU hardware. PBKDF2, which does not feature memory hardness, is also supported for applications that are required to use primitives currently approved by cryptographic standards.

The following table maps the CHALLENGE.Details.kdf type string to the corresponding KDF.

KDF type string	Function
"argon2id13"	Argon2id variant of Argon2, version 1.3
"pbkdf2"	PBKDF2

Table 10

To promote interoperability, WAMP-SCRAM client/server implementations SHOULD support both of the above KDFs. During authentication, there is no "negotiation" of the KDF, and the client MUST use the same KDF than the one used to create the keys stored in the authentication database.

Which KDF is used to hash the password during user registration is up to the application and/or server implementation, and is not covered by this document. Possibilities include:

- making the KDF selectable at runtime during registration,
- making the KDF statically configurable on the server, or,
- hard-coding the KDF selection on the server.

Argon2

The Argon2 key derivation function, proposed in [draft-irtf-cfrg-argon2](#), is computed using the following parameters:

- CHALLENGE.Details.salt as the cryptographic salt,

- CHALLENGE.Details.iterations as the number of iterations,
- CHALLENGE.Details.memory as the memory size (in kibibytes),
- 1 as the parallelism parameter,
- Argon2id as the algorithm variant, and,
- 32 octets as the output key length.

For WAMP-SCRAM, the parallelism parameter is fixed to 1 due to the password being hashed on the client side, where it is not generally known how many cores/threads are available on the client's device.

Section 4 of the Argon2 internet draft recommends the general procedure for selecting parameters, of which the following guidelines are applicable to WAMP-SCRAM:

- A 128-bit salt is recommended, which can be reduced to 64-bit if space is limited.
- The memory parameter is to be configured to the maximum amount of memory usage that can be tolerated on client devices for computing the hash.
- The iterations parameter is to be determined experimentally so that execution time on the client reaches the maximum that can be tolerated by users during authentication. If the execution time is intolerable with iterations = 1, then reduce the memory parameter as needed.

PBKDF2

The PBKDF2 key derivation function, defined in [RFC2898](#), is used with SHA-256 as the pseudorandom function (PRF).

The PDBKDF2 hash is computed using the following parameters:

- CHALLENGE.Details.salt as the cryptographic salt,
- CHALLENGE.Details.iterations as the iteration count, and,
- 32 octets as the output key length (dkLen), which matches the SHA-256 output length.

[RFC2898 section 4.1](#) recommends at least 64 bits for the salt.

The iterations parameter SHOULD be determined experimentally so that execution time on the client reaches the maximum that can be tolerated by users during authentication. [RFC7677 section 4](#) recommends an iteration count of at least 4096, with a significantly higher value on non-mobile clients.

13.4. Cryptosign-based Authentication

WAMP-Cryptosign is a WAMP authentication method based on *public-private key cryptography*. Specifically, it is based on [Ed25519](#) digital signatures as described in [[RFC8032](#)].

Ed25519 is an [elliptic curve signature scheme](#) that instantiates the Edwards-curve Digital Signature Algorithm (EdDSA) with elliptic curve parameters which are equivalent to [Curve25519](#). **Curve25519** is a [SafeCurve](#), which means it is easy to implement and avoid security issues

resulting from common implementation challenges and bugs. Ed25519 is intended to operate at around the 128-bit security level, and there are robust native implementations available as open-source, e.g. [libsodium](#), which can be used from script languages, e.g. [PyNaCl](#).

An implementation of *WAMP-Cryptosign* MUST provide

- [Client Authentication](#)

and MAY implement one or more of

- [TLS Channel Binding](#)
- [Router Authentication](#)
- [Trustroots and Certificates](#)
- [Remote Attestation](#)

The following sections describe each of above features of *WAMP-Cryptosign*.

Examples of complete authentication message exchanges can be found at the end of this chapter in [Example Message Exchanges](#).

In WAMP, the following **cryptographic primitives** are used with *WAMP-Cryptosign* authentication:

Elliptic Curves:

SECG	Usage in WAMP
secp256r1	Transport Encryption (WAMP transport encryption)
curve25519	Session Authentication (WAMP-Cryptosign authentication)
secp256k1	Data Signatures (WAMP-Cryptosign certificates, WAMP E2E encryption)

Table 11

- [RFC4492: Elliptic Curve Cryptography \(ECC\) Cipher Suites for Transport Layer Security \(TLS\)](#)
- [RFC7748: Elliptic Curves for Security](#)

Hash Functions:

SECG	Usage in WAMP
sha256	Session Authentication (WAMP-Cryptosign authentication)
keccak256	Data Signatures (WAMP-Cryptosign certificates, WAMP E2E encryption)

Table 12

Note that sha256 refers to the SHA-2 algorithm, while sha3-256 is a different algorithm referring to SHA-3.

Signature Schemes:

SECG	Usage in WAMP
ed25519	Session Authentication (WAMP-Cryptosign Authentication)
ecdsa	Data Signatures (Ethereum, WAMP-Cryptosign Certificates, WAMP-E2E)

Table 13

13.4.1. Client Authentication

A *Client* is authenticated to a *Router* by:

1. sending a HELLO, announcing its public key
2. signing a (random) challenge received in CHALLENGE with its private key
3. let the router verify the signature, proofing the client actually controls the private key, and thus the authenticity of the client as identified by the public key
4. let the router admit the client to a realm under a role, based on the public key

Thus, the client is identified using its public key, and the *Router* needs to know said public key and its desired realm and role in advance.

A *Client* for which the *Router* does not previously know the client's public key MAY use the [Trustroots and Certificates](#) feature to trust a *Client* based on an additional certificate presented by the client.

A *Router* is optionally (see [Router Authentication](#)) authenticated to a *Client* by:

1. client includes a (random) HELLO.Details.challenge | string
2. the router sends the signature as part of its challenge to the client, in CHALLENGE.extra.signature | string

Again, in this case, the *Router* includes a trustroot and certificate for the client to verify.

13.4.1.1. Computing the Signature

The challenge sent by the router is a 32 bytes random value, encoded as a Hex string in CHALLENGE.extra.challenge | string.

When no channel binding is active, the Ed25519 signature over the 32 bytes message MUST be computed using the WAMP-Cryptosign *private key* of the authenticating client.

When channel binding is active, the challenge MUST first be XOR'ed bitwise with the channel ID, e.g. the 32 bytes from TLS with channel binding "tls-unique", and the resulting message (which again has length 32 bytes) MUST be signed using the WAMP-Cryptosign *private key* of the authenticating client.

The client MUST return the concatenation of the signature and the message signed (96 bytes) in the AUTHENTICATE message.

13.4.1.2. Example Message Flow

A typical authentication begins with the client sending a HELLO message specifying the cryptosign method as (one of) the authentication methods:

```
[1, "realm1", {
  "roles": { /* see below */ },
  "authmethods": ["cryptosign"],
  "authid": "client01@example.com",
  "authextra": {
    "pubkey": "545efb0a2192db8d43f118e9bf9aee081466e1ef36c708b96ee6f62dddad9122"
  }
}]
```

The HELLO.Details.authmethods|list is used by the client to announce the authentication methods it is prepared to perform. For WAMP-Cryptosign, this MUST include "cryptosign".

The HELLO.Details.authid|string is the authentication ID (e.g. username) the client wishes to authenticate as. For WAMP-Cryptosign authentication, this MAY be provided. If no authid is provided, the router SHOULD automatically chose and assign an authid (e.g. the Hex encode public key).

The HELLO.Details.authextra|dict contains the following members for WAMP-Cryptosign:

Field	Type	Required	Description
pubkey	string	yes	The client public key (32 bytes) as a Hex encoded string, e.g. 545efb0a2192db8d43f118e9bf9aee081466e1ef36c708b96ee6f62dddad9122
channel_binding	string	no	If TLS channel binding is in use, the TLS channel binding type, e.g. "tls-unique".
challenge	string	no	A client chosen, random challenge (32 bytes) as a Hex encoded string, which MUST be signed by the router.
trustroot	string	no	When the client includes a client certificate (see below), the Ethereum address of the trustroot of the certificate chain to be used, e.g. 0x72b3486d38E9f49215b487CeAaDF27D6acf22115, which can be a <i>Standalone Trustroot</i> or an <i>On-chain Trustroot</i> (see Trustroots)

Table 14

The client needs to announce the WAMP roles and features it supports, for example:

```
{ "callee": { "features": { "call_canceling": True,
                           "caller_identification": True,
                           "pattern_based_registration": True,
                           "progressive_call_results": True,
                           "registration_revocation": True,
                           "shared_registration": True } },
  "caller": { "features": { "call_canceling": True,
                           "caller_identification": True,
                           "progressive_call_results": True } },
  "publisher": { "features": { "publisher_exclusion": True,
                              "publisher_identification": True,
                              "subscriber_blackwhite_listing": True } },
  "subscriber": { "features": { "pattern_based_subscription": True,
                              "publisher_identification": True,
                              "subscription_revocation": True } } }
```

If the router is unwilling or unable to perform WAMP-Cryptosign authentication, it'll either skip forward trying other authentication methods (if the client announced any) or send an ABORT message.

If the router is willing to let the client authenticate using WAMP-Cryptosign and the router recognizes the provided `HELLO.Details.authextra.pubkey|string`, it'll send a CHALLENGE message:

```
[4, "cryptosign", {
  "challenge": "fa034062ad76352b53a25358854577730db82f367aa439709c91296d04a5716c",
  "channel_binding": null
}]
```

The client will send an AUTHENTICATE message containing a signature:

```
[5
'e2f0297a193b63b7a4a92028e9e2e6107f82730560d54a657bd982cb4b3151490399debbbde998e494
d3c3b2a5e2e91271291e10dee85a6cfaa127885ddd8b0afa034062ad76352b53a25358854577730db82
f367aa439709c91296d04a5716c', {}]
```

If the authentication succeeds, the server will router respond with a WELCOME message:

```
[2, 7562122397119786, {
  "authextra": {
    "x_cb_node": "intel-nuci7-27532",
    "x_cb_peer": "tcp4:127.0.0.1:49032",
    "x_cb_pid": 27637,
    "x_cb_worker": "worker001"
  },
  "authid": "client01@example.com",
  "authmethod": "cryptosign",
  "authprovider": "static",
  "authrole": "user",
  "realm": "realm1",
  "roles": { /* see below */ }
}]
```

where

1. `authid` | string: The authentication ID the client was (actually) authenticated as.
2. `authrole` | string: The authentication role the client was authenticated for.
3. `authmethod` | string: The authentication method, here "cryptosign"
4. `authprovider` | string: The actual provider of authentication. For Ticket-based authentication, this can be freely chosen by the app, e.g. static or dynamic.

The `WELCOME.Details` again contain the actual authentication information active. If the authentication fails, the router will response with an `ABORT` message.

When the authentication is successful, `WELCOME.Details.roles` | dict will announce the roles and features the router supports:

```
{ "broker": { "features": { "event_retention": True,
                           "pattern_based_subscription": True,
                           "publisher_exclusion": True,
                           "publisher_identification": True,
                           "session_meta_api": True,
                           "subscriber_blackwhite_listing": True,
                           "subscription_meta_api": True,
                           "subscription_revocation": True } },
  "dealer": { "features": { "call_canceling": True,
                           "caller_identification": True,
                           "pattern_based_registration": True,
                           "progressive_call_results": True,
                           "registration_meta_api": True,
                           "registration_revocation": True,
                           "session_meta_api": True,
                           "shared_registration": True,
                           "testament_meta_api": True } }
}
```

13.4.1.3. Test Vectors

The following test vectors allow to verify an implementation of WAMP-Cryptosign signatures. You can use `channel_id`, `private_key` and `challenge` as input, and check the computed signature matches signature.

The test vectors contain instances for both with and without a `channel_id`, which represents the TLS channel ID when using TLS with `tls-unique` channel binding.

```
test_vectors_1 = [
  {
    'channel_id': None,
    'private_key': '4d57d97a68f555696620a6d849c0ce582568518d729eb753dc7c732de2804510',
    'challenge': 'ffffffffffffffffffffffffffffffffffffffffffffffff',
    'signature':
'b32675b221f08593213737bef8240e7c15228b07028e19595294678c90d11c0cae80a357331bfc5cc9fb
71081464e6e75013517c2cf067ad566a6b7b728e5d03ffffffffffffffffffffffffffffffffffffffffffff
ff'
  },
  {
    'channel_id': None,
    'private_key': 'd511fe78e23934b3dad52fcd022974b80bd92bccc7c5cf404e46cc0a8a2f5cd',
    'challenge': 'b26c1f87c13fc1da14997f1b5a71995dff8f8be0a62fae8473c7bdbc05bfb607d',
    'signature':
'd4209ad10d5aff6bfb009d7e924795de138a63515efc7afc6b01b7fe5201372190374886a70207b0422
94af5bd64ce725cd8dceb344e6d11c09d1aaaf4d660fb26c1f87c13fc1da14997f1b5a71995dff8f8be0a62
fae8473c7bdbc05bfb607d'
  },
  {
    'channel_id': None,
    'private_key': '6e1fde9cf9e2359a87420b65a87dc0c66136e66945196ba2475990d8a0c3a25b',
    'challenge': 'b05e6b8ad4d69abf74aa3be3c0ee40ae07d66e1895b9ab09285a2f1192d562d2',
    'signature':
'7beb282184baadd08f166f16dd683b39cab53816ed81e6955def951cb2ddad1ec184e206746fd82bda0
75af03711d3d5658f8c84a76196b0fa8d1ebc92ef9f30bb05e6b8ad4d69abf74aa3be3c0ee40ae07d66e1
895b9ab09285a2f1192d562d2'
  },
  {
    'channel_id': '62e935ae755f3d48f80d4d59f6121358c435722a67e859cc0caa8b539027f2ff',
    'private_key': '4d57d97a68f555696620a6d849c0ce582568518d729eb753dc7c732de2804510',
    'challenge': 'ffffffffffffffffffffffffffffffffffffffffffffffff',
    'signature':
'9b6f41540c9b95b4b7b281c3042fa9c54cef43c842d62ea3fd6030fcb66e70b3e80d49d44c29d1635da9
348d02ec93f3ed1ef227dfb59a07b580095c2b82f80f9d16ca518aa0c2b707f2b2a609edeca73bca8dd59
817a633f35574ac6fd80d00'
  },
  {
    'channel_id': '62e935ae755f3d48f80d4d59f6121358c435722a67e859cc0caa8b539027f2ff',
    'private_key': 'd511fe78e23934b3dad52fcd022974b80bd92bccc7c5cf404e46cc0a8a2f5cd',
    'challenge': 'b26c1f87c13fc1da14997f1b5a71995dff8f8be0a62fae8473c7bdbc05bfb607d',
    'signature':
'305aaa3ac25e98f651427688b3fc43fe7d8a68a7ec1d7d61c61517c519bd4a427c3015599d83ca28b4c6
52333920223844ef0725eb5dc2febfd6af7677b73f01d0852a29b460fc92ec943242ac638a053bbacc200
512b18b30d15083cbdc9282'
  },
  {
    'channel_id': '62e935ae755f3d48f80d4d59f6121358c435722a67e859cc0caa8b539027f2ff',
    'private_key': '6e1fde9cf9e2359a87420b65a87dc0c66136e66945196ba2475990d8a0c3a25b',
    'challenge': 'b05e6b8ad4d69abf74aa3be3c0ee40ae07d66e1895b9ab09285a2f1192d562d2',
    'signature':
'ee3c7644fd8070532bc1fde3d70d742267da545d8c8f03e63bda63f1ad4214f4d2c4bfdb4eb9526def42
deeb7e31602a6ff99eba893e0a4ad4d45892ca75e608d2b75e24a189a7f78ca776ba36fc53f6c3e31c32f
251f2c524f0a44202f2902d'
  },
]
```

13.4.2. TLS Channel Binding

TLS Channel Binding is an optional feature for WAMP-Cryptosign when running on top of TLS for link encryption. The use of "channel binding" to bind authentication at application layers to secure sessions at lower layers in the network stack protects against certain attack scenarios. For more background information, please see

- [RFC5056: On the Use of Channel Bindings to Secure Channels](#)
- [Binding Security Tokens to TLS Channels](#)

A client that wishes to use TLS Channel Binding with WAMP-Cryptosign must include an attribute `channel_binding` in the `authextra` sent in `HELLO.Details`:

```
[1, 'realm1', {  
  'authextra': {  
    'channel_binding': 'tls-unique',  
    'pubkey': '545efb0a2192db8d43f118e9bf9aee081466e1ef36c708b96ee6f62dddad9122'  
  },  
  'authmethods': ['cryptosign']  
}]
```

The `channel_binding`, if present, **MUST** be a string with a value of `tls-unique` or `tls-exporter`, to specify the channel binding type that is to be used:

- `tls-unique`: [RFC5929: Channel Bindings for TLS](#)
- `tls-exporter`: [RFC9266: Channel Bindings for TLS 1.3](#)

When a router receives a `HELLO` message from a client with a TLS channel binding attribute present, the router **MUST**:

1. get the TLS channel ID (32 bytes) of the TLS session with the respective channel type requested
2. generate new challenge (32 random bytes)
3. expect the client to send back a signature in `AUTHENTICATE` computed over challenge XOR `channel_id`

and send back the `channel_binding` in use, and the challenge in a `CHALLENGE` message:

```
[4, 'cryptosign', {  
  'challenge': '0e9192bc08512c8198da159c1ae600ba91729215f35d56102ee318558e773537',  
  'channel_binding': 'tls-unique'}]
```

The authenticating client **MUST** verify the actual channel binding in use matches the one it requested. If a router does not support the `channel_binding` the client requested, it may chose to continue the authentication without channel binding, and hence `CHALLENGE.Extra` would not contain a `channel_binding`.

The client MUST then locally fetch the `channel_id` from the underlying TLS connection and sign `CHALLENGE.Extra.challenge XOR channel_id` using its private key.

13.4.3. Router Authentication

With the basic *Client Authentication* mechanism in WAMP-Cryptosign, the router is able to authenticate the client, since to successfully sign `CHALLENGE.Extra.challenge` the client will need the private key corresponding to the public key which the client announced in `HELLO.Details.pubkey` to be authenticated under.

However, from this alone, the client can not be sure the router against which it is authenticating is actually valid, as in authentic. *Router Authentication* adds this capability.

To request a router to authenticate, a client will start the authentication handshake by sending `HELLO.Details.challenge|string`:

```
[1, 'realm1', {
  'authextra': {
    'challenge': 'bbae60ea44cdd7b20dc7010a618b0f0803fab25a817520b4b7f057299b524deb',
    'pubkey': '545efb0a2192db8d43f118e9bf9aee081466e1ef36c708b96ee6f62dddad9122'
  }}]
```

Similar to *Client Authentication*, the challenge must encode a 32 bytes random value as a string in HEX format, and the router MUST respond by signing this challenge value with its (the router's) private key, and send back the signature in `CHALLENGE.Extra.signature`

```
[4, 'cryptosign', {
  'challenge': '0e9192bc08512c8198da159c1ae600ba91729215f35d56102ee318558e773537',
  'pubkey': '4a3838f6fe75251e613329d53fc69b262d5eac97fb1d73bebbaed4015b53c862',
  'signature':
'fd5128d2d207ba58a9d1d6f41b72c747964ad9d1294077b3b1eee6130b05843ab12c53c7f2519f73d4f
eb82db19d8ca0fc26b62bde6518e79a882f5795bc9f00bbae60ea44cdd7b20dc7010a618b0f0803fab25
a817520b4b7f057299b524deb'}}]
```

When *Router Authentication* is used, the router MUST also send its public key in `CHALLENGE.Extra.pubkey`.

Further, *Router Authentication* can be combined with *TLS Channel Binding*, in which case the value signed by the router will be `HELLO.Details.challenge XOR channel_id`.

13.4.4. Trustroots and Certificates

13.4.4.1. Certificate Chains

A public-key certificate is a signed statement that is used to establish an association between an identity and a public key. This is called a machine identity. The entity that vouches for this association and signs the certificate is the issuer of the certificate and the identity whose public

key is being vouched for is the subject of the certificate. In order to associate the identity and the public key, a chain of certificates is used. The certificate chain is also called the certification path or chain of trust.

What is a Certificate Chain?

A certificate chain is a list of certificates (usually starting with an end-entity certificate) followed by one or more CA certificates (usually the last one being a self-signed certificate), with the following properties:

- The **issuer** of each certificate (except the last one) matches the **subject of** the next certificate in the list.
- Each certificate (except the last one) is supposed to be signed by the secret key corresponding to the next certificate in the chain (i.e. the signature of one certificate can be verified using the public key contained in the following certificate).
- The last certificate in the list is a **trust anchor**: a certificate that you trust because it was delivered to you by some trustworthy procedure. A trust anchor is a CA certificate (or more precisely, the public verification key of a CA) used by a relying party as the starting point for path validation.

More information about certificate chains, while in the context of x509, can be found in this white paper published by the *PKI forum*: [Understanding Certification Path Construction](#).

What are On-chain Trust Anchors?

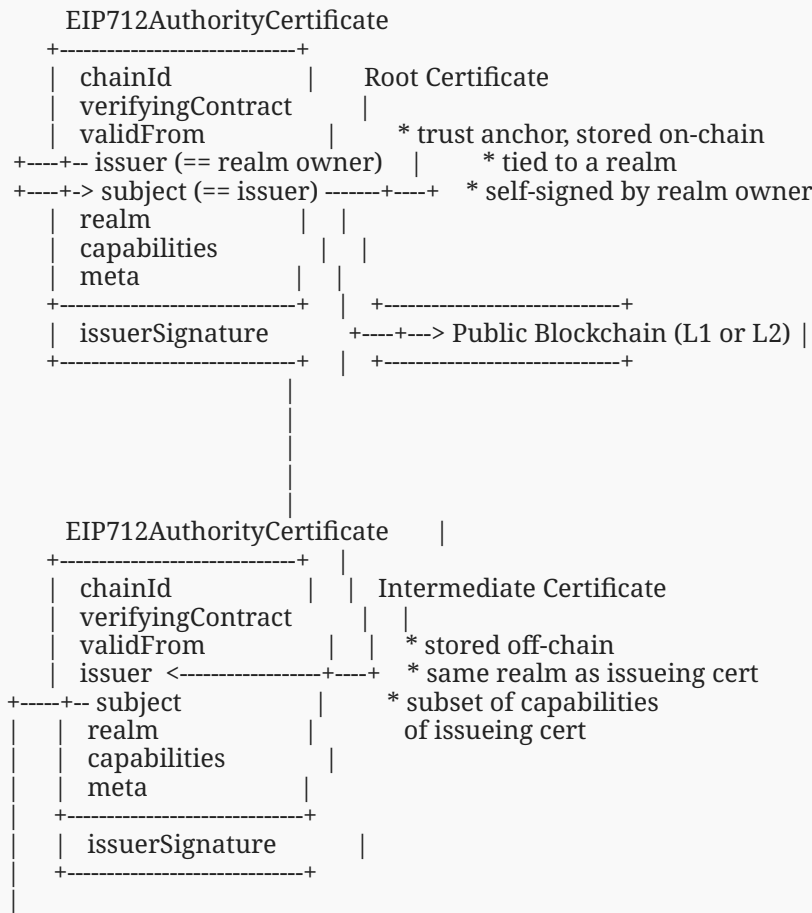
In x509, the set of trusted root CA certificates are stored in a machine/device local certificate store. This set of trusted root CA certificates are:

1. filled and fixed by the software or device vendor with a default root CA certificates set
2. may be extendable or replaceable by a user provided custom root CA certificates set

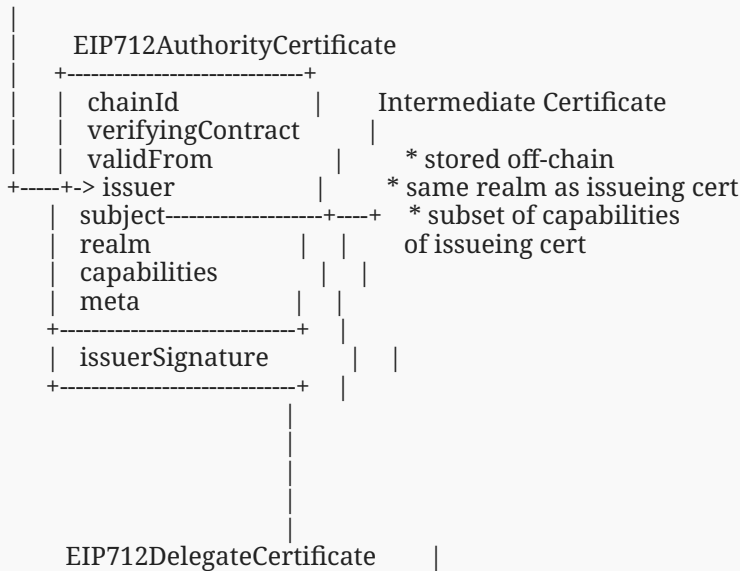
With 1., the user implicitly trusts the vendor, and all root CAs in the set installed by the vendor. With 2., the user must manage a public-private key infrastructure, and when information is to be shared with other parties, the use PKI must be made available to those parties, and the parties will operationally and administratively depend on the PKI hosting party. In summary, x509 follows a centralized and hierarchical trust model.

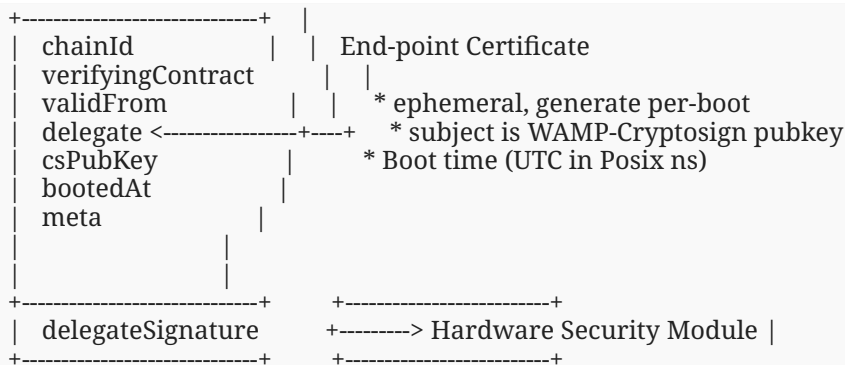
With WAMP-Cryptosign, we use a public blockchain for certificate chain trust anchors. Using a public blockchain, specifically Ethereum, provides a decentralized, shared and cryptographically secure storage for root CA certificates, that is trust anchors. These anchors can be associated with other entities stored on-chain, such as *federated Realms*.

The following diagram shows the structure of certificate chains in WAMP-Cryptosign:



optional hierarchical chain of intermediate certificates





13.4.4.2. Certificate Types

The certificate types EIP712AuthorityCertificate and EIP712DelegateCertificate follow [EIP712](#) and use Ethereum signatures.

EIP712AuthorityCertificate:

```
[
  {
    "name": "chainId",
    "type": "uint256"
  },
  {
    "name": "verifyingContract",
    "type": "address"
  },
  {
    "name": "validFrom",
    "type": "uint256"
  },
  {
    "name": "issuer",
    "type": "address"
  },
  {
    "name": "subject",
    "type": "address"
  },
  {
    "name": "realm",
    "type": "address"
  },
  {
    "name": "capabilities",
    "type": "uint64"
  },
  {
    "name": "meta",
    "type": "string"
  }
]
```

EIP712DelegateCertificate:

```
[
  {
    "name": "chainId",
    "type": "uint256"
  },
  {
    "name": "verifyingContract",
    "type": "address"
  },
  {
    "name": "validFrom",
    "type": "uint256"
  },
  {
    "name": "delegate",
    "type": "address"
  },
  {
    "name": "csPubKey",
    "type": "bytes32"
  },
  {
    "name": "bootedAt",
    "type": "uint64"
  },
  {
    "name": "meta",
    "type": "string"
  }
]
```

The EIP712 types for certificates contain:

- `chainId`: the chain ID of the blockchain this signed typed data is bound to
- `verifyingContract`: the address of the (main) smart contract this signed typed data is bound to

This prevents cross-chain and cross-contract attacks. The `chainId` is an integer according to [EIP155](#):

- Ethereum Mainnet (ChainID 1)
- Goerli Testnet (ChainID 5)
- zkSync 2.0 Alpha Testnet (ChainID 280)

Besides EIP712, other comparable approaches to specify cryptographically hashable, typed structured data ("messages") include:

- [Veriform](#): cryptographically verifiable and canonicalized [message format](#) similar to Protocol Buffers, with an "embedded-first" (heapless) implementation suitable for certificates or other signed objects

- **objecthash**: A way to cryptographically hash objects (in the JSON-ish sense) that works cross-language. And, therefore, cross-encoding.

13.4.4.3. Capabilities

- **Bit 0**: CAPABILITY_ROOT_CA
- **Bit 1**: CAPABILITY_INTERMEDIATE_CA
- **Bit 2**: CAPABILITY_PUBLIC_RELAY
- **Bit 3**: CAPABILITY_PRIVATE_RELAY
- **Bit 4**: CAPABILITY_GATEWAY
- **Bit 5**: CAPABILITY_EXCHANGE
- **Bit 6**: CAPABILITY_PROVIDER
- **Bit 7**: CAPABILITY_CONSUMER
- **Bits 8 - 63**: future use, all set to 0

Permission to create a CAPABILITY_PUBLIC_RELAY certificate on a realm can be configured by the realm owner for:

- **PRIVATE**: signed by realm owner
- **PERMISSIONED**: signed by requestor and realm owner
- **OPEN**: signed by requestor

Permission for CAPABILITY_ROOT_CA is always PRIVATE.

13.4.4.4. Certificate Chain Verification

use of a specific method/mechanism, when it comes to establishing trust (i.e. certifying public keys).

To verify a certificate chain and respective certificate signatures

```
[
  (EIP712DelegateCertificate, Signature),    // delegate certificate
  (EIP712AuthorityCertificate, Signature),    // intermediate CA certificate
  ...
  (EIP712AuthorityCertificate, Signature),    // intermediate CA certificate
  (EIP712AuthorityCertificate, Signature)    // root CA certificate
]
```

the following Certificate Chain Rules (CCR) must be checked:

1. **CCR-1**: The chainId and verifyingContract must match for all certificates to what we expect, and validFrom before current block number on the respective chain.
2. **CCR-2**: The realm must match for all certificates to the respective realm.
3. **CCR-3**: The type of the first certificate in the chain must be a EIP712DelegateCertificate, and all subsequent certificates must be of type EIP712AuthorityCertificate.

4. **CCR-4:** The last certificate must be self-signed (issuer equals subject), it is a root CA certificate.
5. **CCR-5:** The intermediate certificate's issuer must be equal to the subject of the previous certificate.
6. **CCR-6:** The root certificate must be validFrom before the intermediate certificate
7. **CCR-7:** The capabilities of intermediate certificate must be a subset of the root cert
8. **CCR-8:** The intermediate certificate's subject must be the delegate certificate delegate
9. **CCR-9:** The intermediate certificate must be validFrom before the delegate certificate
10. **CCR-10:** The root certificate's signature must be valid and signed by the root certificate's issuer.
11. **CCR-11:** The intermediate certificate's signature must be valid and signed by the intermediate certificate's issuer.
12. **CCR-12:** The delegate certificate's signature must be valid and signed by the delegate.

13.4.4.5. Trustroots

Certificate chains allow to verify a delegate certificate following the Issuers-Subjects up to a *Root CA*, which is a self-signed certificate (issuer and subject are identical). The *Root CA* represents the *Trustroot* of all involved delegates.

When both a connecting WAMP client and the WAMP router are using the same *Root CA* and thus use a common *Trustroot*, they are said to be authorized in the same trust domain (identified by the trustroot).

Trustroots are identified by their Ethereum address, which is computed from the issuer public key according to [EIP-55](#).

There are two types of *Root CAs* and *Trustroots*:

1. *Standalone Trustroot*
2. *On-chain Trustroot*

A *Standalone Trustroot* is managed by a single operator/owner, does not allow infrastructure elements (nodes, client, realms) to be integrated between different operators/owners and is privately stored on the respective operators systems only, usually as files or in databases.

Note that the Ethereum *address*, can be *computed* deterministically from the public key of the issuer of a certificate, even when the certificate (or the issuer) is *not* stored on-chain.

An *On-chain Trustroot* in contrast is stored in Ethereum and publically shared between different operators/owners which allows infrastructure elements (nodes, clients, realms) to be integrated. For example, clients/nodes operated by different operators can authenticate to each other and nodes operated by different operators can authenticate to each other sharing the hosting of one realm.

The management of *On-Chain Trustroots* depends on the policy of the trustroot which is chosen and fixed when the trustroot is created:

1. *Open*
2. *Permitted*
3. *Private*

With an *Open On-chain Trustroot*, new certificates can be added to a certificate chain freely and only requires a signature by the respective intermediate CA issuer.

13.4.4.5.1. Standalone Trustroots

For a *Standalone Trustroot* the trustroot MUST be specified in `HELLO.Details.authextra.trustroot` | string

```
{'authextra': {'certificates': [/* certificate, see below */,  
  'challenge': '2763e7fdb1c34a74e8497daf6c913744d11161a94cec3b16aeec60a788612e17',  
  'channel_binding': 'tls-unique',  
  'pubkey': '12ae0184b180e9a9c5e45be4a1afbce3c6491320063701cd9c4011a777d04089',  
  'trustroot': '0xf766Dc789CF04CD18aE75af2c5fAf2DA6650Ff57'},
```

and certificates MUST contain

- a single `EIP712DelegateCertificate`, and have the complete certificate chain of `EIP712AuthorityCertificates` up to trustroot pre-agreed (locally stored or built-in) OR
- the complete chain of certificates starting with a `EIP712DelegateCertificate` followed by one or more `EIP712AuthorityCertificates` up to trustroot.

[Example 3](#) contains an example for the latter, with a bundled complete certificate chain, that is the last certificate in the list is self-signed (is a root CA certificate) and matches trustroot

```
trustroot == 0xf766Dc789CF04CD18aE75af2c5fAf2DA6650Ff57  
  == certificates[-1].issuer  
  == certificates[-1].subject
```

13.4.4.5.2. On-chain Trustroots

For an *On-chain Trustroot* the trustroot MUST be specified in `HELLO.Details.authextra.trustroot` | string

```
{'authextra': {'certificates': [/* certificate, see below */,  
  'challenge': '2763e7fdb1c34a74e8497daf6c913744d11161a94cec3b16aeec60a788612e17',  
  'channel_binding': 'tls-unique',  
  'pubkey': '12ae0184b180e9a9c5e45be4a1afbce3c6491320063701cd9c4011a777d04089',  
  'trustroot': '0xf766Dc789CF04CD18aE75af2c5fAf2DA6650Ff57'},
```

and certificates MUST contain a single `EIP712DelegateCertificate`, and have the complete certificate chain of `EIP712AuthorityCertificates` up to trustroot stored on-chain (Ethereum).

This is called a free-standing, on-chain CA.

When the trustroot is associated with an on-chain *Realm* that has trustroot configured as the *Realm CA*, this is called *On-chain CA with CA associated with On-chain Realm*.

13.4.5. Remote Attestation

Remote attestation is a method by which a host (WAMP client) authenticates its hardware and software configuration to a remote host (WAMP router). The goal of remote attestation is to enable a remote system (challenger) to determine the level of trust in the integrity of the platform of another system (attestator).

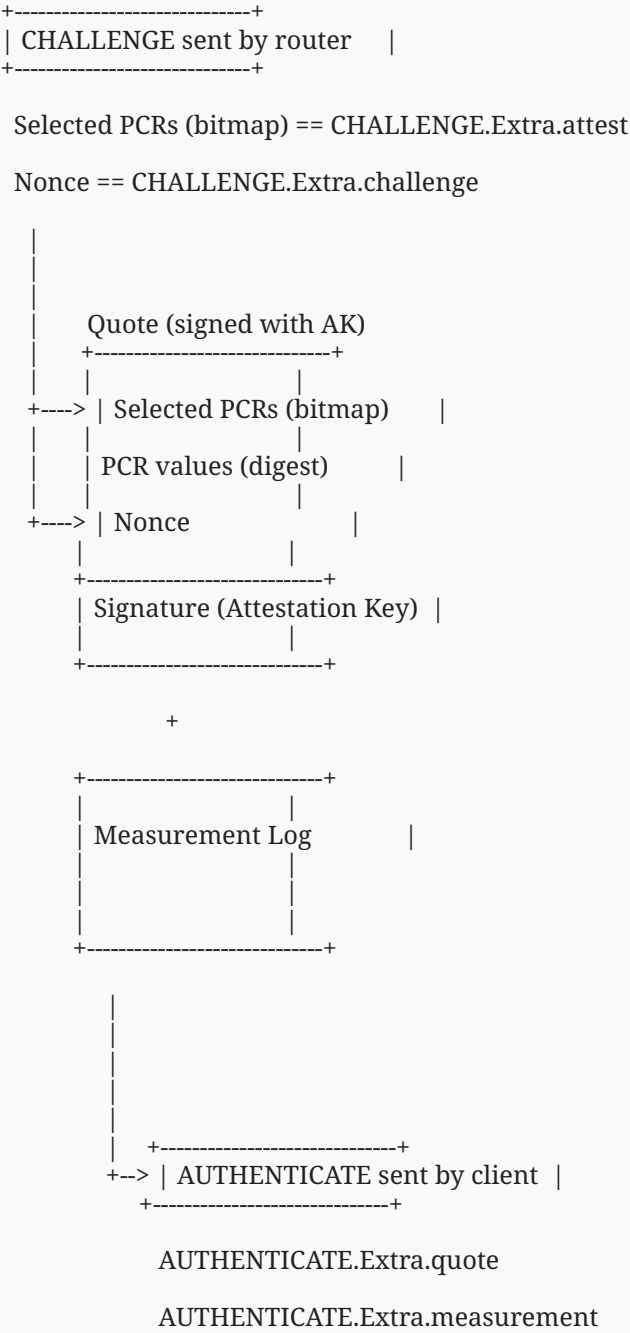
Remote attestation allows to

- perform security decisions based on security policy and measurement log
- tie device identity into authentication infrastructure
- verify device state in access control decisions
- avoid exfiltration of credentials

Remote attestation is requested by the router sending `CHALLENGE.extra.attest|list[int]` with a list of device PCRs to be quoted. A list of all PCRs available (usually 24) in a PCR bank of a device can be obtained running [tpm2_pcrread](#) without arguments.

A client receiving such a CHALLENGE MUST include an *Event Log* with PCRs collected from *measured boot* signed by the device's security module's *Attestation Key (AK)* and using the challenge sent by the router `CHALLENGE.extra.challenge|string` as a nonce. [TPM 2.0](#) of the [TCG](#) specifies a suitable function in [tss2_quote](#) (also see [here](#)).

The client MUST include the signed attestation in `AUTHENTICATE.Extra.quote` and the corresponding measurement log in `AUTHENTICATE.Extra.measurement`. The following diagram illustrates *Remote Attestation* with WAMP-Cryptosign:



13.4.6. Example Message Exchanges

- [Example 1](#)
- [Example 2](#)
- [Example 3](#)

13.4.6.1. Example 1

- *with* router challenge
- *without* TLS channel binding


```
WAMP-Transmit(-, -) >>
HELLO::
[1,
 'devices',
 {'authextra': {'challenge':
'bbae60ea44cdd7b20dc7010a618b0f0803fab25a817520b4b7f057299b524deb',
 'channel_binding': None,
 'pubkey': '545efb0a2192db8d43f118e9bf9aee081466e1ef36c708b96ee6f62dddad9122'},
 'authmethods': ['cryptosign'],
 'roles': {'callee': {'features': {'call_canceling': True,
 'caller_identification': True,
 'pattern_based_registration': True,
 'progressive_call_results': True,
 'registration_revocation': True,
 'shared_registration': True}},
 'caller': {'features': {'call_canceling': True,
 'caller_identification': True,
 'progressive_call_results': True}},
 'publisher': {'features': {'publisher_exclusion': True,
 'publisher_identification': True,
 'subscriber_blackwhite_listing': True}},
 'subscriber': {'features': {'pattern_based_subscription': True,
 'publisher_identification': True,
 'subscription_revocation': True}}}}]}

>>

WAMP-Receive(-, -) <<
CHALLENGE::
[4,
 'cryptosign',
 {'challenge': '0e9192bc08512c8198da159c1ae600ba91729215f35d56102ee318558e773537',
 'channel_binding': None,
 'pubkey': '4a3838f6fe75251e613329d53fc69b262d5eac97fb1d73bebbaed4015b53c862',
 'signature':
'fd5128d2d207ba58a9d1d6f41b72c747964ad9d1294077b3b1eee6130b05843ab12c53c7f2519f73d4f
eb82db19d8ca0fc26b62bde6518e79a882f5795bc9f00bbae60ea44cdd7b20dc7010a618b0f0803fab25
a817520b4b7f057299b524deb'}]

<<

WAMP-Transmit(-, -) >>
AUTHENTICATE::
[5,

'a3a178fe792ed772a8fc092f8341e455de96670c8901264a7c312dbf940d5743626fe9fbc29b23dcd216
9b308eca309de85a89ccd296b24835de3d95b16b77030e9192bc08512c8198da159c1ae600ba9172921
5f35d56102ee318558e773537',
 {}]

>>

WAMP-Receive(-, -) <<
WELCOME::
[2,
 3735119691078036,
 {'authextra': {'x_cb_node': 'intel-nuci7-49879',
 'x_cb_peer': 'tcp4:127.0.0.1:53976',
 'x_cb_pid': 49987,
 'x_cb_worker': 'worker001'},
```

```
'authid': 'client01@example.com',
'authmethod': 'cryptosign',
'authprovider': 'static',
'authrole': 'device',
'realm': 'devices',
'roles': {'broker': {'features': {'event_retention': True,
                                'pattern_based_subscription': True,
                                'publisher_exclusion': True,
                                'publisher_identification': True,
                                'session_meta_api': True,
                                'subscriber_blackwhite_listing': True,
                                'subscription_meta_api': True,
                                'subscription_revocation': True}},
          'dealer': {'features': {'call_canceling': True,
                                'caller_identification': True,
                                'pattern_based_registration': True,
                                'progressive_call_results': True,
                                'registration_meta_api': True,
                                'registration_revocation': True,
                                'session_meta_api': True,
                                'shared_registration': True,
                                'testament_meta_api': True}}}},
'x_cb_node': 'intel-nuci7-49879',
'x_cb_peer': 'tcp4:127.0.0.1:53976',
'x_cb_pid': 49987,
'x_cb_worker': 'worker001'}}
<<

WAMP-Transmit(3735119691078036, client01@example.com) >>
GOODBYE::
[6, {}, 'wamp.close.normal']
>>

WAMP-Receive(3735119691078036, client01@example.com) <<
GOODBYE::
[6, {}, 'wamp.close.normal']
<<
```

13.4.6.2. Example 2

- *with* router challenge
- *with* TLS channel binding

```
WAMP-Transmit(-, -) >>
HELLO::
[1,
 'devices',
 {'authextra': {'challenge':
'4f861f12796c2972b7b0026522a687aa851d90355122a61d4f1fdce4d06b564f',
 'channel_binding': 'tls-unique',
 'pubkey': '545efb0a2192db8d43f118e9bf9aee081466e1ef36c708b96ee6f62dddad9122'},
 'authmethods': ['cryptosign'],
 'roles': {'callee': {'features': {'call_canceling': True,
 'caller_identification': True,
 'pattern_based_registration': True,
 'progressive_call_results': True,
 'registration_revocation': True,
 'shared_registration': True}},
 'caller': {'features': {'call_canceling': True,
 'caller_identification': True,
 'progressive_call_results': True}},
 'publisher': {'features': {'publisher_exclusion': True,
 'publisher_identification': True,
 'subscriber_blackwhite_listing': True}},
 'subscriber': {'features': {'pattern_based_subscription': True,
 'publisher_identification': True,
 'subscription_revocation': True}}}}}

>>

WAMP-Receive(-, -) <<
CHALLENGE::
[4,
 'cryptosign',
 {'challenge': '358625312c6c3bf64ed51d17d210ce21af1639c774cabf5735a9651d7d91fc6a',
 'channel_binding': 'tls-unique',
 'pubkey': '4a3838f6fe75251e613329d53fc69b262d5eac97fb1d73bebbaed4015b53c862',
 'signature':
'aa05f4cd7747d36b79443f1d4703a681e107edc085d876b508714e2a3a8135baca1c018452c4acb3a
d2818aa97a6d23e5ac7e3734c7b1f40e6232a70938205a6f5a1f034a28090b195fb2ce2454a82532f5c8b
af6ba1dfb5ddae63c09ce72f'}}

<<

WAMP-Transmit(-, -) >>
AUTHENTICATE::
[5,

'25114474580d6e99a6126b091b4565c23db567d686c5b8c3a94e3f2f09dc80300c5b40a124236733fa5
6396df721eb12ac092362379bd5b27b4db9e2beaa1408dcf59bd361a2921448f0e45e12f303097924f57
98a83b895cf6b179a6d664d0a',
 {}]

>>

WAMP-Receive(-, -) <<
WELCOME::
[2,
 7325966140445461,
 {'authextra': {'x_cb_node': 'intel-nuci7-49879',
 'x_cb_peer': 'tcp4:127.0.0.1:54046',
 'x_cb_pid': 49987,
 'x_cb_worker': 'worker001'},
```

```
'authid': 'client01@example.com',
'authmethod': 'cryptosign',
'authprovider': 'static',
'authrole': 'device',
'realm': 'devices',
'roles': {'broker': {'features': {'event_retention': True,
                                'pattern_based_subscription': True,
                                'publisher_exclusion': True,
                                'publisher_identification': True,
                                'session_meta_api': True,
                                'subscriber_blackwhite_listing': True,
                                'subscription_meta_api': True,
                                'subscription_revocation': True}},
          'dealer': {'features': {'call_canceling': True,
                                'caller_identification': True,
                                'pattern_based_registration': True,
                                'progressive_call_results': True,
                                'registration_meta_api': True,
                                'registration_revocation': True,
                                'session_meta_api': True,
                                'shared_registration': True,
                                'testament_meta_api': True}}}},
'x_cb_node': 'intel-nuci7-49879',
'x_cb_peer': 'tcp4:127.0.0.1:54046',
'x_cb_pid': 49987,
'x_cb_worker': 'worker001']}
<<
2022-07-13T17:38:29+0200 session joined: {'authextra': {'x_cb_node': 'intel-nuci7-49879',
'x_cb_peer': 'tcp4:127.0.0.1:54046',
'x_cb_pid': 49987,
'x_cb_worker': 'worker001'},
'authid': 'client01@example.com',
'authmethod': 'cryptosign',
'authprovider': 'static',
'authrole': 'device',
'realm': 'devices',
'resumable': False,
'resume_token': None,
'resumed': False,
'serializer': 'cbor.batched',
'session': 7325966140445461,
'transport': {'channel_framing': 'websocket',
'channel_id': {'tls-unique': b'\xe9s\xbe\xe2M\xce\xa9\xe2'
b'\x06%\xf9I\xc0\xe3\xcd('
b'\xd62\xcc\xbe\xfeI\x07\xc2'
b'\xfa\xc2r\x87\x10\xf7\xb1'},
'channel_serializer': None,
'channel_type': 'tls',
'http_cbid': None,
'http_headers_received': None,
'http_headers_sent': None,
'is_secure': True,
'is_server': False,
'own': None,
'own_fd': -1,
'own_pid': 50690,
'own_tid': 50690,
'peer': 'tcp4:127.0.0.1:8080',
```

```
'peer_cert': None,
'websocket_extensions_in_use': None,
'websocket_protocol': None}}

WAMP-Transmit(7325966140445461, client01@example.com) >>
GOODBYE::
[6, {}, 'wamp.close.normal']
>>

WAMP-Receive(7325966140445461, client01@example.com) <<
GOODBYE::
[6, {}, 'wamp.close.normal']
<<
```

13.4.6.3. Example 3

- *with* router challenge
- *with* TLS channel binding
- *with* client trustroot and certificates

```
WAMP-Transmit(-, -) >>
HELLO::
[1,
 'devices',
 {'authextra': {'certificates': [{{'domain': {'name': 'WMP', 'version': '1'},
    'message': {'bootedAt': 1658765756680628959,
    'chainId': 1,
    'csPubKey':
'12ae0184b180e9a9c5e45be4a1afbce3c6491320063701cd9c4011a777d04089',
    'delegate': '0xf5173a6111B2A6B3C20fceD53B2A8405EC142bF6',
    'meta': "",
    'validFrom': 15212703,
    'verifyingContract':
'0xf766Dc789CF04CD18aE75af2c5fAf2DA6650Ff57'},
    'primaryType': 'EIP712DelegateCertificate',
    'types': {'EIP712DelegateCertificate': [{{'name': 'chainId',
    'type': 'uint256'},
    {'name': 'verifyingContract',
    'type': 'address'},
    {'name': 'validFrom',
    'type': 'uint256'},
    {'name': 'delegate',
    'type': 'address'},
    {'name': 'csPubKey',
    'type': 'bytes32'},
    {'name': 'bootedAt',
    'type': 'uint64'},
    {'name': 'meta',
    'type': 'string'}]},
    'EIP712Domain': [{{'name': 'name',
    'type': 'string'},
    {'name': 'version',
    'type': 'string'}]}]},
'8fe06bb269110c6bc0e011ea2b7da07091c674f7fe67458c1805157157da702b70b56cdf662666dc3868
20ded0116b6b84151df1ed65210eeecd7e477cdb765b1b'),
({'domain': {'name': 'WMP', 'version': '1'},
 'message': {'capabilities': 12,
 'chainId': 1,
 'issuer': '0xf766Dc789CF04CD18aE75af2c5fAf2DA6650Ff57',
 'meta': "",
 'realm': '0xA6e693CC4A2b4F1400391a728D26369D9b82ef96',
 'subject': '0xf5173a6111B2A6B3C20fceD53B2A8405EC142bF6',
 'validFrom': 15212703,
 'verifyingContract':
'0xf766Dc789CF04CD18aE75af2c5fAf2DA6650Ff57'},
 'primaryType': 'EIP712AuthorityCertificate',
 'types': {'EIP712AuthorityCertificate': [{{'name': 'chainId',
    'type': 'uint256'},
    {'name': 'verifyingContract',
    'type': 'address'},
    {'name': 'validFrom',
    'type': 'uint256'},
    {'name': 'issuer',
    'type': 'address'},
    {'name': 'subject',
    'type': 'address'}],
```

```
{'name': 'realm',
  'type': 'address'},
{'name': 'capabilities',
  'type': 'uint64'},
{'name': 'meta',
  'type': 'string'}],
'EIP712Domain': [{'name': 'name',
  'type': 'string'},
{'name': 'version',
  'type': 'string'}]],
'0c0eb60a108dbd72a204b41c1d18505358e4e7886b0c9787192a33ac9e0f94c92ce158f8de576fa9cccf
28a8c9404ed66c2d355ea4ae7ee65cff0b73215b91bb1c'),
({'domain': {'name': 'WMP', 'version': '1'},
  'message': {'capabilities': 63,
    'chainId': 1,
    'issuer': '0xf766Dc789CF04CD18aE75af2c5fAf2DA6650Ff57',
    'meta': '',
    'realm': '0xA6e693CC4A2b4F1400391a728D26369D9b82ef96',
    'subject': '0xf766Dc789CF04CD18aE75af2c5fAf2DA6650Ff57',
    'validFrom': 15212703,
    'verifyingContract':
'0xf766Dc789CF04CD18aE75af2c5fAf2DA6650Ff57'},
  'primaryType': 'EIP712AuthorityCertificate',
  'types': {'EIP712AuthorityCertificate': [{'name': 'chainId',
    'type': 'uint256'},
    {'name': 'verifyingContract',
    'type': 'address'},
    {'name': 'validFrom',
    'type': 'uint256'},
    {'name': 'issuer',
    'type': 'address'},
    {'name': 'subject',
    'type': 'address'},
    {'name': 'realm',
    'type': 'address'},
    {'name': 'capabilities',
    'type': 'uint64'},
    {'name': 'meta',
    'type': 'string'}],
    'EIP712Domain': [{'name': 'name',
    'type': 'string'},
    {'name': 'version',
    'type': 'string'}]]},
'be35c8d6ae735d3bd8b5e27b1e1a067eba53e6a1cb4ef0f607c4717435e8ffa676246e7d08dfb4e83c78
ad26f423b727b5d2c90627bdf6c94c1dbdf01979c34b1c')],
  'challenge': '2763e7fdb1c34a74e8497daf6c913744d11161a94cec3b16aeec60a788612e17',
  'channel_binding': 'tls-unique',
  'pubkey': '12ae0184b180e9a9c5e45be4a1afbce3c6491320063701cd9c4011a777d04089',
  'trustroot': '0xf766Dc789CF04CD18aE75af2c5fAf2DA6650Ff57'},
'authmethods': ['cryptosign'],
'roles': {'callee': {'features': {'call_canceling': True,
  'caller_identification': True,
  'pattern_based_registration': True,
  'progressive_call_results': True,
  'registration_revocation': True,
  'shared_registration': True}},
```

```
'caller': {'features': {'call_canceling': True,
                        'caller_identification': True,
                        'progressive_call_results': True}},
'publisher': {'features': {'publisher_exclusion': True,
                           'publisher_identification': True,
                           'subscriber_blackwhite_listing': True}},
'subscriber': {'features': {'pattern_based_subscription': True,
                            'publisher_identification': True,
                            'subscription_revocation': True}}}]

>>

WAMP-Receive(-, -) <<
CHALLENGE::
[4,
 'cryptosign',
 {'challenge': 'e4b40f72f9604754789d472225483bace926b9668d72c9122545e540d8d98f23',
  'channel_binding': 'tls-unique',
  'pubkey': '4a3838f6fe75251e613329d53fc69b262d5eac97fb1d73bebbaed4015b53c862',
  'signature':
'ce456092998d796533d7ef2bab543300409d161066c9520c9284df6bbfb82947b37fb78d69fd56e5118
afec62e35e015c60569af2e18ed92fedc738552242d039a38790e9c94064d89335393d39973c14074cd1
008d7266de74c641103e30609'}]
<<

WAMP-Transmit(-, -) >>
AUTHENTICATE::
[5,

'16c89629e72aff3f44661e701341b2221a2fa9d93205826fad85e70d3a8dab70a8f54314c14d470ebeb7
7a0dd16c833928c01134a52b2e73862b7d3f258b600059ef9181d4370b6d19e7691e9a407f29784315df
c949d4696ce5e1f6535ba73d',
 {}]
>>

WAMP-Receive(-, -) <<
WELCOME::
[2,
 869996509191260,
 {'authextra': {'x_cb_node': 'intel-nuci7-30969',
                 'x_cb_peer': 'tcp4:127.0.0.1:59172',
                 'x_cb_pid': 31090,
                 'x_cb_worker': 'worker001'},
 'authid': '0xf5173a6111B2A6B3C20fceD53B2A8405EC142bF6',
 'authmethod': 'cryptosign',
 'authprovider': 'static',
 'authrole': 'user',
 'realm': 'realm1',
 'roles': {'broker': {'features': {'event_retention': True,
                                    'pattern_based_subscription': True,
                                    'publisher_exclusion': True,
                                    'publisher_identification': True,
                                    'session_meta_api': True,
                                    'subscriber_blackwhite_listing': True,
                                    'subscription_meta_api': True,
                                    'subscription_revocation': True}},
 'dealer': {'features': {'call_canceling': True,
                          'caller_identification': True,
                          'pattern_based_registration': True,
```



```
        'progressive_call_results': True,
        'registration_meta_api': True,
        'registration_revocation': True,
        'session_meta_api': True,
        'shared_registration': True,
        'testament_meta_api': True}}},
    'x_cb_node': 'intel-nuci7-30969',
    'x_cb_peer': 'tcp4:127.0.0.1:59172',
    'x_cb_pid': 31090,
    'x_cb_worker': 'worker001']}
<<

WAMP-Transmit(869996509191260, 0xf5173a6111B2A6B3C20fceD53B2A8405EC142bF6) >>
GOODBYE::
[6, {}, 'wamp.close.normal']
>>

WAMP-Receive(869996509191260, 0xf5173a6111B2A6B3C20fceD53B2A8405EC142bF6) <<
GOODBYE::
[6, {}, 'wamp.close.normal']
<<
```

13.5. Dynamic Authentication API

Write me.

13.6. Authorization

WAMP allows user services to integrate seamlessly while enabling *Clients* to perform *Actions*, namely, to

- **register** procedures using fully qualified URIs or URI patterns in order to receive invocations
- **call** procedures at (fully qualified) URIs
- **subscribe** to topics using fully qualified URIs or URI patterns in order to receive events
- **publish** events to (fully qualified) URIs

Performing these actions requires *Clients* to have an open *Session* to the same shared *Realm*.

A *Session* is established between a *Client* to a *Router*, and is initiated by a *Client*.

*Session*s MAY be required to *Authenticate* access to a *Realm* hosted by a *Router*.

Authentication is the sequence of operations that allow a *Router* to verify the identity of a *Session*, often as a prerequisite to allowing access to resources within a *Realm*.

When the *Session* authenticates to a *Router* successfully, the *Router* will have established the

- realm | string,
- authrole | string, and
- authid | string

for that *Session* running in the *Client*.

The triple (realm, authrole, authid) is called *Principal*, and a *Session* is authenticated under that *Principal*.

At any moment, there can be zero, one, or many **Session*s* with different *session ids* authenticated under the *same Principal*.

**Session*s* MAY be required to *Authorize* in order to perform a specific *Action* on an URI — (U+2014) or an URI pattern — (U+2014) within a *Realm*.

This distinction between *Authentication* and *Authorization* follows the established practice called "AAA":

- **Authentication:** Establishes who it is ("**subject**")
- **Authorization:** Decides within a *Realm* whether an *Action* ("**operation**") on an URI or URI pattern ("**object**") is allowed for the requesting *Principal* ("**subject**")
- **Accounting:** Records, for a *Realm*, what *Action* ("**operation**") on what URI or URI pattern ("**object**") was requested by which *Principal* ("**subject**"), and whether it was allowed or denied

14. Advanced Security Features

This section covers some advanced features and techniques provided by WAMP mainly but not limited to security and cryptography.

14.1. Payload Passthru Mode

In some situations, you may want to reduce the access the router has to the information users transmit, or payload data is presented in some specific format that can not be simply recognized by WAMP router serializer.

Here are some use cases:

- Using WAMP via gateways to other technologies like MQTT Brokers or AMQP Queues. So the actual payload is, for example, MQTT message that should be delivered to a WAMP topic as is.
- Sensitive user data that should be delivered to a target *Callee* without any possibility of unveiling it in transit.

The above use cases can be fulfilled with the Payload Passthru Mode feature. This feature allows:

- Specifying additional attributes within CALL, PUBLISH, EVENT, YIELD, RESULT messages to signal the *Router* to skip payload inspection/conversion.
- The forwarding of these additional attributes via INVOCATION and ERROR messages
- Encrypting and decrypting payload using cryptographic algorithms.
- Providing additional information about payload format and type.

Feature Announcement

Support for this advanced feature **MUST** be announced by *Callers* (role := "caller"), *Callees* (role := "callee"), *Dealers* (role := "dealer"), *Publishers* (role := "publisher"), *Subscribers* (role := "subscriber") and *Brokers* (role := "broker") via

```
HELLO.Details.roles.<role>.features.payload_passthru_mode|bool := true
```

Payload Passthru Mode can work only if all three nodes (*Caller*, *Dealer*, *Callee* or *Publisher*, *Broker*, *Subscriber*) support and announced this feature.

Cases where a *Caller* sends a CALL message with payload passthru without announcing it during the HELLO handshake **MUST** be treated as *PROTOCOL ERRORS* and underlying WAMP connections must be aborted with the `wamp.error.protocol_violation` error reason.

Cases where a *Caller* sends a CALL message with payload passthru to a *Dealer*, the latter not announcing payload passthru support during WELCOME handshake **MUST** be treated as *PROTOCOL ERRORS* and the underlying WAMP connections must be aborted with the `wamp.error.protocol_violation` error reason.

Cases where a *Caller* sends a CALL message with payload passthru to a *Dealer* that supports this feature, which then must be routed to a *Callee* which doesn't support payload passthru, **MUST** be treated as *APPLICATION ERRORS* and the *Dealer* **MUST** respond to the *Caller* with a `wamp.error.feature_not_supported` error message.

Cases where a *Publisher* sends a PUBLISH message with payload passthru, without announcing it during HELLO handshake, **MUST** be treated as *PROTOCOL ERRORS* and the underlying WAMP connections must be aborted with the `wamp.error.protocol_violation` error reason.

Cases where a *Publisher* sends a PUBLISH message with payload passthru to a *Broker*, with the latter not announcing payload passthru support during the WELCOME handshake, **MUST** be treated as *PROTOCOL ERRORS* and the underlying WAMP connections must be aborted with the `wamp.error.protocol_violation` error reason.

Cases where a *Publisher* sends a PUBLISH message with payload passthru to a *Broker* that supports this feature, which then must be routed to a *Subscriber* which doesn't support payload passthru, cannot be recognized at the protocol level due to asynchronous message processing and must be covered at the *Subscriber* side.

Cases where a *Callee* sends a YIELD message with payload passthru without announcing it during the HELLO handshake **MUST** be treated as *PROTOCOL ERRORS* and the underlying WAMP connections must be aborted with the `wamp.error.protocol_violation` error reason.

Cases where a *Callee* sends a YIELD message with payload passthru to a *Dealer*, with the latter not announcing payload passthru support during the WELCOME handshake, **MUST** be treated as *PROTOCOL ERRORS* and the underlying WAMP connections must be aborted with the `wamp.error.protocol_violation` error reason.

Cases where a *Callee* sends a YIELD message with payload passthru to a *Dealer* that supports this feature, which then must be routed to the *Caller* which doesn't support payload passthru, MUST be treated as *APPLICATION ERRORS* and the *Dealer* MUST respond to the *Callee* with a `wamp.error.feature_not_supported` error message.

Message Attributes

To use payload passthru mode, the options for CALL, PUBLISH and YIELD messages MUST be extended with additional attributes. These additional attributes must be forwarded via INVOCATION, EVENT and RESULT messages, respectively, as well as ERROR messages in the case of failures.

```
CALL.Options.ppt_scheme | string
CALL.Options.ppt_serializer | string
CALL.Options.ppt_cipher | string
CALL.Options.ppt_keyid | string
---
INVOCATION.Details.ppt_scheme | string
INVOCATION.Details.ppt_serializer | string
INVOCATION.Details.ppt_cipher | string
INVOCATION.Details.ppt_keyid | string
---
YIELD.Options.ppt_scheme | string
YIELD.Options.ppt_serializer | string
YIELD.Options.ppt_cipher | string
YIELD.Options.ppt_keyid | string
---
RESULT.Details.ppt_scheme | string
RESULT.Details.ppt_serializer | string
RESULT.Details.ppt_cipher | string
RESULT.Details.ppt_keyid | string
---
ERROR.Details.ppt_scheme | string
ERROR.Details.ppt_serializer | string
ERROR.Details.ppt_cipher | string
ERROR.Details.ppt_keyid | string
```

```
PUBLISH.Options.ppt_scheme | string
PUBLISH.Options.ppt_serializer | string
PUBLISH.Options.ppt_cipher | string
PUBLISH.Options.ppt_keyid | string
---
EVENT.Details.ppt_scheme | string
EVENT.Details.ppt_serializer | string
EVENT.Details.ppt_cipher | string
EVENT.Details.ppt_keyid | string
---
ERROR.Options.ppt_scheme | string
ERROR.Options.ppt_serializer | string
ERROR.Options.ppt_cipher | string
ERROR.Options.ppt_keyid | string
```

ppt_scheme Attribute

The `ppt_scheme` identifies the Payload Schema. It is a required string attribute. For End-2-End Encryption flow this attribute can contain the name or identifier of a key management provider that is known to the target peer, so it can be used with help of additional `ppt_*` attributes to obtain information about encryption keys. For gateways and external schemas this can contain the name of related technology. The one predefined is `mqtt`. Others may be introduced later. A *Router* can recognize that Payload Passthru Mode is in use by checking the existence and non-empty value of this attribute within the options of CALL, PUBLISH and YIELD messages.

ppt_serializer Attribute

The `ppt_serializer` attribute is optional. It specifies what serializer was used to encode the payload. It can be a native value to indicate that the incoming data is tunneling through other technologies specified by the `ppt_scheme`, or it can be ordinary `json`, `msgpack`, `cbor`, `flatbuffers` data serializers. For some predefined `ppt_scheme` schemas this option may be omitted as schema defines the concrete serializer. See predefined schemas below.

ppt_cipher Attribute

The `ppt_cipher` attribute is optional. It is required if the payload is encrypted. This attribute specifies the cryptographic algorithm that was used to encrypt the payload. It can be `xalsa20poly1305`, `aes256gcm` for now.

ppt_keyid Attribute

The `ppt_keyid` attribute is optional. This attribute can contain the encryption key id that was used to encrypt the payload. The `ppt_keyid` attribute is a string type. The value can be a hex-encoded string, URI, DNS name, Ethereum address, UUID identifier - any meaningful value which allows the target peer to choose a private key without guessing. The format of the value may depend on the `ppt_scheme` attribute.

ppt_Predefined Schemes

MQTT Predefined Scheme

Attribute	Required?	Value
<code>ppt_scheme</code>	Y	<code>mqtt</code>
<code>ppt_serializer</code>	N*	<code>native</code> , <code>json</code> , <code>msgpack</code> , <code>cbor</code>
<code>ppt_cipher</code>	N	-
<code>ppt_keyid</code>	N	-

Table 15

*: If `ppt_serializer` is not provided then it is assuming as native. So no additional serialization will be applied to payload and payload will be serialized within WAMP message with session serializer.

End-to-End Encryption Predefined Scheme

For End-to-End Encryption flow both peers must support chosen `ppt_serializer` regardless of their own session serializer.

Attribute	Required?	Value
<code>ppt_scheme</code>	Y	wamp
<code>ppt_serializer</code>	Y	cbor, flatbuffers
<code>ppt_cipher</code>	N	xsalsa20poly1305, aes256gcm
<code>ppt_keyid</code>	N	*

Table 16

*: The least significant 20 bytes (160 bits) of the SHA256 of the public key (32 bytes) of the data encryption key, as a hex-encoded string with prefix 0x and either uppercase/lowercase alphabetic characters, encoding a checksum according to EIP55.

Custom Scheme Example

Attribute	Required?	Value
<code>ppt_scheme</code>	Y	x_my_ppt
<code>ppt_serializer</code>	N	custom
<code>ppt_cipher</code>	N	custom
<code>ppt_keyid</code>	N	custom

Table 17

When Payload Passthru Mode is used for gateways to other technologies, such as MQTT Brokers, then the `ppt_serializer` attribute may be set to the native value. This means that the payload is not to be modified by WAMP peers, nor serialized in any manner, and is delivered as-is from the originating peer. Another possible case is when the `ppt_serializer` attribute is set to any valid serializer, for example `msgpack`. In this case the originating WAMP client peer first applies `ppt_serializer` to serialize the payload (without encryption), then the resulting binary payload is embedded in the WAMP message, the latter having possibly a different serializer depending on the one chosen during WAMP Session establishment.

Important Note Regarding JSON Serialization

With Payload Passthru Mode, payloads are treated as binary. To send these binary payloads, the WAMP session serializer MUST support byte arrays. Most serialization formats known to WAMP support byte arrays, but JSON does not support them natively. To use Payload Passthru Mode with a JSON serializer, WAMP peers MUST perform the special [Binary serialization in JSON](#). This conversion may have unacceptable overhead, so it is generally advised to use WAMP session serializers with native byte array support, for example, MessagePack, CBOR, or FlatBuffers.

Message Structure

When Payload Passthru Mode is in use, the message payload MUST be sent as one binary item within `Arguments|list`, while `ArgumentsKw|dict` MUST be absent or empty.

Since many WAMP messages assume the possibility of simultaneous use of `Arguments|list` and `ArgumentsKw|dict`, WAMP client implementations must package arguments into the following hash table and then serialize it and transmit as a single element within `Arguments|list`.

```
{
  "args": Arguments|list,
  "kwargs": ArgumentsKw|dict
}
```

This will allow maintaining a single interface for client applications, regardless of whether the Payload Passthru Mode mode, or especially Payload End-to-End Encryption which is built on top of Payload End-to-End Encryption is used or not.

Example. Caller-to-Dealer CALL with encryption and key ID

```
[
  48,
  25471,
  {
    "ppt_scheme": "wamp",
    "ppt_serializer": "cbor",
    "ppt_cipher": "xsalsa20poly1305",
    "ppt_keyid": "GTtQ37XGJO2O4R8Dvx4AUo8pe61D9evIWpKGQAPdOh0=",
  },
  "com.myapp.secret_rpc_for_sensitive_data",
  [Payload|binary]
]
```

Example. Caller-to-Dealer progressive CALL with encryption and key ID.

Note that nothing prevents the use of Payload Passthru Mode with other features such as, for example, Progressive Calls.

```
[
  48,
  25471,
  {
    "ppt_scheme": "wamp",
    "ppt_serializer": "flatbuffers",
    "ppt_cipher": "xsalsa20poly1305",
    "ppt_keyid": "GTtQ37XGJO2O4R8Dvx4AUo8pe61D9evIWpKGQAPdOh0=",
    "progress": true
  },
  "com.myapp.progressive_rpc_for_sensitive_data",
  [Payload|binary]
]
```

Example. Caller-to-Dealer CALL with MQTT payload. Specifying "ppt_serializer": "native" means that the original MQTT message payload is passed as WAMP payload message as is, without any transcoding.

```
[
  48,
  25471,
  {
    "ppt_scheme": "mqtt",
    "ppt_serializer": "native"
  },
  "com.myapp.mqtt_processing",
  [Payload|binary]
]
```

Example. Caller-to-Dealer CALL with MQTT payload. Specifying "ppt_scheme": "mqtt" simply indicates that the original source of payload data is received from a related system. Specifying "ppt_serializer": "json" means that the original MQTT message payload was parsed and encoded with the json serializer before embedding it into WAMP message.

```
[
  48,
  25471,
  {
    "ppt_scheme": "mqtt",
    "ppt_serializer": "json"
  },
  "com.myapp.mqtt_processing",
  [Payload|binary]
]
```

Example. Dealer-to-Callee INVOCATION with encryption and key ID


```
[
  68,
  35477,
  1147,
  {
    "ppt_scheme": "wamp",
    "ppt_serializer": "cbor",
    "ppt_cipher": "xsalsa20poly1305",
    "ppt_keyid": "GTtQ37XGJO2O4R8Dvx4AUo8pe61D9evIWpKGQAPdOh0="
  },
  [Payload | binary]
]
```

Example. Dealer-to-Callee INVOCATION with MQTT payload

```
[
  68,
  35479,
  3344,
  {
    "ppt_scheme": "mqtt",
    "ppt_serializer": "native"
  },
  [Payload | binary]
]
```

Example. Callee-to-Dealer YIELD with encryption and key ID

```
[
  70,
  87683,
  {
    "ppt_scheme": "wamp",
    "ppt_serializer": "flatbuffers",
    "ppt_cipher": "xsalsa20poly1305",
    "ppt_keyid": "GTtQ37XGJO2O4R8Dvx4AUo8pe61D9evNSpGMDQWdOh1="
  },
  [Payload | binary]
]
```

Example. Callee-to-Dealer progressive YIELD with encryption and key ID

Nothing prevents the use of Payload Passthru Mode with other features such as, for example, Progressive Call Results.

```
[
  70,
  87683,
  {
    "ppt_scheme": "wamp",
    "ppt_serializer": "flatbuffers",
    "ppt_cipher": "xsalsa20poly1305",
    "ppt_keyid": "GTtQ37XGJO2O4R8Dvx4AUo8pe61D9evNSpGMDQWdOh1=",
    "progress": true
  },
  [Payload | binary]
]
```

Example. Dealer-to-Caller RESULT with encryption and key ID

```
[
  50,
  77133,
  {
    "ppt_scheme": "wamp",
    "ppt_serializer": "flatbuffers",
    "ppt_cipher": "xsalsa20poly1305",
    "ppt_keyid": "GTtQ37XGJO2O4R8Dvx4AUo8pe61D9evNSpGMDQWdOh1="
  },
  [Payload | binary]
]
```

Example. Dealer-to-Caller progressive RESULT with encryption and key ID

Nothing prevents the use of Payload Passthru Mode with other features such as, for example, Progressive Call Results.

```
[
  50,
  77133,
  {
    "ppt_scheme": "wamp",
    "ppt_serializer": "flatbuffers",
    "ppt_cipher": "xsalsa20poly1305",
    "ppt_keyid": "GTtQ37XGJO2O4R8Dvx4AUo8pe61D9evNSpGMDQWdOh1=",
    "progress": true
  },
  [Payload | binary]
]
```

Example. Callee-to-Dealer ERROR with encryption and key ID

```
[
  8,
  68,
  87683,
  {
    "ppt_scheme": "wamp",
    "ppt_serializer": "cbor",
    "ppt_cipher": "xsalsa20poly1305",
    "ppt_keyid": "GTtQ37XGJO2O4R8Dvx4AUo8pe61D9evNSpGMDQWdOh1="
  },
  "com.myapp.invalid_revenue_year",
  [Payload|binary]
]
```

Example. Publishing event to a topic with encryption and key ID

```
[
  16,
  45677,
  {
    "ppt_scheme": "wamp",
    "ppt_serializer": "cbor",
    "ppt_cipher": "xsalsa20poly1305",
    "ppt_keyid": "GTtQ37XGJO2O4R8Dvx4AUo8pe61D9evNSpGMDQWdOh1="
  },
  "com.myapp.mytopic1",
  [Payload|binary]
]
```

Example. Receiving event for a topic with encryption and key ID

```
[
  36,
  5512315355,
  4429313566,
  {
    "ppt_scheme": "wamp",
    "ppt_serializer": "flatbuffers",
    "ppt_cipher": "xsalsa20poly1305",
    "ppt_keyid": "GTtQ37XGJO2O4R8Dvx4AUo8pe61D9evNSpGMDQWdOh1="
  },
  [Payload|binary]
]
```

About Supported Serializers and Cryptographic Ciphers

WAMP serves as infrastructure for delivering messages between peers. Regardless of what encryption algorithm and serializer were chosen for Payload Passthru Mode, a *Router* shall not inspect and analyze the ppt_ options and payload of encrypted messages. The application is responsible for choosing serializers and ciphers known to every peer involved in message processing.

14.2. Payload End-to-End Encryption

TBD

15. Advanced Transports and Serializers

The only requirements that WAMP expects from a transport are: the transport must be message-based, bidirectional, reliable and ordered. This allows WAMP to run over different transports without any impact at the application layer.

Besides the WebSocket transport, the following WAMP transports are currently specified:

- [RawSocket Transport](#)
- [Batched WebSocket Transport](#)
- [LongPoll Transport](#)
- [Multiplexed Transport](#)

Other transports such as HTTP 2.0 ("SPDY") or UDP might be defined in the future.

15.1. RawSocket Transport

WAMP-over-RawSocket is an (alternative) transport for WAMP that uses length-prefixed, binary messages - a message framing different from WebSocket.

Compared to WAMP-over-WebSocket, WAMP-over-RawSocket is simple to implement, since there is no need to implement the WebSocket protocol which has some features that make it non-trivial (like a full HTTP-based opening handshake, message fragmentation, masking and variable length integers).

WAMP-over-RawSocket has even lower overhead than WebSocket, which can be desirable in particular when running on local connections like loopback TCP or Unix domain sockets. It is also expected to allow implementations in microcontrollers in under 2KB RAM.

WAMP-over-RawSocket can run over TCP, TLS, Unix domain sockets or any reliable streaming underlying transport. When run over TLS on the standard port for secure HTTPS (443), it is also able to traverse most locked down networking environments such as enterprise or mobile networks (unless man-in-the-middle TLS intercepting proxies are in use).

However, WAMP-over-RawSocket cannot be used with Web browser clients, since browsers do not allow raw TCP connections. Browser extensions would do, but those need to be installed in a browser. WAMP-over-RawSocket also (currently) does not support transport-level compression as WebSocket does provide (permessage-deflate WebSocket extension).

Endianness

WAMP-over-RawSocket uses *network byte order* ("big-endian"). That means, given a unsigned 32 bit integer

```
0x 11 22 33 44
```

the first octet sent out to (or received from) the wire is 0x11 and the last octet sent out (or received) is 0x44.

Here is how you would convert octets received from the wire into an integer in Python:

```
import struct

octets_received = b"\x11\x22\x33\x44"
i = struct.unpack(">L", octets_received)[0]
```

The integer received has the value 287454020.

And here is how you would send out an integer to the wire in Python:

```
octets_to_be_send = struct.pack(">L", i)
```

The octets to be sent are b"\x11\x22\x33\x44".

Handshake: Client-to-Router Request

WAMP-over-RawSocket starts with a handshake where the client connecting to a router sends 4 octets:

MSB	LSB
31	0
0111 1111	LLLL SSSS RRRR RRRR RRRR RRRR

The *first octet* is a magic octet with value 0x7F. This value is chosen to avoid any possible collision with the first octet of a valid HTTP request (see [here](#) and [here](#)). No valid HTTP request can have 0x7F as its first octet.

By using a magic first octet that cannot appear in a regular HTTP request, WAMP-over-RawSocket can be run e.g. on the same TCP listening port as WAMP-over-WebSocket or WAMP-over-LongPoll.

The *second octet* consists of a 4 bit LENGTH field and a 4 bit SERIALIZER field.

The LENGTH value is used by the *Client* to signal the **maximum message length** of messages it is willing to **receive**. When the handshake completes successfully, a *Router* MUST NOT send messages larger than this size.

The possible values for LENGTH are:

```
0: 2**9 octets
1: 2**10 octets
...
15: 2**24 octets
```

This means a *Client* can choose the maximum message length between **512** and **16M** octets.

The SERIALIZER value is used by the *Client* to request a specific serializer to be used. When the handshake completes successfully, the *Client* and *Router* will use the serializer requested by the *Client*.

The possible values for SERIALIZER are:

```
0: illegal
1: JSON
2: MessagePack
3 - 15: reserved for future serializers
```

Here is a Python program that prints all (currently) permissible values for the *second octet*:

```
SERMAP = {
    1: 'json',
    2: 'messagepack'
}

# map serializer / max. msg length to RawSocket handshake
# request or success reply (2nd octet)
for ser in SERMAP:
    for l in range(16):
        octet_2 = (l << 4) | ser
        print("serializer: {}, maxlen: {} => 0x{:02x}".format(SERMAP[ser], 2 ** (l + 9), octet_2))
```

The *third and forth octet* are **reserved** and MUST be all zeros for now.

Handshake: Router-to-Client Reply

After a *Client* has connected to a *Router*, the *Router* will first receive the 4 octets handshake request from the *Client*.

If the *first octet* differs from 0x7F, it is not a WAMP-over-RawSocket request. Unless the *Router* also supports other transports on the connecting port (such as WebSocket or LongPoll), the *Router* MUST **fail the connection**.

Here is an example of how a *Router* could parse the *second octet* in a *Clients* handshake request:

```
# map RawSocket handshake request (2nd octet) to
# serializer / max. msg length
for i in range(256):
    ser_id = i & 0x0f
    if ser_id != 0:
        ser = SERMAP.get(ser_id, 'currently undefined')
        maxlen = 2 ** ((i >> 4) + 9)
        print("{:02x} => serializer: {}, maxlen: {}".format(i, ser, maxlen))
    else:
        print("fail the connection: illegal serializer value")
```

When the *Router* is willing to speak the serializer requested by the *Client*, it will answer with a 4 octets response of identical structure as the *Client* request:

MSB	LSB
31	0
0111 1111 LLLL SSSS RRRR RRRR RRRR RRRR	

Again, the *first octet* MUST be the value 0x7F. The *third and forth octets* are reserved and MUST be all zeros for now.

In the *second octet*, the *Router* MUST echo the serializer value in `SERIALIZER` as requested by the *Client*.

Similar to the *Client*, the *Router* sets the `LENGTH` field to request a limit on the length of messages sent by the *Client*.

During the connection, *Router* MUST NOT send messages to the *Client* longer than the `LENGTH` requested by the *Client*, and the *Client* MUST NOT send messages larger than the maximum requested by the *Router* in its handshake reply.

If a message received during a connection exceeds the limit requested, a *Peer* MUST **fail the connection**.

When the *Router* is unable to speak the serializer requested by the *Client*, or it is denying the *Client* for other reasons, the *Router* replies with an error:

MSB	LSB
31	0
0111 1111 EEEE 0000 RRRR RRRR RRRR RRRR	

An error reply has 4 octets: the *first octet* is again the magic 0x7F, and the *third and forth octet* are reserved and MUST all be zeros for now.

The *second octet* has its lower 4 bits zero'ed (which distinguishes the reply from an success/accepting reply) and the upper 4 bits encode the error:

0: illegal (must not be used)
1: serializer unsupported
2: maximum message length unacceptable
3: use of reserved bits (unsupported feature)
4: maximum connection count reached
5 - 15: reserved for future errors

Note that the error code 0 **MUST NOT** be used. This is to allow storage of error state in a host language variable, while allowing 0 to signal the current state "no error"

Here is an example of how a *Router* might create the *second octet* in an error response:

```
ERRMAP = {  
    0: "illegal (must not be used)",  
    1: "serializer unsupported",  
    2: "maximum message length unacceptable",  
    3: "use of reserved bits (unsupported feature)",  
    4: "maximum connection count reached"  
}  
  
# map error to RawSocket handshake error reply (2nd octet)  
for err in ERRMAP:  
    octet_2 = err << 4  
    print("error: {} => 0x{:02x}").format(ERRMAP[err], err)
```

The *Client* - after having sent its handshake request - will wait for the 4 octets from *Router* handshake reply.

Here is an example of how a *Client* might parse the *second octet* in a *Router* handshake reply:

```
# map RawSocket handshake reply (2nd octet)  
for i in range(256):  
    ser_id = i & 0x0f  
    if ser_id:  
        # verify the serializer is the one we requested!  
        # if not, fail the connection!  
        ser = SERMAP.get(ser_id, 'currently undefined')  
        maxlen = 2 ** ((i >> 4) + 9)  
        print("{:02x} => serializer: {}, maxlen: {}".format(i, ser, maxlen))  
    else:  
        err = i >> 4  
        print("error: {}".format(ERRMAP.get(err, 'currently undefined')))
```

Serialization

To send a WAMP message, the message is serialized according to the WAMP serializer agreed in the handshake (e.g. JSON or MessagePack).

The length of the serialized messages in octets MUST NOT exceed the maximum requested by the *Peer*.

If the serialized length exceed the maximum requested, the WAMP message can not be sent to the *Peer*. Handling situations like the latter is left to the implementation.

E.g. a *Router* that is to forward a WAMP EVENT to a *Client* which exceeds the maximum length requested by the *Client* when serialized might:

- drop the event (not forwarding to that specific client) and track dropped events
- prohibit publishing to the topic already
- remove the event payload, and send an event with extra information (payload_limit_exceeded = true)

Framing

The serialized octets for a message to be sent are prefixed with exactly 4 octets.

```
MSB          LSB
31           0
RRRR RTTT LLLL LLLL LLLL LLLL LLLL LLLL
```

The *first octet* has the following structure

```
MSB  LSB
7    0
RRRR RTTT
```

The five bits RRRRR are reserved for future use and MUST be all zeros for now.

The three bits TTT encode the type of the transport message:

```
0: regular WAMP message
1: PING
2: PONG
3-7: reserved
```

The *three remaining octets* constitute an unsigned 24 bit integer that provides the length of transport message payload following, excluding the 4 octets that constitute the prefix.

For a regular WAMP message (TTT == 0), the length is the length of the serialized WAMP message: the number of octets after serialization (excluding the 4 octets of the prefix).

For a PING message (TTT == 1), the length is the length of the arbitrary payload that follows. A *Peer* MUST reply to each PING by sending exactly one PONG immediately, and the PONG MUST echo back the payload of the PING exactly.

For receiving messages with WAMP-over-RawSocket, a *Peer* will usually read exactly 4 octets from the incoming stream, decode the transport level message type and payload length, and then receive as many octets as the length was giving.

When the transport level message type indicates a regular WAMP message, the transport level message payload is unserialized according to the serializer agreed in the handshake and the processed at the WAMP level.

15.2. Message Batching

WAMP-over-Batched-WebSocket is a variant of WAMP-over-WebSocket where multiple WAMP messages are sent in one WebSocket message.

Using WAMP message batching can increase wire level efficiency further. In particular when using TLS and the WebSocket implementation is forcing every WebSocket message into a new TLS segment.

WAMP-over-Batched-WebSocket is negotiated between Peers in the WebSocket opening handshake by agreeing on one of the following WebSocket subprotocols:

- wamp.2.json.batched
- wamp.2.msgpack.batched
- wamp.2.cbor.batched

Batching with JSON works by serializing each WAMP message to JSON as normally, appending the single ASCII control character `\30` ([record separator](#)) octet `0x1e` to *each* serialized messages, and packing a sequence of such serialized messages into a single WebSocket message:

```
Serialized JSON WAMP Msg 1 | 0x1e |  
Serialized JSON WAMP Msg 2 | 0x1e | ...
```

Batching with MessagePack works by serializing each WAMP message to MessagePack as normally, prepending a 32 bit unsigned integer (4 octets in big-endian byte order) with the length of the serialized MessagePack message (excluding the 4 octets for the length prefix), and packing a sequence of such serialized (length-prefixed) messages into a single WebSocket message:

```
Length of Msg 1 serialization (uint32) |  
serialized MessagePack WAMP Msg 1 | ...
```

With batched transport, even if only a single WAMP message is to be sent in a WebSocket message, the (single) WAMP message needs to be framed as described above. In other words, a single WAMP message is sent as a batch of length **1**. Sending a batch of length **0** (no WAMP message) is illegal and a *Peer* MUST fail the transport upon receiving such a transport message.

15.3. HTTP Longpoll Transport

The *Long-Poll Transport* is able to transmit a WAMP session over plain old HTTP 1.0/1.1. This is realized by the Client issuing HTTP/POSTs requests, one for sending, and one for receiving. Those latter requests are kept open at the server when there are no messages currently pending to be received.

Opening a Session

With the Long-Poll Transport, a Client opens a new WAMP session by sending a HTTP/POST request to a well-known URL, e.g.

```
http://mypp.com/longpoll/open
```

Here, `http://mypp.com/longpoll` is the base URL for the Long-Poll Transport and `/open` is a path dedicated for opening new sessions.

The HTTP/POST request SHOULD have a Content-Type header set to `application/json` and MUST have a request body with a JSON document that is a dictionary:

```
{
  "protocols": ["wamp.2.json"]
}
```

The (mandatory) `protocols` attribute specifies the protocols the client is willing to speak. The server will chose one from this list when establishing the session or fail the request when no protocol overlap was found.

The valid protocols are:

- `wamp.2.json.batched`
- `wamp.2.json`
- `wamp.2.msgpack.batched`
- `wamp.2.msgpack`
- `wamp.2.cbor.batched`
- `wamp.2.cbor`

The request path with this and subsequently described HTTP/POST requests MAY contain a query parameter `x` with some random or sequentially incremented value:

<http://mypp.com/longpoll/open?x=382913>

The value is ignored, but may help in certain situations to prevent intermediaries from caching the request.

Returned is a JSON document containing a transport ID and the protocol to speak:

```
{
  "protocol": "wamp.2.json",
  "transport": "kjmd3sBLOUnb3Fyr"
}
```

As an implied side-effect, two HTTP endpoints are created

```
http://mypp.com/longpoll/<transport_id>/receive
http://mypp.com/longpoll/<transport_id>/send
```

where `transport_id` is the transport ID returned from `open`, e.g.

```
http://mypp.com/longpoll/kjmd3sBLOUnb3Fyr/receive
http://mypp.com/longpoll/kjmd3sBLOUnb3Fyr/send
```

Receiving WAMP Messages

The Client will then issue HTTP/POST requests (with empty request body) to

```
http://mypp.com/longpoll/kjmd3sBLOUnb3Fyr/receive
```

When there are WAMP messages pending downstream, a request will return with a single WAMP message (unbatched modes) or a batch of serialized WAMP messages (batched mode).

The serialization format used is the one agreed during opening the session.

The batching uses the same scheme as with `wamp.2.json.batched` and `wamp.2.msgpack.batched` transport over WebSocket.

Note: In unbatched mode, when there is more than one message pending, there will be at most one message returned for each request. The other pending messages must be retrieved by new requests. With batched mode, all messages pending at request time will be returned in one batch of messages.

Sending WAMP Messages

For sending WAMP messages, the *Client* will issue HTTP/POST requests to

```
http://mypp.com/longpoll/kjmd3sBLOUnb3Fyr/send
```

with request body being a single WAMP message (unbatched modes) or a batch of serialized WAMP messages (batched mode).

The serialization format used is the one agreed during opening the session.

The batching uses the same scheme as with `wamp.2.json.batched` and `wamp.2.msgpack.batched` transport over WebSocket.

Upon success, the request will return with HTTP status code 202 ("no content"). Upon error, the request will return with HTTP status code 400 ("bad request").

Closing a Session

To orderly close a session, a Client will issue a HTTP/POST to

```
http://mypp.com/longpoll/kjmd3sBLOUnb3Fyr/close
```

with an empty request body. Upon success, the request will return with HTTP status code 202 ("no content").

15.4. Binary support in JSON

Binary data follows a convention for conversion to JSON strings.

A byte array is converted to a JSON string as follows:

1. convert the byte array to a Base64 encoded (host language) string
2. prepend the string with a `\0` character
3. serialize the string to a JSON string

where Base64 encoding follows Section 4 of [\[RFC4648\]](#).

Example

Consider the byte array (hex representation):

```
10e3ff9053075c526f5fc06d4fe37cdb
```

This will get converted to Base64

```
EOP/kFMHXFJvX8BtT+N82w==
```

prepended with \0

```
\x00EOP/kFMHXFJvX8BtT+N82w==
```

and serialized to a JSON string

```
"\\u0000EOP/kFMHXFJvX8BtT+N82w=="
```

A JSON string is unserialized to either a string or a byte array using the following procedure:

1. Unserialize a JSON string to a host language (Unicode) string
2. If the string starts with a \0 character, interpret the rest (after the first character) as Base64 and decode to a byte array
3. Otherwise, return the Unicode string

Below are complete Python and JavaScript code examples for conversion between byte arrays and JSON strings.

Python

Here is a complete example in Python showing how byte arrays are converted to and from JSON:

```
import os, base64, json, sys, binascii

data_in = os.urandom(16)
print("In: {}".format(binascii.hexlify(data_in)))

# encoding
encoded = json.dumps('\0' + base64.b64encode(data_in).
                    decode('ascii'))

print("JSON: {}".format(encoded))

# decoding
decoded = json.loads(encoded)
if type(decoded) == unicode:
    if decoded[0] == '\0':
        data_out = base64.b64decode(decoded[1:])
    else:
        data_out = decoded

print("Out: {}".format(binascii.hexlify(data_out)))

assert(data_out == data_in)
```

JavaScript

Here is a complete example in JavaScript showing how byte arrays are converted to and from JSON:

```
var data_in = new Uint8Array(new ArrayBuffer(16));

// initialize test data
for (var i = 0; i < data_in.length; ++i) {
  data_in[i] = i;
}
console.log(data_in);

// convert byte array to raw string
var raw_out = "";
for (var i = 0; i < data_in.length; ++i) {
  raw_out += String.fromCharCode(data_in[i]);
}

// base64 encode raw string, prepend with \0
// and serialize to JSON
var encoded = JSON.stringify("\0" + window.btoa(raw_out));
console.log(encoded); // "\u0000AAECAwQFBgcICQoLDA0ODw=="

// unserialize from JSON
var decoded = JSON.parse(encoded);

var data_out;
if (decoded.charCodeAt(0) === 0) {
  // strip first character and decode base64 to raw string
  var raw = window.atob(decoded.substring(1));

  // convert raw string to byte array
  var data_out = new Uint8Array(new ArrayBuffer(raw.length));
  for (var i = 0; i < raw.length; ++i) {
    data_out[i] = raw.charCodeAt(i);
  }
} else {
  data_out = decoded;
}

console.log(data_out);
```

15.5. Multiplexed Transport

A Transport may support the multiplexing of multiple logical transports over a single "physical" transport.

By using such a Transport, multiple WAMP sessions can be transported over a single underlying transport at the same time.

As an example, the proposed [WebSocket extension "permessage-priority"](#) would allow creating multiple logical Transports for WAMP over a single underlying WebSocket connection.

Sessions running over a multiplexed Transport are completely independent: they get assigned different session IDs, may join different realms and each session needs to authenticate itself.

Because of above, Multiplexed Transports for WAMP are actually not detailed in the WAMP spec, but a feature of the transport being used.

Note: Currently no WAMP transport supports multiplexing. The work on the MUX extension with WebSocket has stalled, and the permessage-priority proposal above is still just a proposal. However, with RawSocket, we should be able to add multiplexing in the future (with downward compatibility).

16. WAMP Interfaces

WAMP was designed with the goals of being easy to approach and use for application developers. Creating a procedure to expose some custom functionality should be possible in any supported programming language using that language's native elements, with the least amount of additional effort.

Following from that, WAMP uses *dynamic typing* for the application payloads of calls, call results and error, as well as event payloads.

A WAMP router will happily forward *any* application payload on *any* procedure or topic URI as long as the client is *authorized* (has permission) to execute the respective WAMP action (call, register, publish or subscribe) on the given URI.

This approach has served WAMP well, as application developers can get started immediately, and evolve and change payloads as they need without extra steps. These advantages in flexibility of course come at a price, as nothing is free, and knowing that price is important to be aware of the tradeoffs one is accepting when using dynamic typing:

- problematic coordination of *Interfaces* within larger developer teams or between different parties
- no easy way to stabilize, freeze, document or share *Interfaces*
- no way to programmatically describe *Interfaces* ("interface reflection") at run-time

Problems such as above could be avoided when WAMP supported an *option* to formally define WAMP-based *Interfaces*. This needs to answer the following questions:

1. How to specify the args | List and kwargs | Dict application payloads that are used in WAMP calls, errors and events?
2. How to specify the type and URI (patterns) for WAMP RPCs *Procedures* and WAMP PubSub *Topics* that make up an *Interface*, and how to identify an *Interface* itself as a collection of *Procedures* and *Topics*?
3. How to package, publish and share *Catalogs* as a collection of *Interfaces* plus metadata

The following sections will describe the solution to each of above questions using WAMP IDL.

Using WAMP Interfaces finally allows to support the following application developer level features:

1. router-based application payload validation and enforcement
2. WAMP interface documentation generation and autodocs Web service
3. publication and sharing of WAMP Interfaces and Catalogs
4. client binding code generation from WAMP Interfaces
5. run-time WAMP type reflection as part of the WAMP meta API

16.1. WAMP IDL

16.1.1. Application Payload Typing

To define the application payload `Arguments|list` and `ArgumentsKw|dict`, WAMP IDL reuses the [FlatBuffers IDL](#), specifically, we map a pair of `Arguments|list` and `ArgumentsKw|dict` to a FlatBuffers Table with WAMP defined FlatBuffers *Attributes*.

User defined WAMP application payloads are transmitted in `Arguments|list` and `ArgumentsKw|dict` elements of the following WAMP messages:

- PUBLISH
- EVENT
- CALL
- INVOCATION
- YIELD
- RESULT
- ERROR

A *Publisher* uses the

- `PUBLISH.Arguments|list` and `PUBLISH.ArgumentsKw|dict`

message elements to send the event payload to be published to the *Broker* in PUBLISH messages. When the event is accepted by the *Broker*, it will dispatch an EVENT message with

- `EVENT.Arguments|list` and `EVENT.ArgumentsKw|dict`

message elements to all (eligible, and not excluded) *Subscribers*.

A *Caller* uses the

- `CALL.Arguments|list` and `CALL.ArgumentsKw|dict`

message elements to send the call arguments to be used to the *Dealer* in CALL messages. When the call is accepted by the *Dealer*, it will forward

- `INVOCATION.Arguments|list` and `INVOCATION.ArgumentsKw|dict`

to the (or one of) *Callee*, and receive YIELD messages with

- YIELD.Arguments | list and YIELD.ArgumentsKw | dict

message elements, which it will return to the original *Caller* in RESULT messages with

- RESULT.Arguments | list and RESULT.ArgumentsKw | dict

In the error case, a *Callee* MAY return an ERROR message with

- ERROR.Arguments | list and ERROR.ArgumentsKw | dict

message elements, which again is returned to the original *Caller*.

It is important to note that the above messages and message elements are the only ones free for use with application and user defined payloads. In particular, even though the following WAMP messages and message element carry payloads defined by the specific WAMP authentication method used, they do *not* carry arbitrary application payloads: HELLO.Details["authextra"] | dict, WELCOME.Details["authextra"] | dict, CHALLENGE.Extra | dict, AUTHENTICATE.Extra | dict.

For example, the [Session Meta API](#) includes a procedure to [kill all sessions by authid](#) with:

Positional arguments (args | list)

1. authid | string - The authentication ID identifying sessions to close.

Keyword arguments (kwargs | dict)

1. reason | uri - reason for closing sessions, sent to clients in GOODBYE.Reason
2. message | string - additional information sent to clients in GOODBYE.Details under the key "message".

as arguments. When successful, this procedure will return a call result with:

Positional results (results | list)

1. sessions | list - The list of WAMP session IDs of session that were killed.

Keyword results (kwresults | dict)

1. None

To specify the call arguments in FlatBuffers IDL, we can define a FlatBuffers table for both args and kwargs:

```
/// Call args/kwarg for "wamp.session.kill_by_authid"
table SessionKillByAuthid
{
  /// The WAMP authid of the sessions to kill.
  authid: string (wampuri);

  /// A reason URI provided to the killed session(s).
  reason: string (kwarg, wampuri);

  /// A message provided to the killed session(s).
  message: string (kwarg);
}
```

The table contains the list args as table elements (in order), unless the table element has an *Attribute* kwarg, in which case the element one in kwarg.

The attributes wampid and wampuri are special markers that denote values that follow the respective WAMP identifier rules for WAMP IDs and URIs.

When successful, the procedure will return a list of WAMP session IDs of session that were killed. Again, we can map this to FlatBuffers IDL:

```
table WampIds
{
  /// List of WAMP IDs.
  value: [uint64] (wampid);
}
```

16.1.2. WAMP IDL Attributes

WAMP IDL uses *custom FlatBuffer attributes* to

- mark kwarg fields which map to WAMP keyword argument vs arg (default)
- declare fields of a scalar base type to follow (stricter) WAMP rules (for IDs and URIs)
- specify the WAMP action type, that is *Procedure* vs *Topic*, on service declarations

"Attributes may be attached to a declaration, behind a field, or after the name of a table/struct/enum/union. These may either have a value or not. Some attributes like deprecated are understood by the compiler; user defined ones need to be declared with the attribute declaration (like priority in the example above), and are available to query if you parse the schema at runtime. This is useful if you write your own code generators/editors etc., and you wish to add additional information specific to your tool (such as a help text)." (from [source](#)).

The *Attributes* used in WAMP IDL are defined in <WAMP API Catalog>/src/wamp.fbs, and are described in the following sections:

- arg, kwarg
- wampid
- wampname, wampname_s
- wampuri, wampuri_s, wampuri_p, wampuri_sp, wampuri_pp, wampuri_spp
- uuid
- ethadr
- type

WAMP Positional and Keyword-based Payloads

Positional payloads `args|list` and keyword-based payloads `kwargs|dict` are table elements that have one of the following *Attributes*:

- arg (default)
- kwarg

One pair of `args` and `kwarg` types is declared by one FlatBuffer table with optional attributes on table fields, and the following rules apply or must be followed:

1. If neither `arg` nor `kwarg` attribute is provided, `arg` is assumed.
2. Only one of either `arg` or `kwarg` MUST be specified.
3. When a field has an attribute `kwarg`, all subsequent fields in the same table MUST also have attribute `kwarg`.

WAMP IDs and URIs

Integers which contain WAMP IDs use *Attribute*

1. `wampid`: WAMP ID, that is an integer $[1, 2^{53}]$

Strings which contain WAMP names ("URI components"), for e.g. WAMP roles or authids use *Attributes*

1. `wampname`: WAMP URI component (aka "name"), loose rules (minimum required to combine to dotted URIs), must match regular expression `^[^\s\.#]+$.`
2. `wampname_s`: WAMP URI component (aka "name"), strict rules (can be used as identifier in most languages), must match regular expression `^[da-z_]+$.`

Strings which contain WAMP URIs or URI patterns use *Attribute*

1. `wampuri`: WAMP URI, loose rules, no empty URI components (aka "concrete or fully qualified URI"), must match regular expression `^[^\s\.#]+\.[^\s\.#]+$.`
2. `wampuri_s`: WAMP URI, strict rules, no empty URI components, must match regular expression `^[da-z_]+\.[da-z_]+$.`

3. wampuri_p: WAMP URI or URI (prefix or wildcard) pattern, loose rules (minimum required to combine to dotted URIs), must match regular expression `^(([\s\.\#]+\.)|\.)*([\s\.\#]+)?$`.
4. wampuri_sp: WAMP URI or URI (prefix or wildcard) pattern, strict rules (can be used as identifier in most languages), must match regular expression `^([\da-z_]+\.)|\.)*([\da-z_]+)?$`.
5. wampuri_pp: WAMP URI or URI prefix pattern, loose rules (minimum required to combine to dotted URIs), must match regular expression `^([\s\.\#]+\.)*([\s\.\#]*)$`.
6. wampuri_spp: WAMP URI or URI prefix pattern, strict rules (can be used as identifier in most languages), must match regular expression `^([\da-z_]+\.)*([\da-z_]*)$`.

Type/Object UUIDs

Types and generally any objects can be globally identified using UUIDs [\[RFC4122\]](#). UUIDs can be used in WAMP IDL using the *uuid Attribute*.

```
// UUID (canonical textual representation).
my_field1: string (uuid);

// UUID (128 bit binary).
my_field2: uint128_t (uuid);
```

The `uint128_t` is a struct type defined as

```
// An unsigned integer with 128 bits.
struct uint128_t {
    // Least significand 32 bits.
    w0: uint32;

    // 2nd significand 32 bits.
    w1: uint32;

    // 3rd significand 32 bits.
    w2: uint32;

    // Most significand 32 bits.
    w3: uint32;
}
```

Ethereum Addresses

Ethereum addresses can be used to globally identify types or generally any object where the global ID also needs to be conflict free, consensually shared and owned by a respective Ethereum network user. Ethereum addresses can be used in WAMP IDL using the *ethadr Attribute*:

```
// Ethereum address (checksummed HEX encoded address).
my_field1: string (ethadr);

// Ethereum address (160 bit binary).
my_field2: uint160_t (ethadr);
```

The `uint160_t` is a struct type defined as

```
/// An unsigned integer with 160 bits.
struct uint160_t {
    /// Least significand 32 bits.
    w0: uint32;

    /// 2nd significand 32 bits.
    w1: uint32;

    /// 3rd significand 32 bits.
    w2: uint32;

    /// 4th significand 32 bits.
    w3: uint32;

    /// Most significand 32 bits.
    w4: uint32;
}
```

WAMP Actions or Service Elements

The type of WAMP service element **procedure**, **topic** or **interface** is designated using the *Attribute*

1. type: one of "procedure", "topic" or "interface"

The type *Attribute* can be used to denote WAMP service interfaces, e.g. continuing with above WAMP Meta API procedure example, the `wamp.session.kill_by_authid` procedure can be declared like this:

```
rpc_service IWampMeta(type: "interface",
    uuid: "88711231-3d95-44bc-9464-58d871dd7fd7",
    wampuri: "wamp")
{
    session_kill_by_authid (SessionKillByAuthid): WampIds (
        type: "procedure",
        wampuri: "wamp.session.kill_by_authid"
    );
}
```

The value of attribute type specifies a WAMP *Procedure*, and the call arguments and result types of the procedure are given by:

- `SessionKillByAuthid`: procedure call arguments `args` (positional argument) and `kwargs` (keyword arguments) call argument follow this type
- `WampIds`: procedure call results `args` (positional results) and `kwargs` (keyword results)

The procedure will be registered under the WAMP URI `wamp.session.kill_by_authid` on the respective realm.

16.1.3. WAMP Service Declaration

WAMP services include

- *Procedures* registered by *Callees*, available for calling from *Callers*
- *Topics* published to by *Publishers*, available for subscribing by *Subscribers*

We map the two WAMP service types to FlatBuffers IDL using the *Attribute* type == "procedure" | "topic" as in this example:

```
rpc_service IWampMeta(type: "interface",
                      uuid: "88711231-3d95-44bc-9464-58d871dd7fd7",
                      wampuri: "wamp")
{
  session_kill_by_authid (SessionKillByAuthid): WampIds (
    type: "procedure",
    wampuri: "wamp.session.kill_by_authid"
  );

  session_on_leave (SessionInfo): Void (
    type: "topic",
    wampuri: "wamp.session.on_leave"
  );
}
```

When the procedure `wamp.session.kill_by_authid` is called to kill all sessions with a given `authid`, the procedure will return a list of WAMP session IDs of the killed sessions via `WampIds`. Independently, meta events on topic `wamp.session.on_leave` are published with detailed `SessionInfo` of the sessions left as event payload. This follows a common "do-something-and-notify-observers" pattern for a pair of a procedure and topic working together.

The *Interface* then collects a number of *Procedures* and *Topics* under one named unit of type == "interface" which includes a UUID in an *uuid Attribute*.

Declaring Services

Declaring services involves three element types:

- *Topics*
- *Procedures*
- *Interfaces*

The general form for declaring *Topics* is:

```
<TOPIC-METHOD> (<TOPIC-PAYLOAD-TABLE>): Void (
  type: "topic",
  wampuri: <TOPIC-URI>
);
```


The application payload transmitted in EVENTS is typed via <TOPIC-PAYLOAD-TABLE>. The return type MUST always be Void, which is a dummy marker type declared in wamp.fbs.

Note: With *Acknowledge Event Delivery* (future), when a *Subscriber* receives an EVENT, the *Subscriber* will return an *Event-Acknowledgement* including args/ kwargs. Once we do have this feature in WAMP PubSub, the type of the *Event-Acknowledgement* can be specified using a non-Void return type.

The general form for declaring *Procedures* is:

```
<PROCEDURE-METHOD> (<CALL-PAYLOAD-TABLE>): <CALLRESULT-PAYLOAD-TABLE> (  
  type: "procedure",  
  wampuri: <PROCEDURE-URI>  
);
```

The application payload transmitted in CALLs is typed via <CALL-PAYLOAD-TABLE>. The return type of the CALL is typed via <CALLRESULT-PAYLOAD-TABLE>.

The general form for declaring *Interfaces*, which collect *Procedures* and *Topics* is:

```
rpc_service <INTERFACE> (  
  type: "interface",  
  uuid: <INTERFACE-UUID>,  
  wampuri: <INTERFACE-URI-PREFIX>  
) {  
  /// Method declarations of WAMP Procedures and Topics  
}
```

Note: We are reusing FlatBuffers IDL here, specifically the `rpc_service` service definitions which [were designed for gRPC](#). We reuse this element to declare both WAMP *Topics* and *Procedures* by using the type Attribute. Do not get confused with "rpc" in `rpc_service`.

Declaring Progressive Call Results

Write me.

Declaring Call Errors

Write me.

16.2. Interface Catalogs

Collections of types defined in FlatBuffers IDL are bundled in *Interface Catalogs* which are just ZIP files with

- one [catalog.yaml](#) file with catalog metadata
- one or more *.bfbs compiled FlatBuffer IDL schemas

and optionally

- schema source files
- image and documentation files

16.2.1. Catalog Archive File

The contents of an example.zip interface catalog:

```
unzip -l build/example.zip
Archive: build/example.zip
Length  Date   Time   Name
-----  -
    0 1980-00-00 00:00 schema/
14992 1980-00-00 00:00 schema/example2.bfbs
15088 1980-00-00 00:00 schema/example4.bfbs
13360 1980-00-00 00:00 schema/example3.bfbs
 8932 1980-00-00 00:00 schema/example1.bfbs
 6520 1980-00-00 00:00 schema/wamp.bfbs
 1564 1980-00-00 00:00 README.md
    0 1980-00-00 00:00 img/
13895 1980-00-00 00:00 img/logo.png
 1070 1980-00-00 00:00 LICENSE.txt
 1288 1980-00-00 00:00 catalog.yaml
-----
 76709                11 files
```

The bundled Catalog Interfaces in above are FlatBuffers binary schema files which are compiled using flatc

```
flatc -o ./schema --binary --schema --bfbs-comments --bfbs-builtins ./src
```

from FlatBuffers IDL sources, for example:

```
rpc_service IExample1 (  
  type: "interface", uuid: "bf469db0-efea-425b-8de4-24b5770e6241"  
) {  
  my_procedure1 (TestRequest1): TestResponse1 (  
    type: "procedure", wampuri: "com.example.my_procedure1"  
  );  
  
  on_something1 (TestEvent1): Void (  
    type: "topic", wampuri: "com.example.on_something1"  
  );  
}
```

16.2.2. Catalog Metadata

The catalog.yaml file contains catalog metadata in [YAML Format](#):

Field	Description
name	Catalog name, which must contain only lower-case letter, numbers, hyphen and underscore so the catalog name can be used in HTTP URLs
version	Catalog version (e.g. semver or calendarver version string)
title	Catalog title for display purposes
description	Catalog description, a short text describing the API catalog
schemas	FlatBuffers schemas compiled into binary schema reflection format
author	Catalog author
publisher	Ethereum Mainnet address of publisher
license	SPDX license identifier (see https://spdx.org/licenses/) for the catalog
keywords	Catalog keywords to hint at the contents, topic, usage or similar of the catalog
homepage	Catalog home page or project page
git	Git source repository location
theme	Catalog visual theme

Table 18

Here is a complete example:

```
name: example
version: 22.6.1
title: WAMP Example API Catalog
description: An example of a WAMP API catalog.
schemas:
- schema/example1.bfbs
- schema/example2.bfbs
- schema/example3.bfbs
- schema/example4.bfbs
author: typedef int GmbH
publisher: "0x60CC48BFC44b48A53e793FE4cB50e2d625BABB27"
license: MIT
keywords:
- wamp
- sample
homepage: https://wamp-protocol.org/
git: https://github.com/wamp-protocol/wamp-protocol.git
theme:
  background: "#333333"
  text: "#e0e0e0"
  highlight: "#00ccff"
  logo: img/logo.png
```

16.2.3. Catalog Sharing and Publication

Archive File Preparation

The [ZIP](#) archive format and tools, by default, include filesystem and other metadata from the host producing the archive. That information usually changes, per-archive run, as e.g. the current datetime is included, which obviously progresses.

When sharing and publishing a WAMP Interface Catalog, it is crucial that the archive only depends on the actual contents of the compressed files.

Removing all unwanted ZIP archive metadata can be achieved using [stripzip](#):

```
stripzip example.zip
```

The user build scripts for compiling and bundling an Interface Catalog ZIP file **MUST** be repeatable, and only depend on the input source files. A build process that fulfills this requirement is called [Reproducible build](#).

The easiest way to check if your build scripts producing `example.zip` is reproducible is repeat the build and check that the file fingerprint of the resulting archive stays the same:

```
openssl sha256 example.zip
```

Catalog Publication on Ethereum and IPFS

Write me.

16.3. Interface Reflection

Feature status: **sketch**

Reflection denotes the ability of WAMP peers to examine the procedures, topics and errors provided or used by other peers.

I.e. a WAMP *Caller*, *Callee*, *Subscriber* or *Publisher* may be interested in retrieving a machine readable list and description of WAMP procedures and topics it is authorized to access or provide in the context of a WAMP session with a *Dealer* or *Broker*.

Reflection may be useful in the following cases:

- documentation
- discoverability
- generating stubs and proxies

WAMP predefines the following procedures for performing run-time reflection on WAMP peers which act as *Brokers* and/or *Dealers*.

Predefined WAMP reflection procedures to *list* resources by type:

```
wamp.reflection.topic.list  
wamp.reflection.procedure.list  
wamp.reflection.error.list
```

Predefined WAMP reflection procedures to *describe* resources by type:

```
wamp.reflection.topic.describe  
wamp.reflection.procedure.describe  
wamp.reflection.error.describe
```

A peer that acts as a *Broker* SHOULD announce support for the reflection API by sending

```
HELLO.Details.roles.broker.reflection | bool := true
```

A peer that acts as a *Dealer* SHOULD announce support for the reflection API by sending

```
HELLO.Details.roles.dealer.reflection|bool := true
```

Since *Brokers* might provide (broker) procedures and *Dealers* might provide (dealer) topics, both SHOULD implement the complete API above (even if the peer only implements one of *Broker* or *Dealer* roles).

Reflection Events and Procedures

A topic or procedure is defined for reflection:

```
wamp.reflect.define
```

A topic or procedure is asked to be described (reflected upon):

```
wamp.reflect.describe
```

A topic or procedure has been defined for reflection:

```
wamp.reflect.on_define
```

A topic or procedure has been undefined from reflection:

```
wamp.reflect.on_undefine
```

17. Router-to-Router Links

Write me.

1. Resolve global realm name R_name via ENS to the on-chain address R_adr of the realm.
2. Retrieve list of Domains R_DR routing realm R_adr .
3. Retrieve the node's $N1$ own domain D_N1 given the node's address $N1_adr$.
4. Check D_N1 is in R_DR .
5. Select a domain D from R_DR and get endpoint E for D .
6. Connect to D and authenticate via WAMP-Cryptosign.
7. Verify connected node $N2$ by checking against D
8. Subscribe to `wamp.r2r.traffic_payable`

9. When receiving a traffic payable event, buy the respective key by calling `xbr.pool.buy_key`, and calling `wamp.r2r.submit_traffic_payment`, which returns a traffic usage report.

Data Spaces are end-to-end encrypted routing realms connecting data driven microservices.

The message routing between the microservice endpoints in

18. Advanced Profile URIs

WAMP pre-defines the following error URIs for the **Advanced Profile**. WAMP peers **SHOULD** only use the defined error messages.

18.1. Authentication

No authentication method the *Client* offered is accepted.

```
wamp.error.no_matching_auth_method
```

The *Client* attempted to authenticate for a non-existing *Realm* (realm | string).

```
wamp.error.no_such_realm
```

The *Client* attempted to authenticate for a non-existing *Role* (authrole | string).

```
wamp.error.no_such_role
```

The *Client* authenticated for a non-existing *Principal* (authid | string).

```
wamp.error.no_such_principal
```

The authentication as presented by the *Client* is denied (e.g. "wrong password").

```
wamp.error.authentication_denied
```

The *Client* authentication was rejected due to a technical runtime failure ("fail secure" operation).

```
wamp.error.authentication_failed
```

The *Client* did not provide the required, non-anonymous, authentication information.

```
wamp.error.authentication_required
```

18.2. Authorization

The *Principal* is not authorized to perform such *Action*.

```
wamp.error.authorization_denied
```

Authorization of the *Principal* to perform the given *Action* was rejected due to a technical runtime failure ("fail secure" operation).

```
wamp.error.authorization_failed
```

Authorization of the *Principal* is required to perform the given *Action*. This can be used for capability-based access control.

```
wamp.error.authorization_required
```

18.3. Remote Procedure Calls

A *Dealer* or (U+00A0)*Callee* canceled a call previously issued

```
wamp.error.canceled
```

A *Dealer* or (U+00A0)*Callee* terminated a call that timed out

```
wamp.error.timeout
```

A *Peer* requested an interaction with an option that was disallowed by the *Router*

```
wamp.error.option_not_allowed
```

A *Router* rejected client request to disclose its identity

```
wamp.error.option_disallowed.disclose_me
```

A *Router* encountered a network failure

```
wamp.error.network_failure
```


A *Callee* is not able to handle an invocation for a *call* and intends for the *Router* to re-route the *call* to another fitting *Callee*. For details, refer to [RPC Call Rerouting](#)

```
wamp.error.unavailable
```

A *Dealer* could not perform a call, since a procedure with the given URI is registered, but all available registrations have responded with `wamp.error.unavailable`

```
wamp.error.no_available_callee
```

A *Dealer* received a CALL message with advanced features that cannot be processed by the *Callee*

```
wamp.error.feature_not_supported
```

19. IANA Considerations

WAMP uses the Subprotocol Identifier `wamp` registered with the [WebSocket Subprotocol Name Registry](#), operated by the Internet Assigned Numbers Authority (IANA).

20. Conformance Requirements

All diagrams, examples, and notes in this specification are non-normative, as are all sections explicitly marked non-normative. Everything else in this specification is normative.

The key words "MUST", "MUST NOT", "REQUIRED", "SHALL", "SHALL NOT", "SHOULD", "SHOULD NOT", "RECOMMENDED", "MAY", and "OPTIONAL" in this document are to be interpreted as described in RFC 2119 [[RFC2119](#)].

Requirements phrased in the imperative as part of algorithms (such as "strip any leading space characters" or "return false and abort these steps") are to be interpreted with the meaning of the key word ("MUST", "SHOULD", "MAY", etc.) used in introducing the algorithm.

Conformance requirements phrased as algorithms or specific steps MAY be implemented in any manner, so long as the end result is equivalent.

20.1. Terminology and Other Conventions

Key terms such as named algorithms or definitions are indicated like *this* when they first occur, and are capitalized throughout the text.

21. Contributors

WAMP was developed in an open process from the beginning, and a lot of people have contributed ideas and other feedback. Here we are listing people who have opted in to being mentioned:

- Alexander Goedde
- Amber Brown
- Andrew Gillis
- David Chappelle
- Elvis Stansvik
- Emile Cormier
- Felipe Gasper
- Johan 't Hart
- Josh Soref
- Konstantin Burkalev
- Pahaz Blinov
- Paolo Angioletti
- Roberto Requena
- Roger Erens
- Christoph Herzog
- Tobias Oberstein
- Zhigang Wang

22. Normative References

- [RFC3629] Yergeau, F., "UTF-8, a transformation format of ISO 10646", STD 63, RFC 3629, DOI 10.17487/RFC3629, November 2003, <<https://www.rfc-editor.org/info/rfc3629>>.
- [RFC3986] Berners-Lee, T., Fielding, R., and L. Masinter, "Uniform Resource Identifier (URI): Generic Syntax", STD 66, RFC 3986, DOI 10.17487/RFC3986, January 2005, <<https://www.rfc-editor.org/info/rfc3986>>.
- [RFC4122] Leach, P., Mealling, M., and R. Salz, "A Universally Unique Identifier (UUID) URN Namespace", RFC 4122, DOI 10.17487/RFC4122, July 2005, <<https://www.rfc-editor.org/info/rfc4122>>.
- [RFC4648] Josefsson, S., "The Base16, Base32, and Base64 Data Encodings", RFC 4648, DOI 10.17487/RFC4648, October 2006, <<https://www.rfc-editor.org/info/rfc4648>>.

- [RFC6455] Fette, I. and A. Melnikov, "The WebSocket Protocol", RFC 6455, DOI 10.17487/RFC6455, December 2011, <<https://www.rfc-editor.org/info/rfc6455>>.
- [RFC7159] Bray, T., Ed., "The JavaScript Object Notation (JSON) Data Interchange Format", RFC 7159, DOI 10.17487/RFC7159, March 2014, <<https://www.rfc-editor.org/info/rfc7159>>.
- [RFC8032] Josefsson, S. and I. Liusvaara, "Edwards-Curve Digital Signature Algorithm (EdDSA)", RFC 8032, DOI 10.17487/RFC8032, January 2017, <<https://www.rfc-editor.org/info/rfc8032>>.
- [RFC8949] Bormann, C. and P. Hoffman, "Concise Binary Object Representation (CBOR)", STD 94, RFC 8949, DOI 10.17487/RFC8949, December 2020, <<https://www.rfc-editor.org/info/rfc8949>>.

23. Informative References

- [RFC2119] Bradner, S., "Key words for use in RFCs to Indicate Requirement Levels", BCP 14, RFC 2119, DOI 10.17487/RFC2119, March 1997, <<https://www.rfc-editor.org/info/rfc2119>>.

Index

=

=

=D_N1 [Section 17, Paragraph 2, Item 5](#)

Author's Address

Tobias Oberstein

typedef int GmbH

Email: tobias.oberstein@typedefint.eu