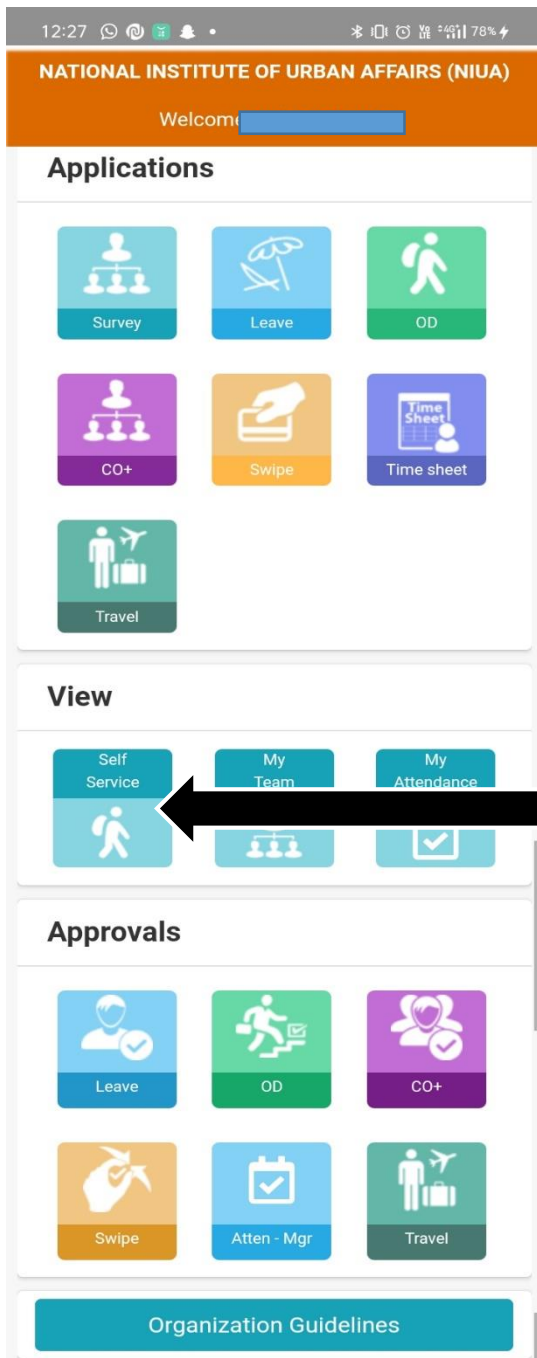


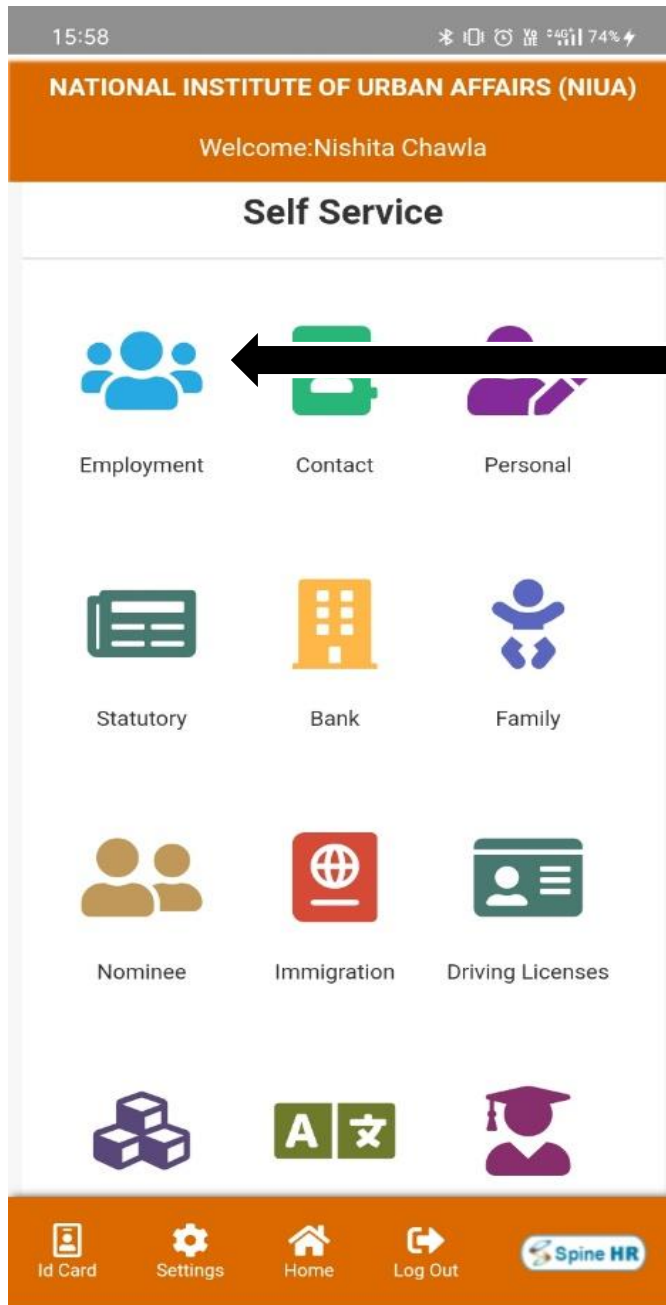
# Steps to check Relevant Details



# For Mobile Users

➤ This is the Home Page.

1. Click on Self Service



2. Click on “**Employment**”



Nishita Chawla  
Junior Associate

Name

Code

Fathers Name

Spouse Name

Date of Birth

Gender

Joining Date

Confirmation Dt

Grade

Branch

Division

Department

Category

Group

Project Code

UAN

PRAN

Adhar Number

Bank A/C No


Bank A/C No.1

Bank A/C No.2

Bank A/C No.3

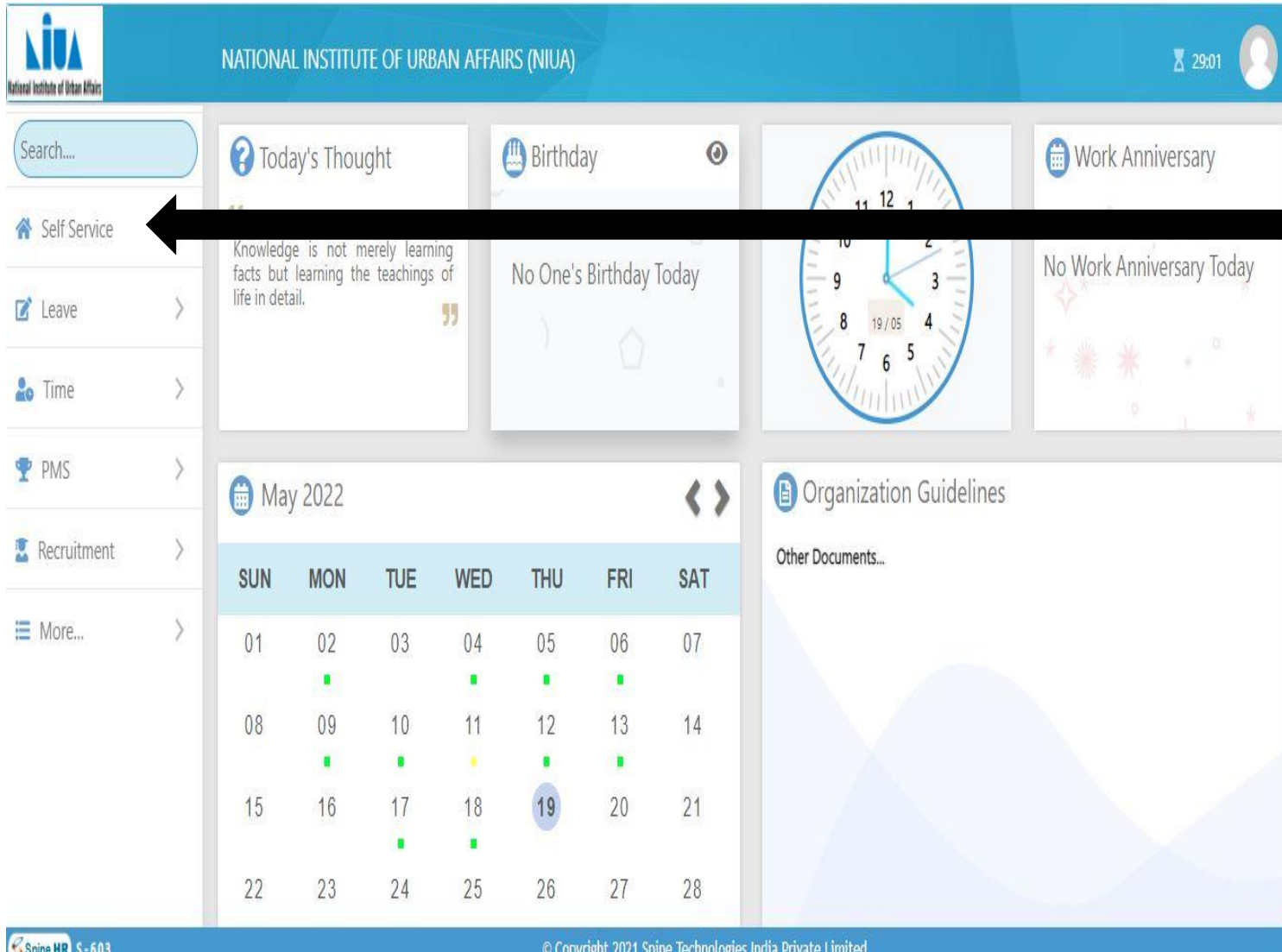
Group Join Date

3. Kindly check all your details including  
your **Account No. and IFSC Code**



# For Laptop Users

(<https://niua.spinehrms.in/login.aspx?ReturnUrl=%2fLogOff.aspx>)



The screenshot shows the NIUA HRMS Home Page. The header includes the NIUA logo, the text 'NATIONAL INSTITUTE OF URBAN AFFAIRS (NIUA)', a clock showing 29:01, and a user profile icon. The left sidebar contains a search bar and a list of menu items: Self Service, Leave, Time, PMS, Recruitment, and More... A large black arrow points from the 'Self Service' menu item to the 'Today's Thought' widget. The main content area features several widgets: 'Today's Thought' with a quote, 'Birthday' showing 'No One's Birthday Today', a clock showing '19 / 05', 'Work Anniversary' showing 'No Work Anniversary Today', a calendar for 'May 2022' with the 19th highlighted, and 'Organization Guidelines' with a section for 'Other Documents...'. The footer shows 'Spine HR S-603' and '© Copyright 2021 Spine Technologies India Private Limited'.

NIUA  
National Institute of Urban Affairs

NATIONAL INSTITUTE OF URBAN AFFAIRS (NIUA)

29:01

Search...

Self Service

Leave

Time

PMS

Recruitment

More...

Today's Thought

Knowledge is not merely learning facts but learning the teachings of life in detail.

Birthday

No One's Birthday Today

Work Anniversary

No Work Anniversary Today

May 2022

SUN	MON	TUE	WED	THU	FRI	SAT
01	02	03	04	05	06	07
08	09	10	11	12	13	14
15	16	17	18	19	20	21
22	23	24	25	26	27	28

Organization Guidelines

Other Documents...

Spine HR S-603

© Copyright 2021 Spine Technologies India Private Limited

- **This is the Home Page.**
- **Steps to see your Account Details:**
  1. Click on Self Service

Self Service >


Leave >


Time >


PMS >


Recruitment >

More... >

 View

 Edit

 Salary

 Employment

Statutory | Bank | Family

Nominee | Immigration | Driving Licenses

Skills | Languages | Qualifications


Social Details | Assets List

Immigration | Visa Details | Driving License

Family | Nominee | Skills

Languages | Qualification |

Previous Experience

 Taxation

View Tax Eligibility | Tax Projection |

Download Tax Projection


Download Form 16 | Declaration List |

Edit Tax Eligibility

Add Declaration |

Submit Tax Declaration - Sheet |

Investment / Claim Made List

 Quick Info

Leave Balances | Loan Details |


Reimbursement Details

Holiday List | My Documents |

Employee Search

Tax Calculator | Photo Gallery | Survey

Add Quick Links

 Workflow

My Approvers | My Workflow |

Organization Chart

ORG Chart Corporate View

2. Click on “Employment”

https://niua.spinehrms.in/start\_new.aspx# © Copyright 2021 Spine Technologies India Private Limited

Search...

View > Employment

Self Service >

Leave >

Time >

PMS >

Recruitment >

More... >

### Employee Details



Name:		Code:	
Fathers Name:		Spouse Name:	
Date of Birth:		Gender:	
Joining Date:		Confirmation Dt:	
Grade:		Designation:	
Branch:		Division:	
Department:		Category:	
Group:		Project Code:	
UAN:		PRAN:	
Adhar Number:		Bank A/C No:	
Bank A/C No.1:		Bank A/C No.2:	
Bank A/C No.3:			
Group Join Date			

3. Kindly check all your details including your **Account No. and IFSC Code**