

# Credit Card Customer Report

Income  
**576M**

CSS  
**3.19**

Total Interest  
**45M**

Revenue  
**55M**

Q2

Q3

Q1

Q4

week\_start\_date

All

Swipe

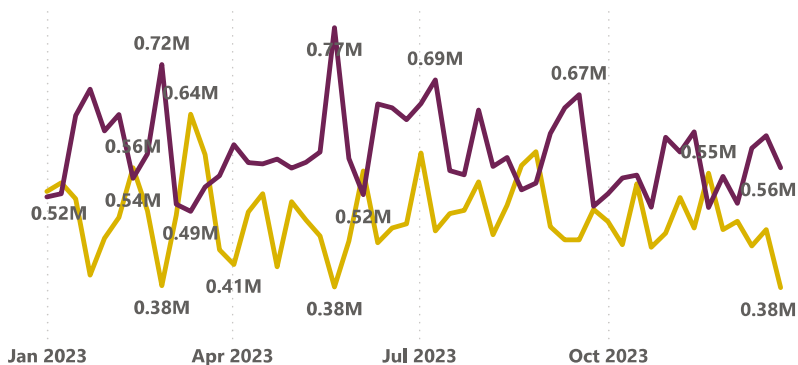
Chip

Low

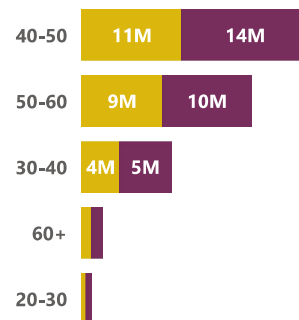
Med

High

Sum of Revenue by Year, Month, Day and gender

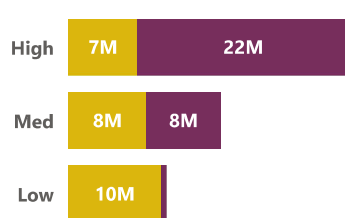


Revenue by Age Group

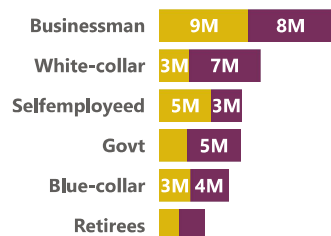


customer_job	Sum of Revenue	Sum of interest_earned	Sum of incor
Businessman	17387832	2539390	1869599
White-collar	10114656	1441074	1039300
Selfemployeed	8261758	1119742	753132
Govt	8111701	1160016	887739
Blue-collar	6904279	952801	722621
Retirees	4535184	630359	486750
Total	55315410	7843382	5759144

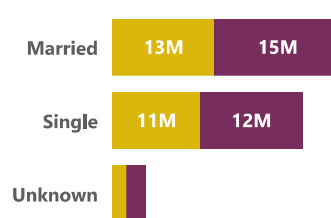
Revenue by IncomeGroup



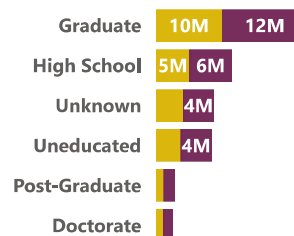
Revenue by Customer



Revenue by Marital Status



Revenue by Education



Top 5 States

