



Overview Analysis

Time Analysis

Details



Date

6/1/2024

6/30/2024

City

All

103.7K

Total Bookings

\$1.6M

Total Booking Amount

\$15.0

Average Booking Amount

349K miles

Total Trip Distance

3 miles

Average Trip Distance

16min

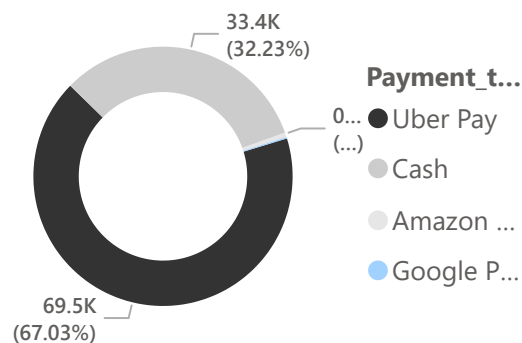
Avg Trip Time

Total Bookings

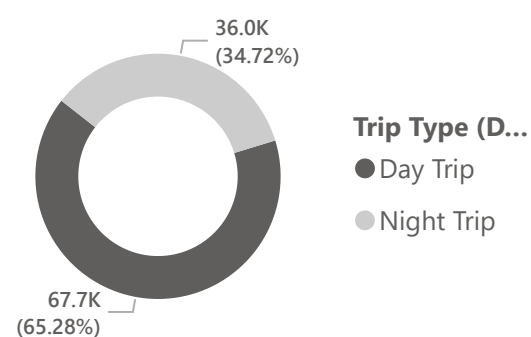
Total Booking Amo...

Total Trip Distance

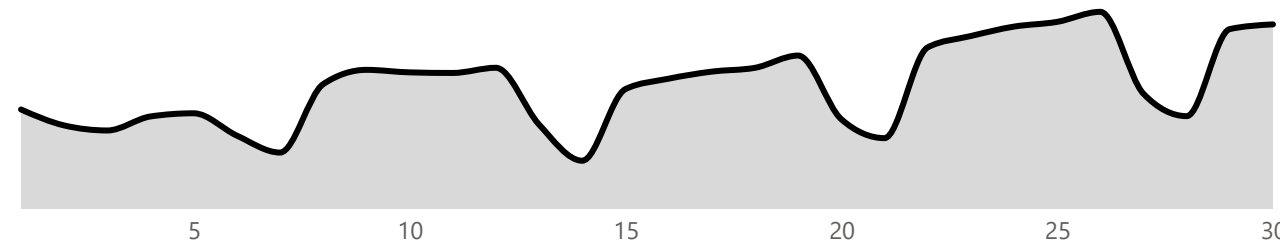
Total Bookings by Payment_type



Total Bookings by Trip Type (Day/Night)



Total Bookings by Day



Location Analysis

Most Frequent Dropoff Point

Upper East Side North

Most Frequent Pickup Point

Penn Station/Madison Sq West

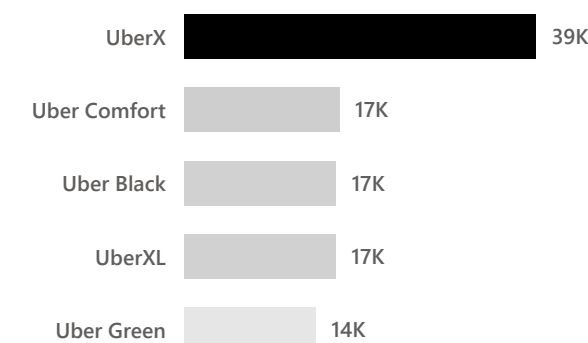
Farthest Trip

Pickup: Lower East Side → Drop-off: Crown Heights North (144.1 miles)

Total Bookings by Location



Most Preferred Vehicle for Location Pickup





Uber Trip Analysis | Time Analysis

Date

6/1/2024

6/30/2024

City

All

103.7K

Total Bookings

\$1.6M

Total Booking Amount

\$15.0

Average Booking Amount

349K miles

Total Trip Distance

3 miles

Average Trip Distance

16min

Avg Trip Time

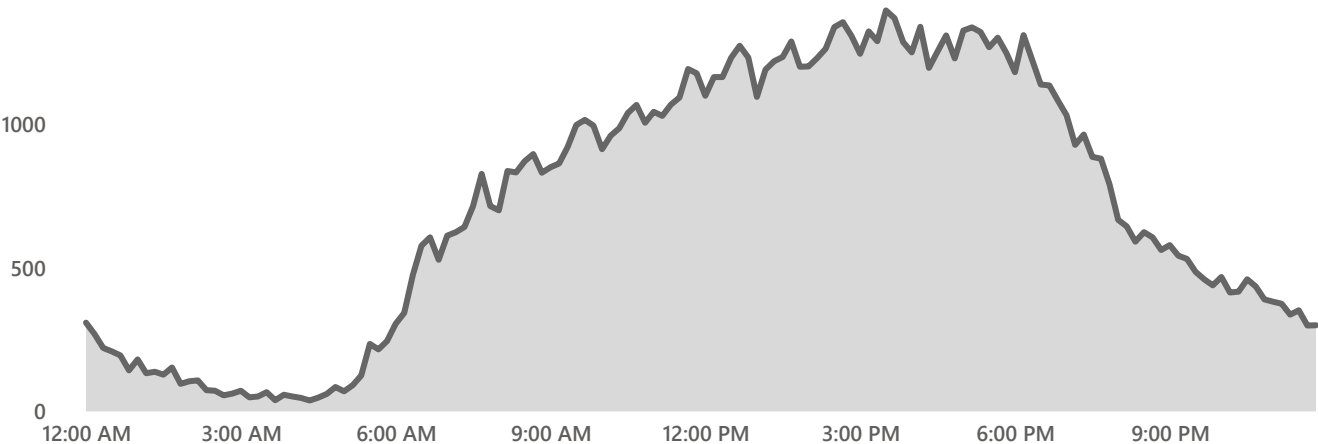
Overview Analysis

Time Analysis

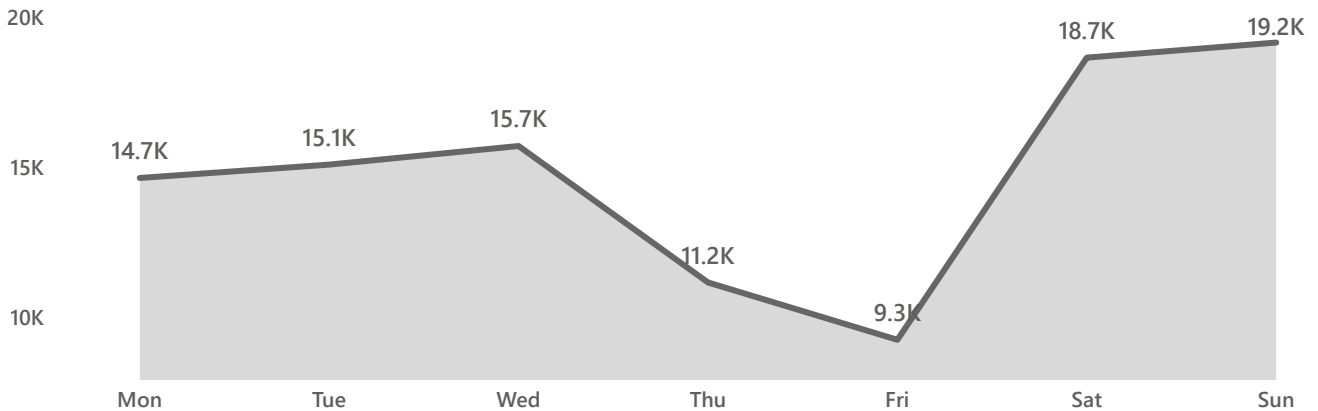
Details

- Total Bookings
- Total Booking Amo...
- Total Trip Distance

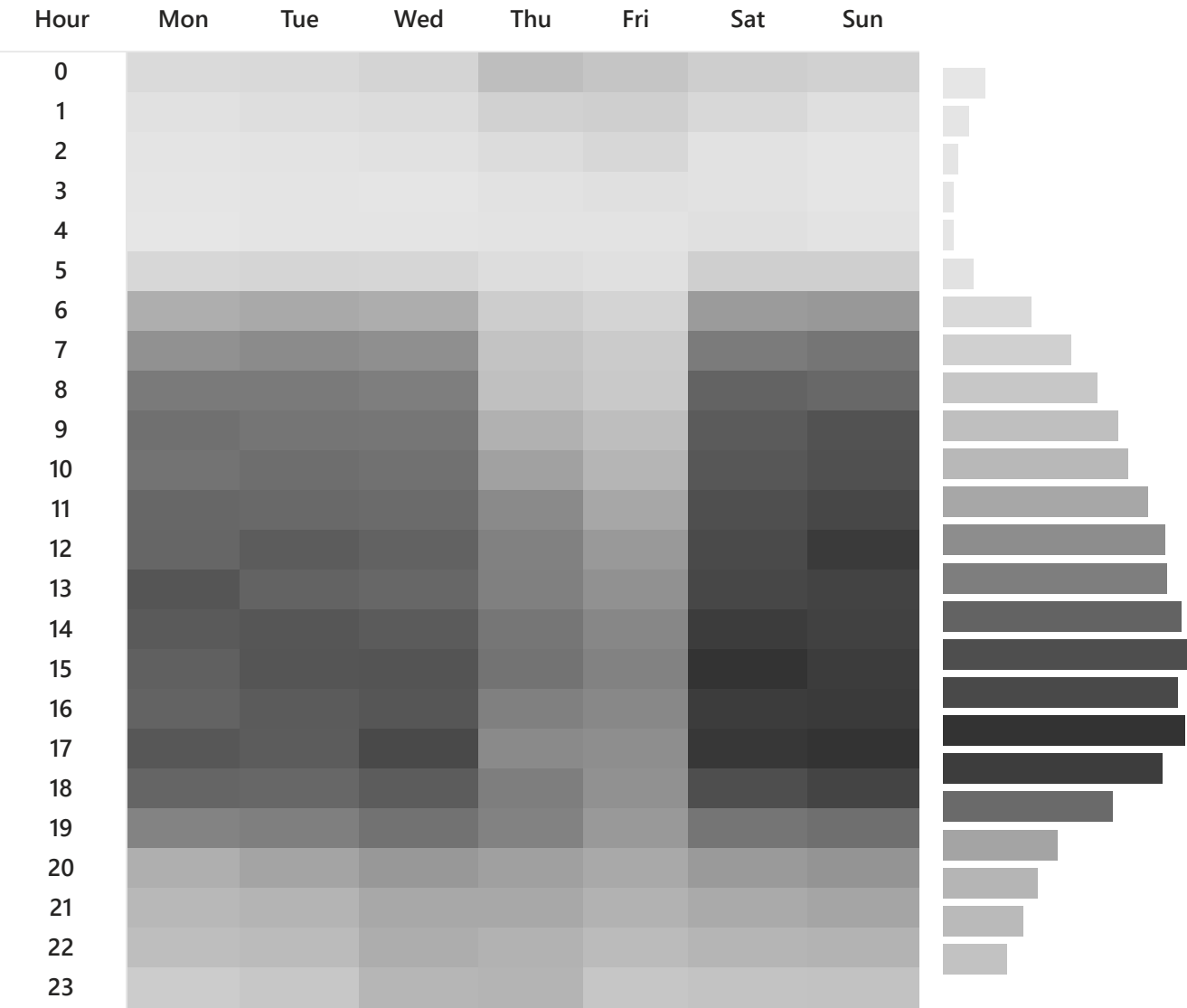
Total Bookings by Pickup Time



Total Bookings by Day Name



Total Bookings by Hour & Day





Uber Trip Analysis | Details



Overview Analysis

Time Analysis

Details



Trip ID	Pickup Date	Pickup Hour	Vehicle	Payment_type	Passenger Count	Trip distance	Total Booking Amount	Pickup Location	Total Bookings
1	6/1/2024	17:59:58	Uber Black	Amazon Pay	1	4.20	\$14.5	Alphabet City	1.0
1	6/1/2024	13:33:51	Uber Black	Amazon Pay	1	2.30	\$8.5	NV	1.0
1	6/1/2024	16:05:11	Uber Black	Amazon Pay	1	5.50	\$20.0	Upper West Side North	1.0
1	6/1/2024	18:40:12	Uber Black	Cash	1	2.19	\$11.0	Bloomingdale	1.0
1	6/1/2024	09:59:25	Uber Black	Cash	2	1.19	\$6.5	Central Harlem	1.0
1	6/1/2024	17:10:38	Uber Black	Cash	1	1.19	\$5.5	Central Harlem	1.0
1	6/1/2024	18:06:21	Uber Black	Cash	1	1.30	\$7.0	Central Harlem	1.0
1	6/1/2024	22:07:55	Uber Black	Cash	1	1.50	\$7.5	Central Harlem	1.0
1	6/1/2024	18:47:10	Uber Black	Cash	1	3.23	\$13.0	Central Harlem North	1.0
1	6/1/2024	21:26:30	Uber Black	Cash	1	1.10	\$6.0	Central Harlem North	1.0
1	6/1/2024	09:32:21	Uber Black	Cash	2	1.97	\$8.0	Central Park	1.0
1	6/1/2024	10:10:23	Uber Black	Cash	1	2.58	\$11.5	Central Park	1.0
1	6/1/2024	10:31:58	Uber Black	Cash	1	1.60	\$8.0	Central Park	1.0
1	6/1/2024	12:08:03	Uber Black	Cash	1	4.28	\$18.0	Central Park	1.0
1	6/1/2024	01:32:31	Uber Black	Cash	1	3.40	\$16.5	Clinton East	1.0
1	6/1/2024	09:41:15	Uber Black	Cash	2	2.99	\$12.5	Clinton East	1.0
1	6/1/2024	17:25:13	Uber Black	Cash	1	2.87	\$11.0	Clinton East	1.0
1	6/1/2024	20:46:42	Uber Black	Cash	1	1.16	\$7.5	Clinton East	1.0
1	6/1/2024	21:51:37	Uber Black	Cash	1	1.03	\$6.0	Clinton East	1.0
1	6/1/2024	09:33:06	Uber Black	Cash	1	3.20	\$14.0	Clinton West	1.0
1	6/1/2024	11:22:35	Uber Black	Cash	1	4.30	\$17.5	Clinton West	1.0
1	6/1/2024	14:05:39	Uber Black	Cash	2	1.70	\$7.0	Clinton West	1.0
1	6/1/2024	09:03:16	Uber Black	Cash	2	4.26	\$16.5	East Chelsea	1.0
1	6/1/2024	10:08:00	Uber Black	Cash	1	1.75	\$9.0	East Chelsea	1.0
1	6/1/2024	10:24:25	Uber Black	Cash	1	4.82	\$16.5	East Chelsea	1.0
1	6/1/2024	18:46:46	Uber Black	Cash	1	4.75	\$15.5	East Chelsea	1.0
1	6/1/2024	19:36:50	Uber Black	Cash	1	3.56	\$15.0	East Chelsea	1.0
103728					146478	348,933.81	\$1,553,672.8		103728.0