

# User Manual for Load Posting and Bidding System

## Table of Contents

1. Introduction
  2. System Requirements
  3. Installation and Setup
  4. Using the System
    - For Shippers
    - For Truckers
  5. Bidding Process
  6. Trucker Eligibility Criteria
  7. Security Features
  8. Troubleshooting
  9. Frequently Asked Questions (FAQs)
  10. Support and Contact Information
- 

## 1. Introduction

The **Load Posting and Bidding System** is a platform designed to connect **shippers** and **truckers** efficiently.

- **Shippers** can post load details such as pickup and drop-off locations, weight, type, and deadlines.
  - **Truckers** can browse available loads, bid on them, and transport the goods based on their preferences.
  - The system uses a **bidding mechanism** where the **lowest bid wins**, ensuring fair competition.
- 

## 2. System Requirements

### For Web Users (Shippers & Truckers)

- A device with **internet access** (PC, laptop, tablet, or smartphone).

- A modern **web browser** (Google Chrome, Mozilla Firefox, Safari, Edge).

## For Backend Setup (Developers & Administrators)

- **Operating System:** Windows, macOS, or Linux
  - **Database:** MongoDB
  - **Frameworks:** MERN + Next.js
- 

## 3. Installation and Setup

### For Developers (Backend Installation)

#### 1. Clone the Repository

```
git clone https://github.com/YOUR_USERNAME/your-private-repo.git
cd your-private-repo
```

#### 2. Install Dependencies

```
npm install
```

#### 3. Set Up Environment Variables

- Create a `.env` file using the provided `.env.example` template.
- Add required **MongoDB URI**.

#### 4. Run the Application

In frontend:

```
npm run dev
```

In Backend:

```
nodemon server.js
```

---

## 4. Using the System

### For Shippers

1. **Sign up/Login** to the system.

2. **Post a Load** by providing details such as:
  - Pickup and Drop-off locations
  - Load type (e.g., perishable, fragile, general cargo)
  - Weight and dimensions
  - Deadline for delivery
3. **View Truckers' Bids** on your load.
4. **Select the Winning Bid** (lowest bid automatically wins).

## For Truckers

1. **Sign up/Login** to the system.
  2. **Browse Available Loads** using filters like route, time, and load type.
  3. **Place Bids** on suitable loads.
  4. **Win the Bid** if your price is the lowest and meets eligibility criteria.
  5. **Confirm Load Pickup and Delivery** to complete the process.
- 

## 5. Bidding Process

1. **Truckers view loads** posted by shippers.
  2. **They place a bid** (lowest bid wins).
  3. **The system verifies trucker eligibility** before allowing the bid.
  4. **The shipper reviews and accepts the bid** (automated selection for lowest bid).
  5. **The trucker is notified** and can begin the delivery.
- 



## 6. Trucker Eligibility Criteria

To ensure **security and reliability**, truckers must meet these requirements:

- ✓ No history of **accidents**.
  - ✓ No **theft complaints**.
  - ✓ Truck should be **less than 5 years old**.
  - ✓ Driver's license held for **more than 5 years**.
  - ✓ Must pass **relevant safety and compliance checks**.
- 

## 7. Security Features

- 🔒 **Authentication:** Secure login using **JWT-based authentication**.
- 🔒 **Data Protection:** Encrypted storage for sensitive information.

-  **Fraud Prevention:** Verification of truckers and shippers before transactions.
  -  **Access Control:** Only eligible truckers can place bids.
- 

## 8. Troubleshooting

| Issue              | Solution  |
|--------------------|---|
| Unable to log in   | Reset your password or contact support.                 |
| Load not appearing | Check your filters and refresh the page.                |
| Cannot place a bid | Ensure you meet the <b>eligibility criteria</b> .       |
| Payment issue      | Verify your <b>payment method and account details</b> . |

---

## 9. Frequently Asked Questions (FAQs)

### Q1: How do I register as a shipper or trucker?

- Visit the **registration page** and sign up using your **email and phone number**.

### Q2: Can I edit my posted load details?

- Yes, before any bids are placed. Once bidding starts, **editing is restricted**.

### Q3: How are payments handled?

- Payments are securely processed through **third-party payment gateways**.

### Q4: Can I track my shipment?


- Yes, real-time tracking is available for shippers and truckers.

### Q5: What happens if my bid is not selected?

- You can **adjust your bid** or bid on another load.
-

## 10. Support and Contact Information

For **technical support** or **general inquiries**, reach out to:

 **Email:** [payal@ch.iitr.ac.in](mailto:payal@ch.iitr.ac.in)

---

This user manual provides **step-by-step guidance** on using the **Load Posting and Bidding System**. If you encounter any issues, refer to the **Troubleshooting** section or contact **Support**.

