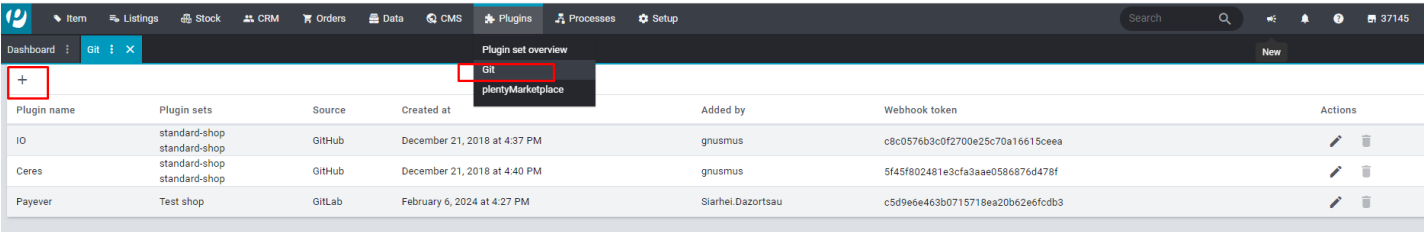


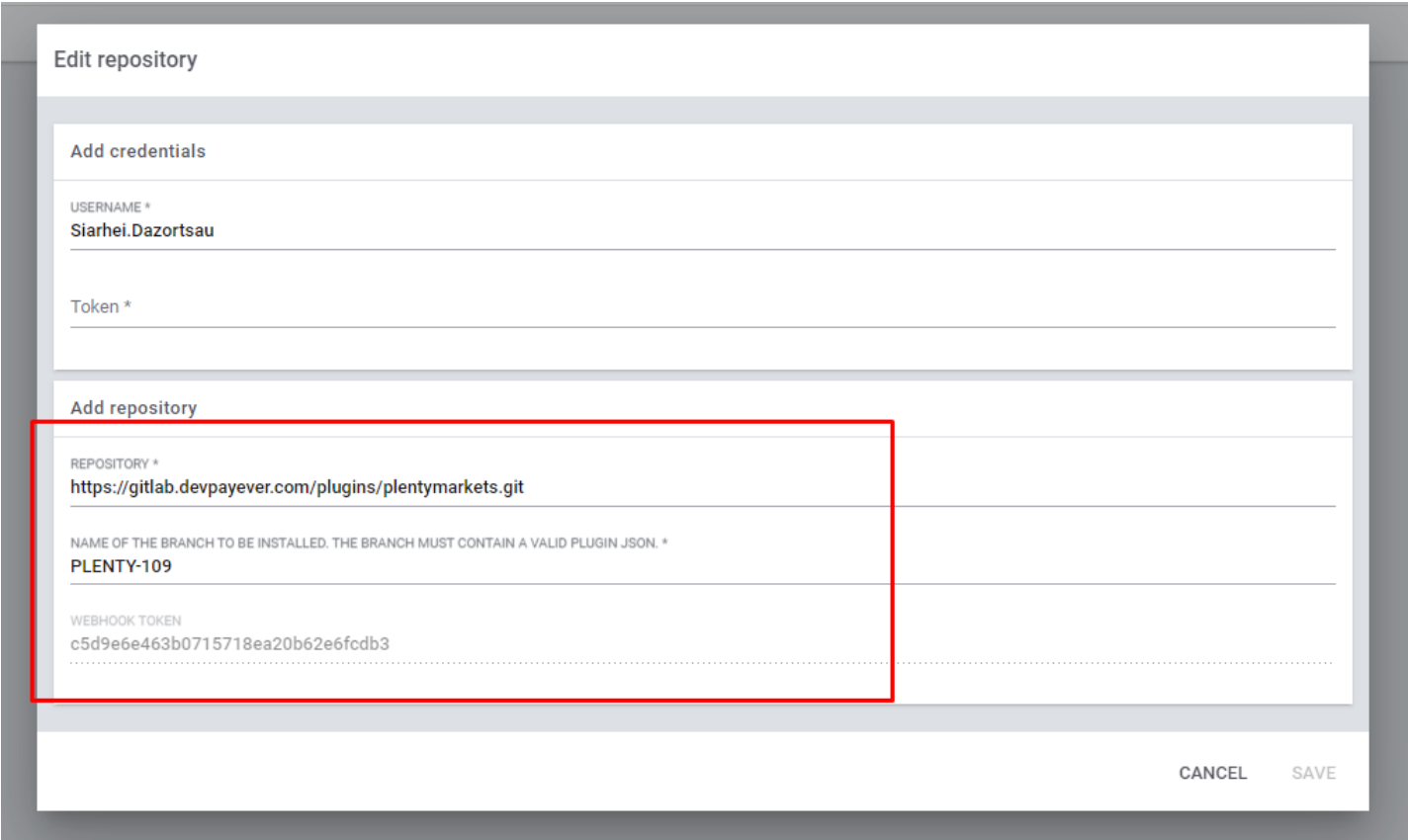
Plugin setup / configure for begin work at the frontend

- 1- Register own test shop <https://www.plentymarkets.com/> or use our test.
- 2- Go to the **Plugins** -> **Git** . **Add** or **Edit** exists repository



Plugin name	Plugin sets	Source	Created at	Added by	Webhook token	Actions
IO	standard-shop	GitHub	December 21, 2018 at 4:37 PM	gnusmus	c8c0576b3cf2700e25c70a16615cee	
Ceres	standard-shop	GitHub	December 21, 2018 at 4:40 PM	gnusmus	5f45f802481e3cfa3aae0586876d478f	
Payever	Test shop	GitLab	February 6, 2024 at 4:27 PM	Siarhei.Dazortsau	c5d9e6e463b0715718ea20b62e6fcd3	

- 3- Use your git credentials and plugin branch



Edit repository

Add credentials

USERNAME *

Siarhei.Dazortsau

Token *

Add repository

REPOSITORY *

https://gitlab.devpayever.com/plugins/plentymarkets.git

NAME OF THE BRANCH TO BE INSTALLED. THE BRANCH MUST CONTAIN A VALID PLUGIN JSON. *

PLENTY-109

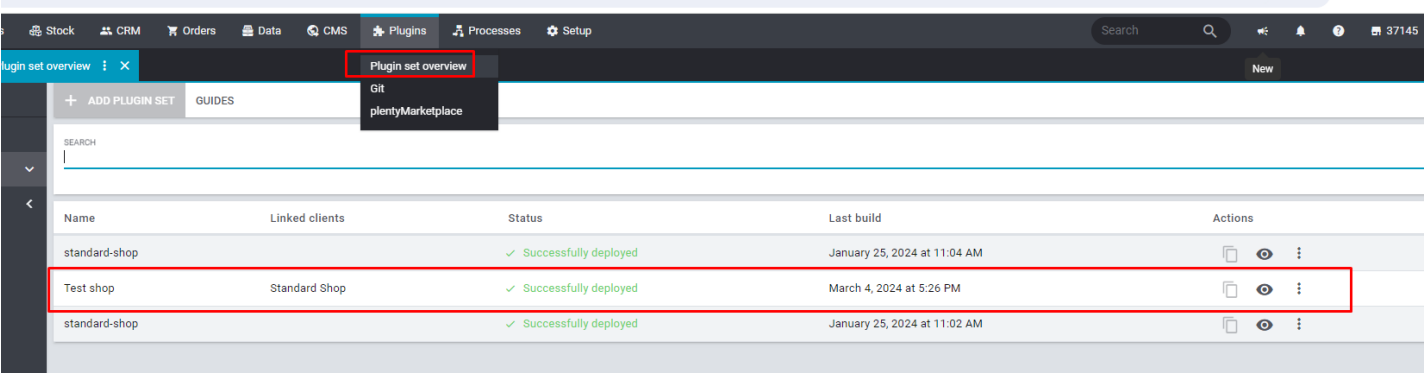
WEBHOOK TOKEN

c5d9e6e463b0715718ea20b62e6fcd3

CANCEL

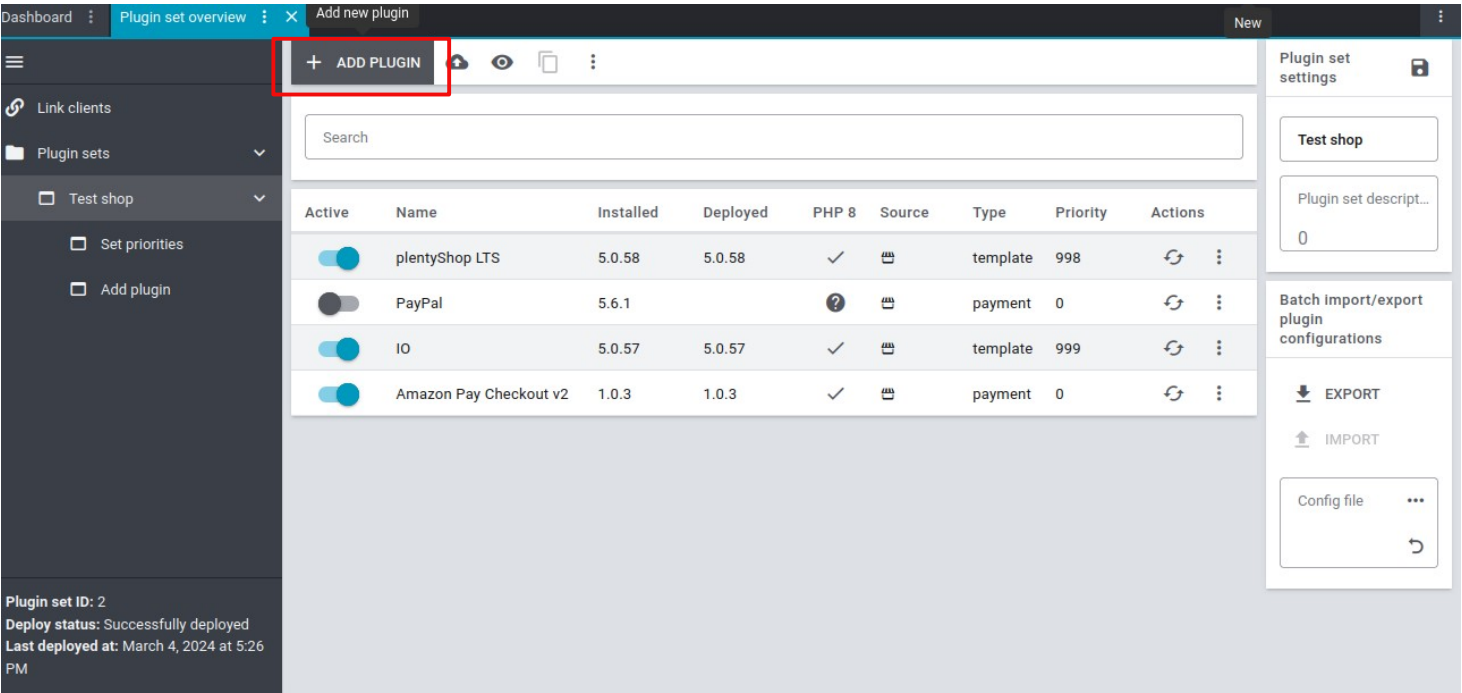
SAVE

- 4- Go to the plugin set overview and edit plugin set (e.g Test shop)

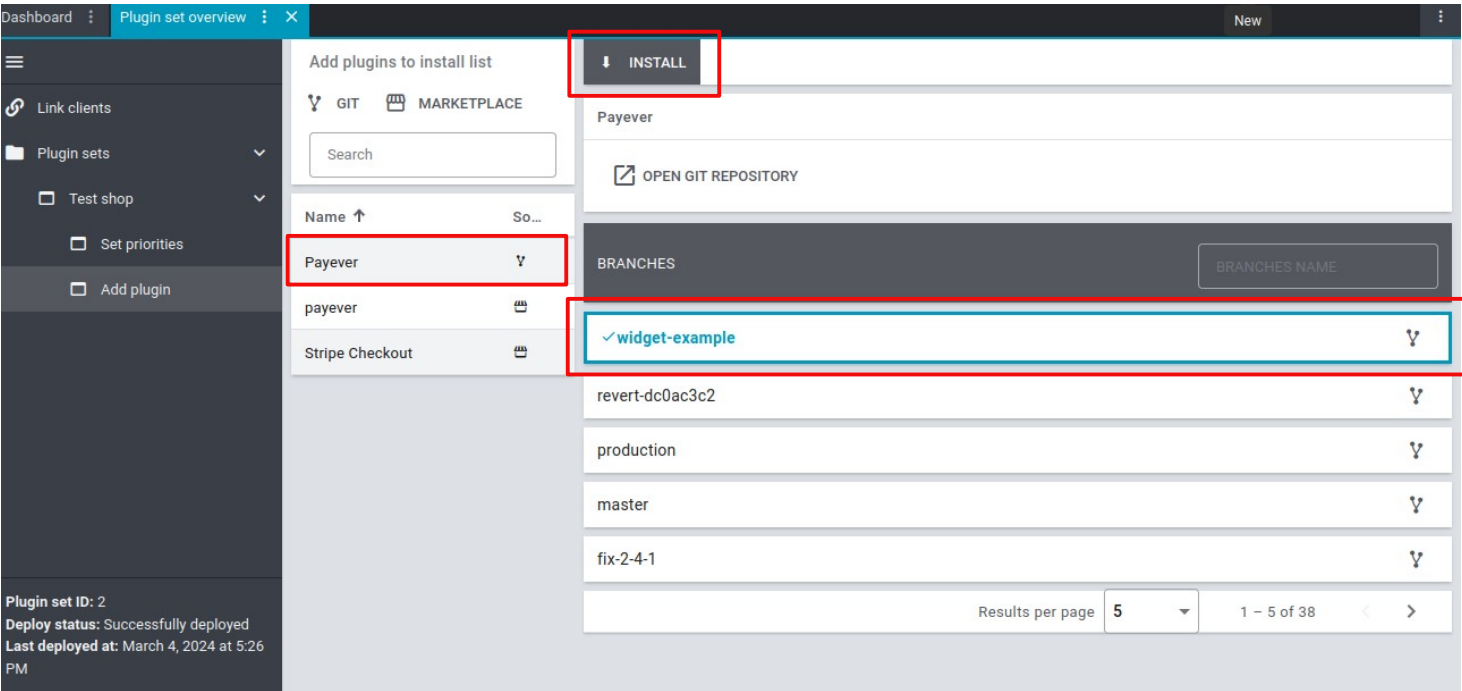


Name	Linked clients	Status	Last build	Actions
standard-shop		✓ Successfully deployed	January 25, 2024 at 11:04 AM	
Test shop	Standard Shop	✓ Successfully deployed	March 4, 2024 at 5:26 PM	
standard-shop		✓ Successfully deployed	January 25, 2024 at 11:02 AM	

5- Click on Add plugin for add new plugin.



6- Then select your git and then your branch, Finally click on «Install».



7- Active the plugin and click on «Deploy».

Dashboard


Plugin set overview


Deploy plugin set


New


+

ADD PLUGIN





























There are updates available for the following plugins: Amazon Pay Checkout v2, PayPal, plentyShop LTS, IO

▲ To publish your changes, you have to deploy the plugin set.

Search

Active	Name	Installed	Deployed	PHP 8	Source	Type	Priority	Action
	plentyShop LTS	5.0.58	5.0.58			template	998	
	payever	refs/heads/widget-example				payment	0	
	PayPal	5.6.1				payment	0	
	IO	5.0.57	5.0.57			template	999	
	Amazon Pay Checkout v2	1.0.3	1.0.3			payment	0	

Plugin set ID: 2

Deploy status: Successfully deployed

Last deployed at: March 4, 2024 at 5:26 PM

Plugin set settings

Test shop

Plugin set descr...

0

Batch import/export plugin configurations

EXPORT

IMPORT

Config file

8- To get payment methods,Go to «Setup → Orders → Payment → Payever. In «Synchronization and Utility» tab, select the plugin set ,Click on «Setup Sandbox Keys» and then «Synchronize».

Item

Listings

Stock

CRM

Orders

Data

CMS

Plugins

Processes

Setup

Search

37145

Dashboard

Setup

New

payever

Assistants

Plugins

Test shop

Orders

Payment

payever Checkout

payever

Orders

Synchronization and Utilities

Need help? Chat with us

Test shop

Synchronize

Setup Sandbox Keys

9- Then go to the Setup -> Orders and configure shipping and payment methods

Item

Listings

Markets

plentyShop

Stock

CRM

Orders

Settings

Events

Procedures

Documents

Order referrer

Order status

Order template

Order types

Debt collection

Credit rating

Shipping

Settings

Shipping service pr...

Fulfillment

Shipping packages

Payment

Dashboard

Git

Plugin set overview

Processes

Setup

Countries of delivery

Regions

Shipping service provider

Shipping profiles

Calculate shipping costs

Filter

ID

Name

Standard name

Warehouse

Active

Language (Name)

Overview

Save

Page 1 of 12

25

Countries of delivery 1-25 of 277

ID	Name (de)	Standard name	Active
1	Deutschland	Germany	Active
2	Österreich	Austria	Active
3	Belgien	Belgium	Active
4	Schweiz	Switzerland	Inactive
5	Zypern	Cyprus	Inactive
6	Tschechien	Czech Republic	Inactive
7	Dänemark	Denmark	Inactive
8	Spanien	Spain	Inactive
9	Estland	Estonia	Inactive
10	Frankreich	France	Inactive
11	Finnland	Finland	Inactive
12	United Kingdom	United Kingdom	Active
13	Griechenland	Greece	Inactive
14	Ungarn	Hungary	Inactive