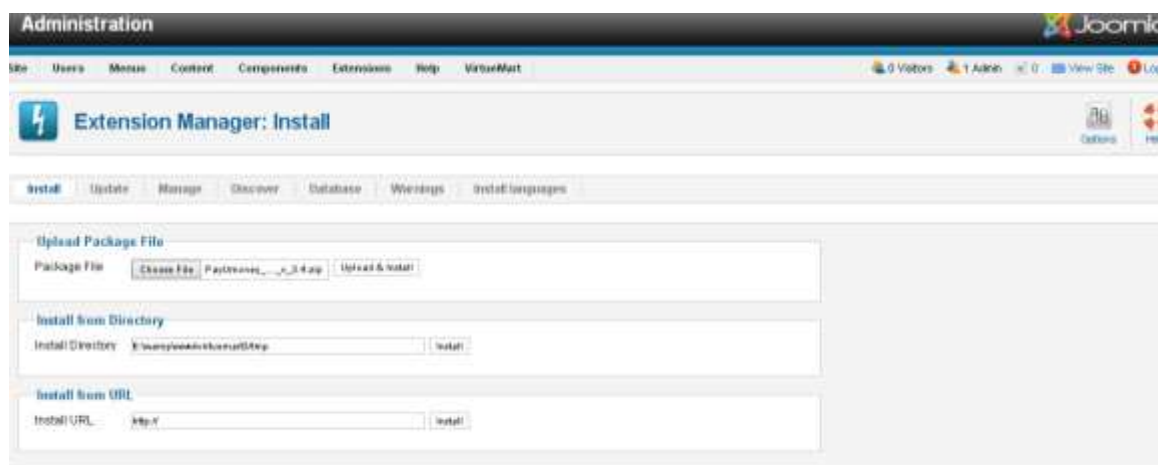




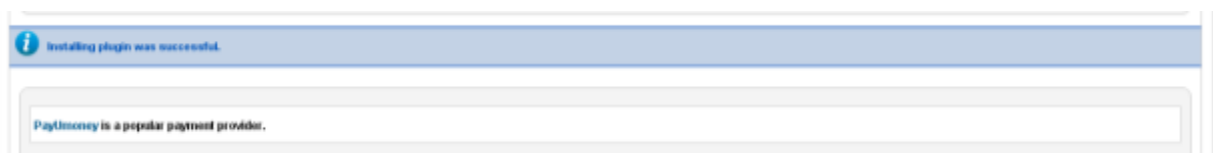
# Joomla Virtuemart v2.3 Installation Document For PayUmoney

## Step 1

Upload & Install plugin zip



Success response shown



## Step 2

Goto plugin manager and search for PayUmoney



Click on plugin name and Enable it as shown below, finally save the details.



### Step 3

Goto Components - Virtuemart – Payment Methods and Add New.



Save and click/goto Configuration on Right.

## Step 4

The screenshot shows the 'PayUmoney' configuration page within the VirtueMart admin interface. The left sidebar contains navigation links: Home, Components, Extensions, Configuration, Shopper Fields, Order Statuses, Currencies, Countries, and Tools. The main content area is titled 'PayUmoney' and 'Payment Method configuration'. It includes the following fields:

- Logo:** A dropdown menu with 'PayUmoney-Logo.png' selected.
- SALT:** A text input field.
- MERCHANT\_KEY:** A text input field.
- Mode:** A dropdown menu with 'TEST' selected.
- Description:** A large text area.
- Let buyers override their PayUmoney address?** A dropdown menu with 'No' selected.
- Prompt buyers for a shipping address:** A dropdown menu with 'Prompt for an address, but...' selected.
- CURRENCY:** A dropdown menu with 'Default Vendor Currency' selected.

For simple configuration, just enter Merchant Key and Salt and select Text or Live Mode as per your Merchant account.

You may put description as per your choice.

You may rest of the optional parameters as per your need.

Finally, Save and Close.

## Step 5

The screenshot shows the 'Payment Method List' page in the VirtueMart admin interface. A message at the top states 'Payment Method successfully added'. Below is a table with the following data:

Payment Name	Payment Description	Shopper Group	Payment Method	List Order	Published	ID
PayUmoney	Banking, Credit Card, Credit Card		payumoney	1	<input checked="" type="checkbox"/>	1

PayUmoney plugin is active. Try checkout.

## Step 6

Sample test –

Product Details

Payment

Headings

View

VM - Currencies Selector

+Change Currency

Indian rupee Rs

VM - Manufacturer

Please select a payment method

☐ Smart. Smart Payment

☐ Citrus. Netbanking, Credit and Debit Card


☒ **PayUmoney** PayUmoney Netbanking, Debit Card, Credit Card

☐ Cash on delivery (Discount/Fee: 0.40 Rs)

Save

Total	2.50 Rs	14.99 Rs
-------	---------	----------

Notes and special requests

Terms of Service  [Click here to read terms of service and check the box to accept them.](#)

Check Out Now

