



Shopmania Integration Document

Introduction

This guide will show you how to configure PayUmoney as your payment processor on Shopmania for payments through Credit Card, Debit Card, Net banking and Saved Cards.

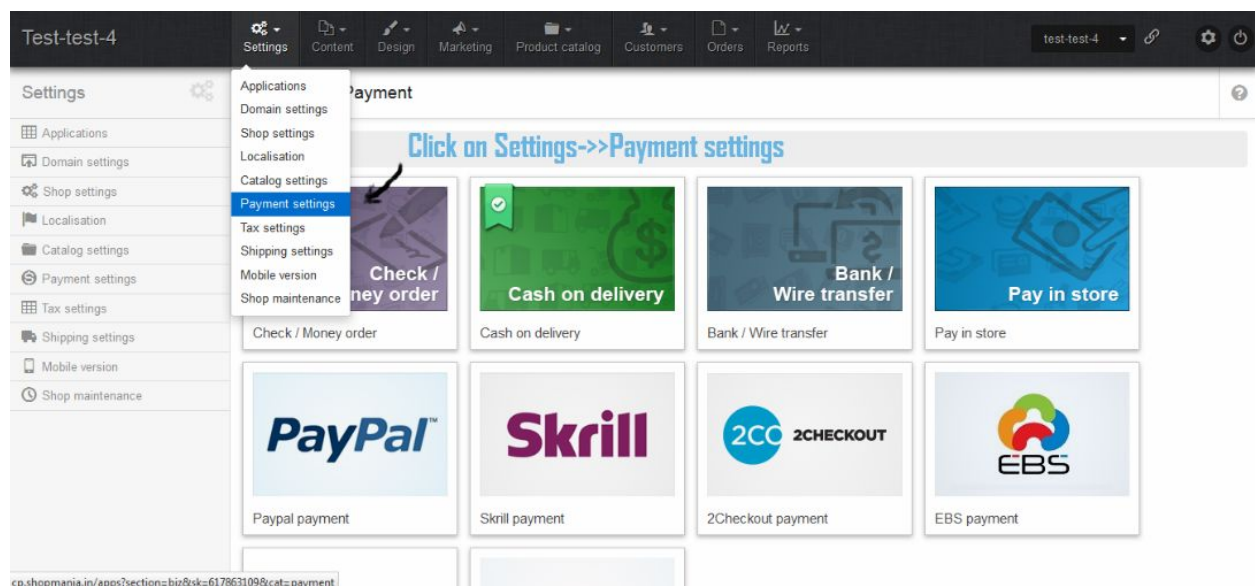
Prerequisites

To Integrate PayUmoney payment gateway, you must:


1. Have a merchant account with PayUmoney. If haven't already registered, please visit <https://www.payumoney.com/> and then register as a merchant.
2. Know your Salt & Key. These are available on the dashboard. If you already have a PayUmoney merchant account, please login at <https://www.payumoney.com/> and you will be able to retrieve your salt and key from the "Account details" tab.

Steps to Integrate

- 1) Login to your Shopmania account and go to **Settings->>Payment Settings**.




2) Select PayUmoney

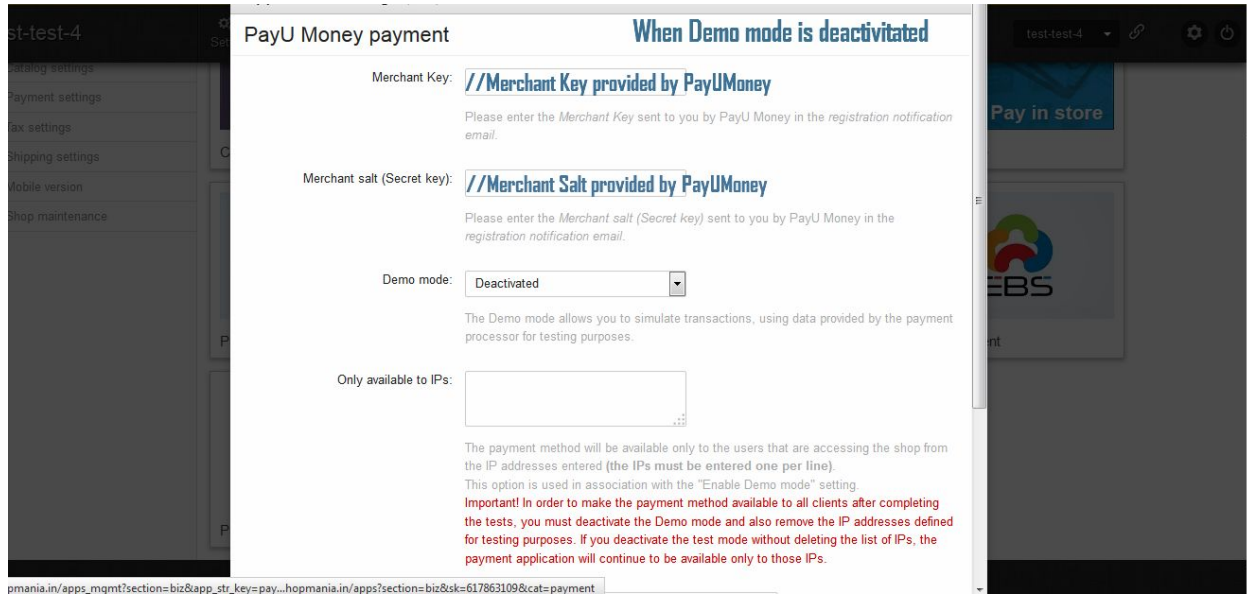


Note: At the time of writing this document, the old Payumoney logo is still reflecting on Shopmania. This will be replaced shortly with our new logo.

3) Choose **Install application** to install PayUmoney.



- 4) Enter the **Merchant Key** and **Merchant salt**. The values of key and salt are available in your Payumoney merchant dashboard.



- 5) Save the changes and you should now be able to make a transaction via Payumoney.

Testing

If you want to test the payment first, you should obtain test values for "Merchant Key" and "Salt" (not production) and enable checkbox "Enable PayU Test mode)".

Test MID: 4934580

Test Key: rjQUPktU

Test Salt: e5ilg1jwi8

Test Authorization Header: y8tNAC1Ar0Sd8xAHGjZ817UGto5jt37zLJSX/NHK3ok=

Below are the test card details for doing a test transaction in the testing mode. You may use the following card details for testing:

Card Name: Any Name

Card Number: 5123 4567 8901 2346 CVV: 123

Expiry Date: 12/2017

Technical Assistance

For any queries, please book a slot using the below mentioned link and our technical team representative will call you at booked timings for query resolution.

https://calendly.com/payumoney-integration/30_minutes

Thank you