



# Coffee Shop Sales Dashboard

Year



2022

2023

Total Transactions

9971

Total Quantity

14K

Total Revenue

46.37K

Total Profit

16.23K

Month

All



Shop Name

Beach Cafe

Beanery

Brew Cafe

C P Coffee

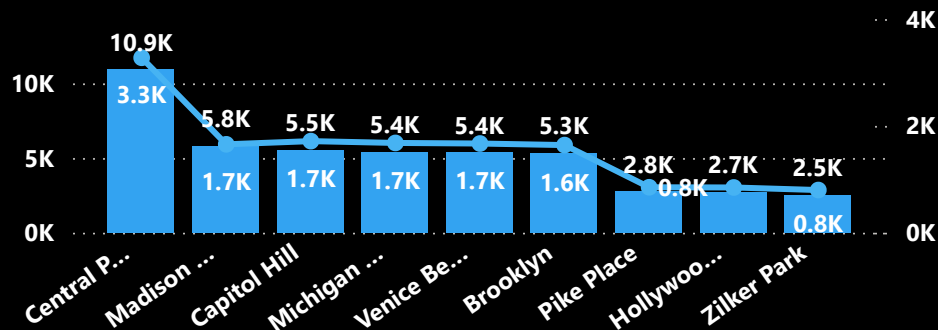
Coffee House

Delight Café

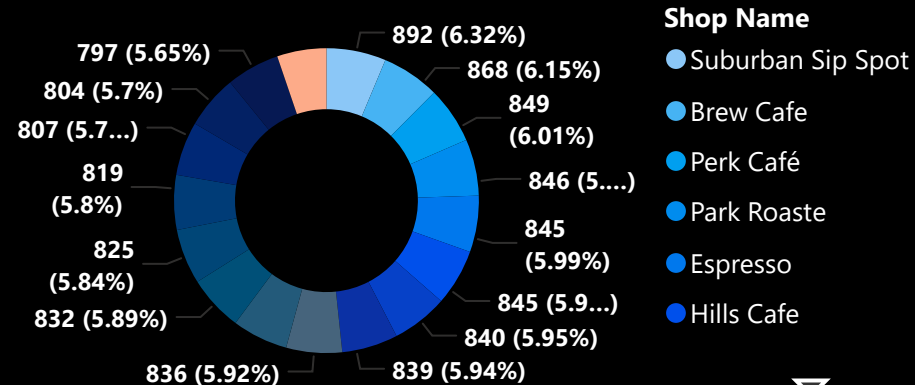
Espresso

REVENUE by QTY SOLD by Branch

Sum of REVENUE Sum of QTY SOLD

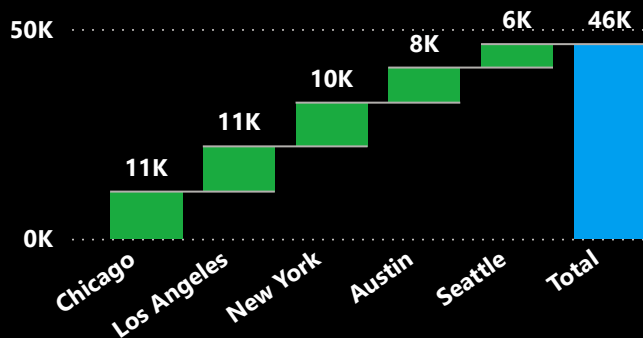


Total QTY SOLD by Shop Name



REVENUE by City

Increase Decrease Total



QTY SOLD by PRODUCT CATEGORY

Desserts	Coffee Bev...	Specialty ...
7.20K		
Sandwiches	6.53K	6.50K
6.76K	Snacks	
Tea Beverages	6.42K	
6.67K	Cold Drinks	
	6.28K	

REVENUE by PRODUCT CATEGORY

