





































































# AtliQ Hardwares

FILTERS	
region	All
market	All
division	All

Customer	2019	2020	2021	21 Vs 20
Acclaimed Stores	1.4M	2.9M	10.9M	 378.08%
All-Out		0.2M	0.8M	 495.70%
Amazon	12.2M	37.5M	82.1M	 218.87%
Argos (Sainsbury's)	0.4M	0.7M	2.3M	 305.98%
Atlas Stores	0.2M	0.7M	3.2M	 470.34%
AtliQ e Store	7.2M	23.7M	53.0M	 223.83%
AtliQ Exclusive	9.6M	17.7M	61.1M	 345.77%
BestBuy	0.9M	1.8M	6.3M	 356.08%
Boulangier	0.2M	0.8M	4.1M	 492.93%
Chip 7	0.6M	1.3M	5.5M	 416.07%
Chiptec		0.4M	3.0M	 722.03%
Control	0.9M	2.2M	7.7M	 349.23%
Coolblue	0.5M	1.2M	4.2M	 360.00%
Costco	1.1M	2.8M	9.3M	 337.37%
Croma	1.7M	2.5M	7.5M	 305.11%
Currys (Dixons Carphone)	0.3M	0.8M	1.9M	 246.94%
Digimarket	0.8M	1.7M	4.1M	 241.05%
Ebay	2.6M	6.3M	15.2M	 242.16%
Electricalsara Stores	0.1M	0.6M	1.9M	 285.96%
Electricalsbea Stores		0.1M	0.7M	 504.64%
Electricalslance Stores	0.1M	0.7M	2.3M	 313.34%
Electricalslytical	1.8M	2.6M	11.9M	 457.50%
Electricalsocity	2.3M	3.5M	12.4M	 358.75%
Electricalsquipo Stores	0.2M	0.7M	3.6M	 535.32%
Elite	0.4M	0.8M	4.1M	 495.52%
Elkj�p	0.5M	1.3M	5.2M	 391.90%
Epic Stores	0.4M	0.9M	4.2M	 446.06%
Euronics	0.4M	0.9M	3.9M	 444.67%
Expert	0.8M	1.8M	6.4M	 363.98%
Expression	1.7M	3.0M	9.8M	 328.24%
Ezone	1.5M	2.0M	7.9M	 391.62%
Flawless Stores	0.1M	0.5M	1.8M	 396.28%
Flipkart	2.9M	8.3M	19.3M	 231.03%
Fnac-Darty	0.5M	0.8M	2.9M	 349.77%
Forward Stores	0.6M	1.5M	4.1M	 271.97%
Girias	1.5M	2.1M	8.7M	 419.29%
Info Stores	0.1M	0.5M	1.8M	 384.09%
Insight	0.4M	1.0M	2.8M	 271.84%
Integration Stores		0.2M	1.4M	 887.19%

## AtliQ Hardwares

Leader	4.7M	6.0M	18.8M		314.81%
Logic Stores	0.2M	0.9M	4.8M		515.17%
Lotus	1.5M	2.1M	8.1M		382.61%
Neptune	1.0M	3.4M	16.1M		471.50%
Nomad Stores	0.5M	1.6M	4.0M		246.89%
Notebillig	0.2M	0.4M	1.1M		287.39%
Nova		0.0M	0.4M		2664.92%
Novus	1.9M	3.7M	9.9M		264.20%
Otto	0.3M	0.4M	1.2M		298.58%
Premium Stores	0.5M	1.1M	3.9M		353.09%
Propel	1.6M	2.5M	10.8M		440.64%
Radio Popular	0.5M	1.5M	5.3M		362.56%
Radio Shack	0.8M	1.7M	5.4M		311.51%
Reliance Digital	1.6M	2.6M	9.7M		377.90%
Relief	0.4M	1.0M	4.1M		403.57%
Sage	4.8M	6.4M	20.7M		321.52%
Saturn	0.2M	0.4M	1.2M		310.46%
Sorefoz	0.6M	1.1M	4.7M		433.63%
Sound	0.6M	1.7M	4.4M		260.26%
Staples	1.2M	2.9M	8.8M		306.95%
Surface Stores	0.1M	0.5M	2.1M		398.80%
Synthetic	1.9M	4.4M	12.2M		275.98%
Taobao	0.2M	1.3M	3.3M		248.66%
UniEuro	0.6M	1.6M	7.3M		457.03%
Vijay Sales	1.7M	2.1M	8.5M		397.78%
Viveks	1.6M	2.2M	7.8M		348.10%
walmart	1.3M	2.6M	9.7M		370.45%
Zone	0.3M	1.6M	5.3M		336.20%
<b>Grand Total</b>	<b>87.5M</b>	<b>196.7M</b>	<b>####</b>		<b>304.48%</b>