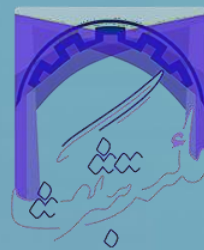



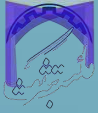
مکتب شریف

اولین بوتکمپ آموزشی - استخدامی ایران

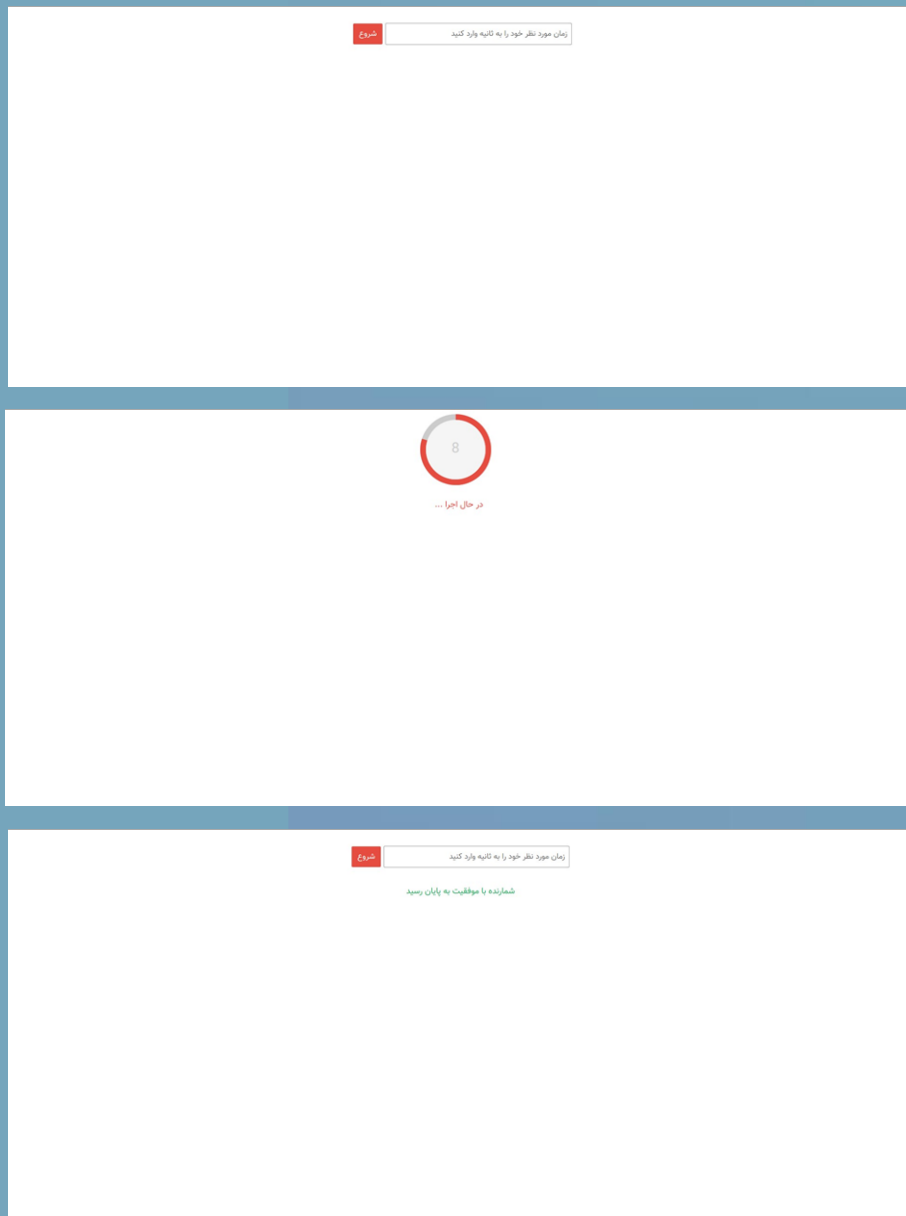


PYTHON BOOTCAMP





1- write a program to take a number in second and after start , show a timer (animation for timer is optional)



2- Make a form to take a text and number for position of message and after submit , show message in given position (class is optional)

```
1 // shows an element with the text "Hello" near the right-top of the window
2 showNotification({
3   top: 10, // 10px from the top of the window (by default 0px)
4   right: 10, // 10px from the right edge of the window (by default 0px)
5   html: "Hello!", // the HTML of notification
6   className: "welcome" // an additional class for the div (optional)
7 });
```

3- (This quest is optional for who dare to learn) :

a - Fetch data of 10 user from this URL :

<https://dummyjson.com/users>

(Hint : Look Docs of this Url: <https://dummyjson.com/docs/users>)

b - make card for each user and show it in DOM