

6,96M

Total Revenue

6,77M

Total Cost

183,09K

Total PnL

2,6%

Profit Margin %

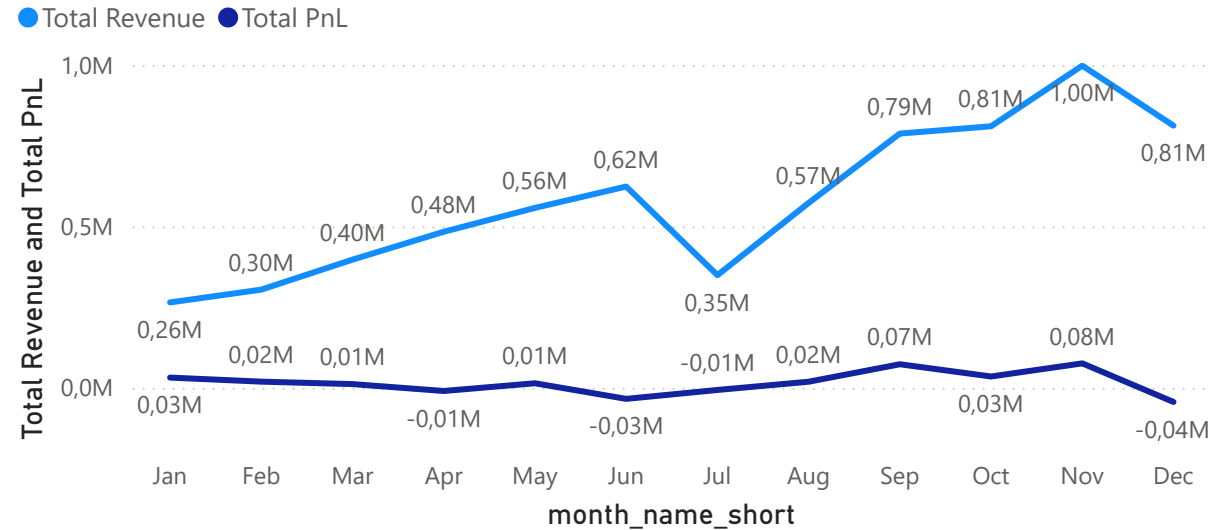
0,06

PnL per Mile

1,32K

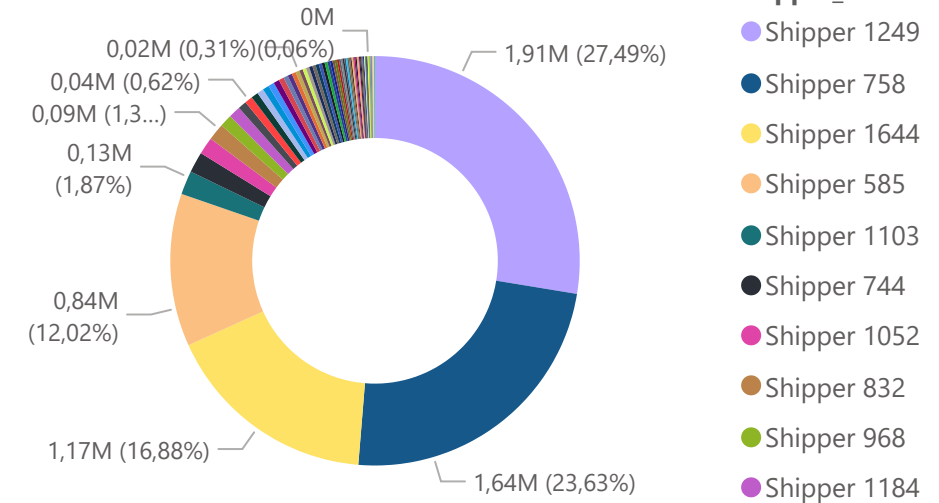
Avg Revenue per Load

Total Revenue and Total PnL by month_name_short



lane	Total Revenue	Total Loads	Total PnL	Profit Margin %
North Charleston,SC -> Laredo,TX	121.214,70	34	35.340,70	29,2%
Portland,OR -> Portland,OR	61.823,08	33	19.841,38	32,1%
Hawkins,TX -> Roanoke,TX	406.672,76	935	13.244,09	3,3%
Montpelier,OH -> Reno,NV	32.637,95	5	8.762,95	26,8%
Santa Ana,CA -> Plant City,FL	170.434,60	33	8.319,60	4,9%
Canton,NC -> Laredo,TX	130.016,10	51	7.816,10	6,0%
Oxnard,CA -> Tolleson,AZ	86.765,00	71	7.735,00	8,9%
Piedmont,SC -> Laredo,TX	56.022,49	23	6.812,49	12,2%
Del Rio,TX -> Mount Holly,NC	26.788,48	8	6.338,48	23,7%
Etowah,TN -> Reno,NV	43.370,83	9	6.124,83	14,1%
Indianapolis,IN -> Laredo,TX	32.446,62	12	4.696,62	14,5%
Plant City,FL -> Compton,CA	44.984,00	14	3.899,00	8,7%
Total	6.958.838,13	5291	183.089,21	2,6%

Total Revenue by shipper_name



shipper_name	Total Revenue	Total Loads	Total PnL	Profit Margin %
Shipper 1644	1.174.456,78	441	92.631,13	7,9%
Shipper 585	836.207,87	331	53.733,43	6,4%
Shipper 1249	1.912.970,79	1250	35.481,20	1,9%
Shipper 1103	130.000,00	21	6.100,00	4,7%
Shipper 866	46.375,00	48	5.550,00	12,0%
Shipper 744	113.559,07	99	3.899,07	3,4%
Shipper 758	1.644.115,94	1960	3.543,89	0,2%
Shipper 1175	33.329,50	59	3.454,50	10,4%
Shipper 968	67.833,87	132	3.203,87	4,7%
Shipper 623	35.712,93	47	1.887,93	5,3%
Shipper 762	17.853,17	41	1.713,17	9,6%
Shipper 944	15.702,67	15	1.627,67	10,4%
Total	6.958.838,13	5291	183.089,21	2,6%

80%

On-Time Pickup Rate

83%

On-Time Delivery Rate

82%

On-Time Overall Rate

10%

Cancelled Loads Rate

1,4%

Autonomous Booking Rate

0,02

Avg Quote to Book Hours

81,30

Avg Book to Source Time (Hours)

24,61

Avg Source to Pickup (hours)

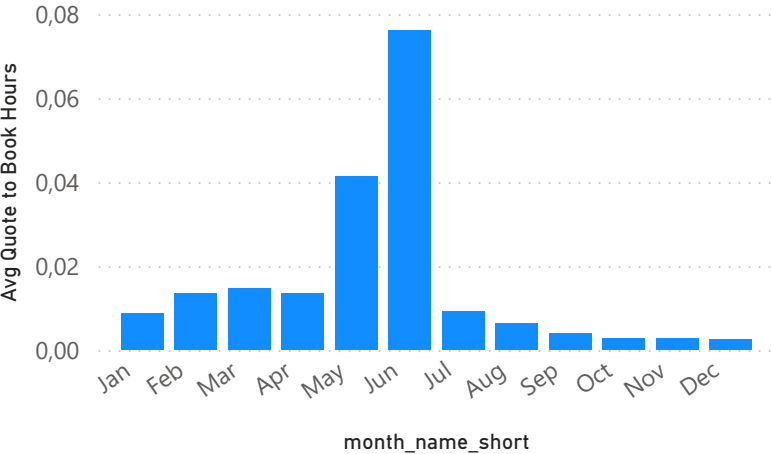
24,02

Avg Pickup to Delivery (hours)

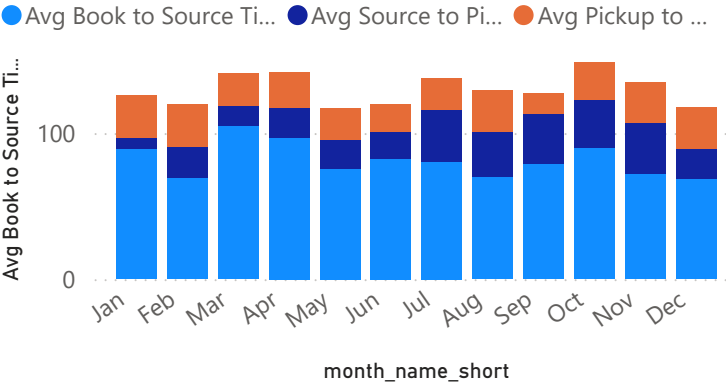
0,0%

Autonomous Sourcing Rate

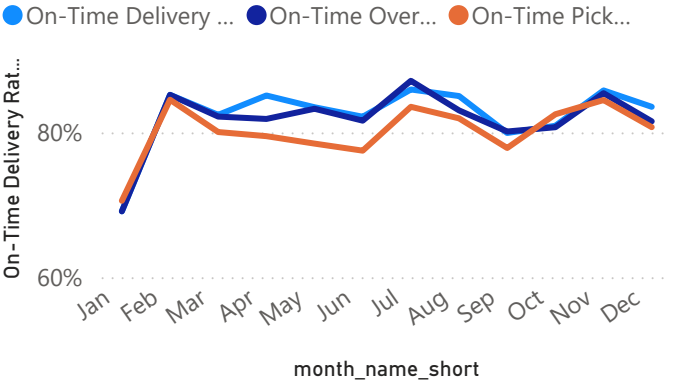
Avg Quote to Book Hours by month_name_short



Avg Book to Source Time (Hours), Avg Source to Pickup (hours) and Avg Pickup to Delivery (hours) by month_name_short



On-Time Delivery Rate, On-Time Overall Rate and On-Time Pickup Rate by month_name_short



shipper_name	Avg Rating by Carrier	vip_carrier	Total Loads	On-Time Pickup Rate	Cancelled Loads Rate
Shipper 758	3,37	False	1837	86%	0%
Shipper 1249	3,47	False	1104	91%	1%
Shipper 585	3,14	False	301	88%	0%
Shipper 1644		False	292	96%	0%
Shipper 758			165	1%	99%
Shipper 1249			143	0%	100%
Shipper 968	3,00	False	122	85%	0%
Shipper 1644		True	120	93%	2%
Shipper 1658	3,33	False	188	88%	0%
Total	3,33		5357	80%	10%