

\$29.12M

Revenue

\$104.47

Average Price Per Night

367.78K

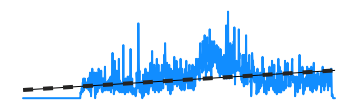
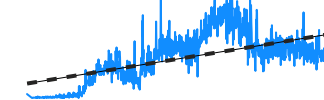
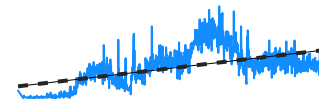
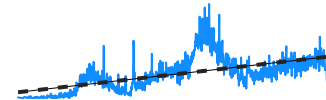
Total Nights

25.81%

Average of Discount

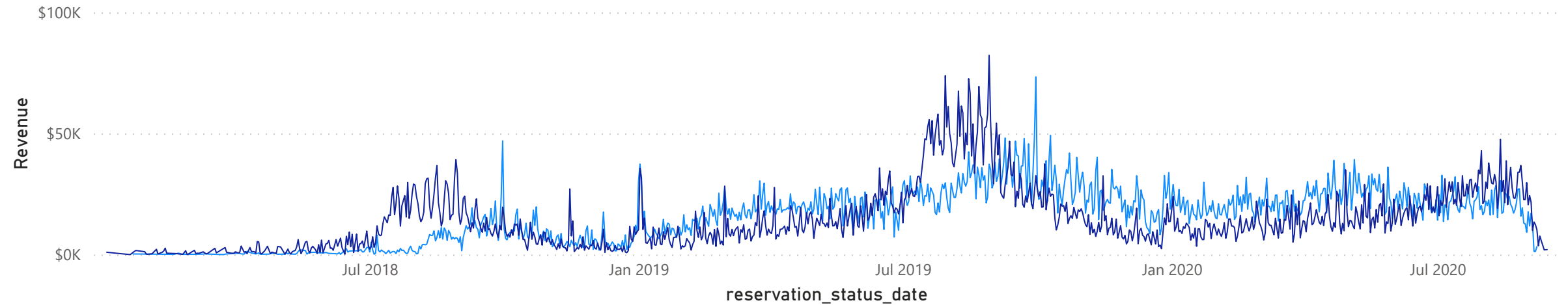
8692

Car Spaces



Revenue by reservation_status_date and hotel

hotel ● City Hotel ● Resort Hotel



Year	Revenue	required_car_parking_spaces	Parking Percentage
2019	\$15,497,129.45	5161	2.50%
City Hotel	\$8,244,503.87	1384	1.29%
Resort Hotel	\$7,252,625.59	3777	3.80%
2020	\$9,896,131.05	2248	2.05%
City Hotel	\$5,462,240.54	532	0.88%
Resort Hotel	\$4,433,890.52	1716	3.51%
2018	\$3,725,019.55	1283	2.49%
Resort Hotel	\$2,386,342.79	1098	3.43%
City Hotel	\$1,338,676.75	185	0.95%
Total	\$29,118,280.06	8692	2.36%

Revenue by hotel

