

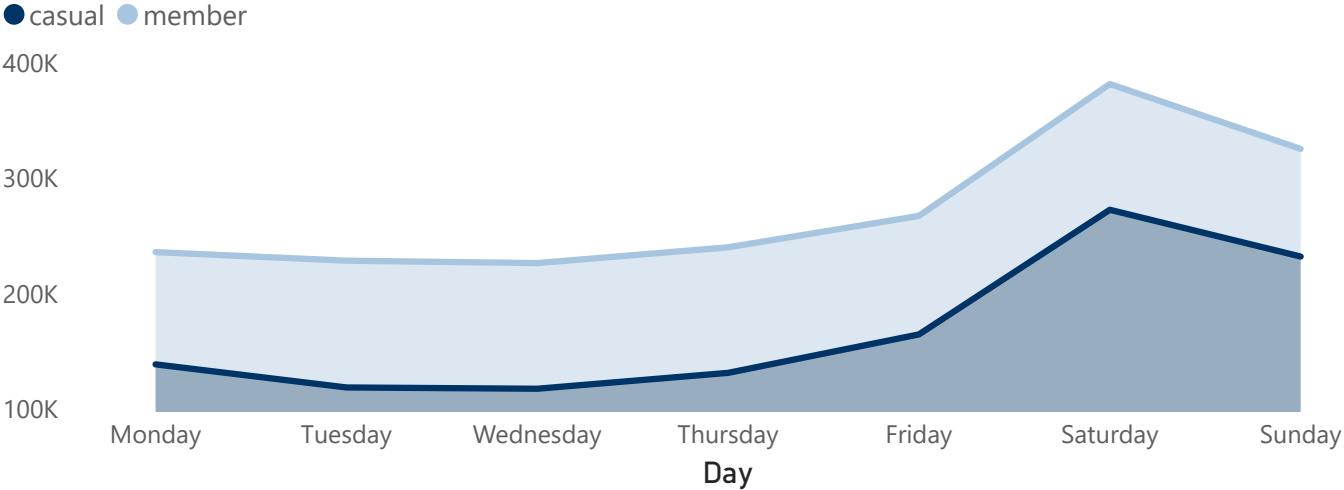
10/1/2021

9/30/2022

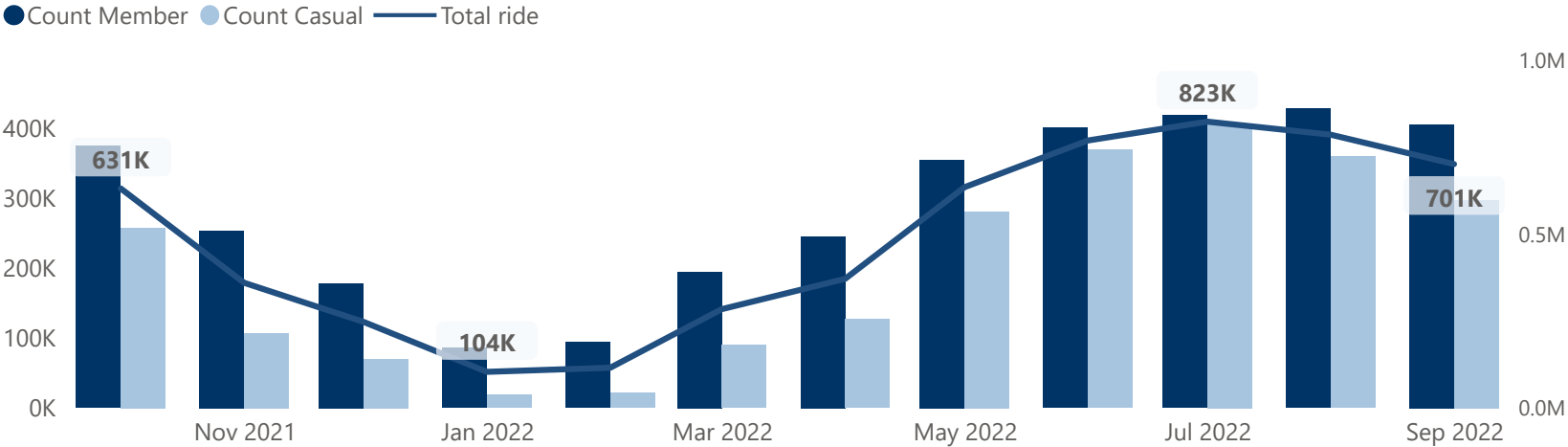


member_casual	classic_bike	docked_bike	electric_bike	Total
casual	16.15%	3.30%	21.75%	41.20%
member	30.87%		27.93%	58.80%

Total Ride Time By Day (Count By Hours)



Number of Bike Shares Per Month



Member growth Last 12 Month

31K

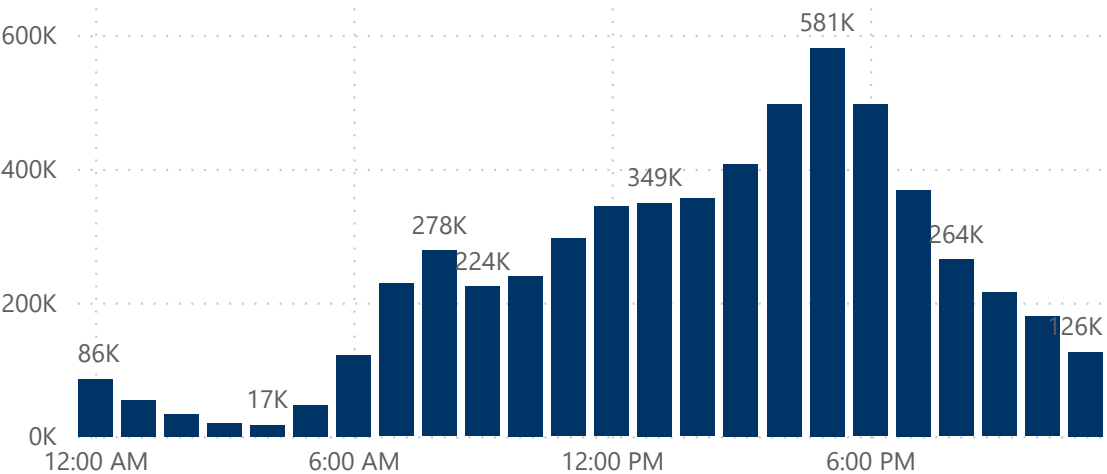
Total Ride Trip

6M

Average bike share a month

486K

Total Users By Hours



7 Station Have The Most Riders

start_station_name	Count Member	Count Casual	Total ride
Clark St & Elm St	23114	13670	36784
DuSable Lake Shore Dr & Monroe St	9651	32384	42035
DuSable Lake Shore Dr & North Blvd	16651	23941	40592
Michigan Ave & Oak St	14582	25537	40119
Millennium Park	9656	27134	36790
Streeter Dr & Grand Ave	17262	58722	75984
Wells St & Concord Ln	22465	16886	39351
Total	113381	198274	311655

100 Station Has The Most Riders

