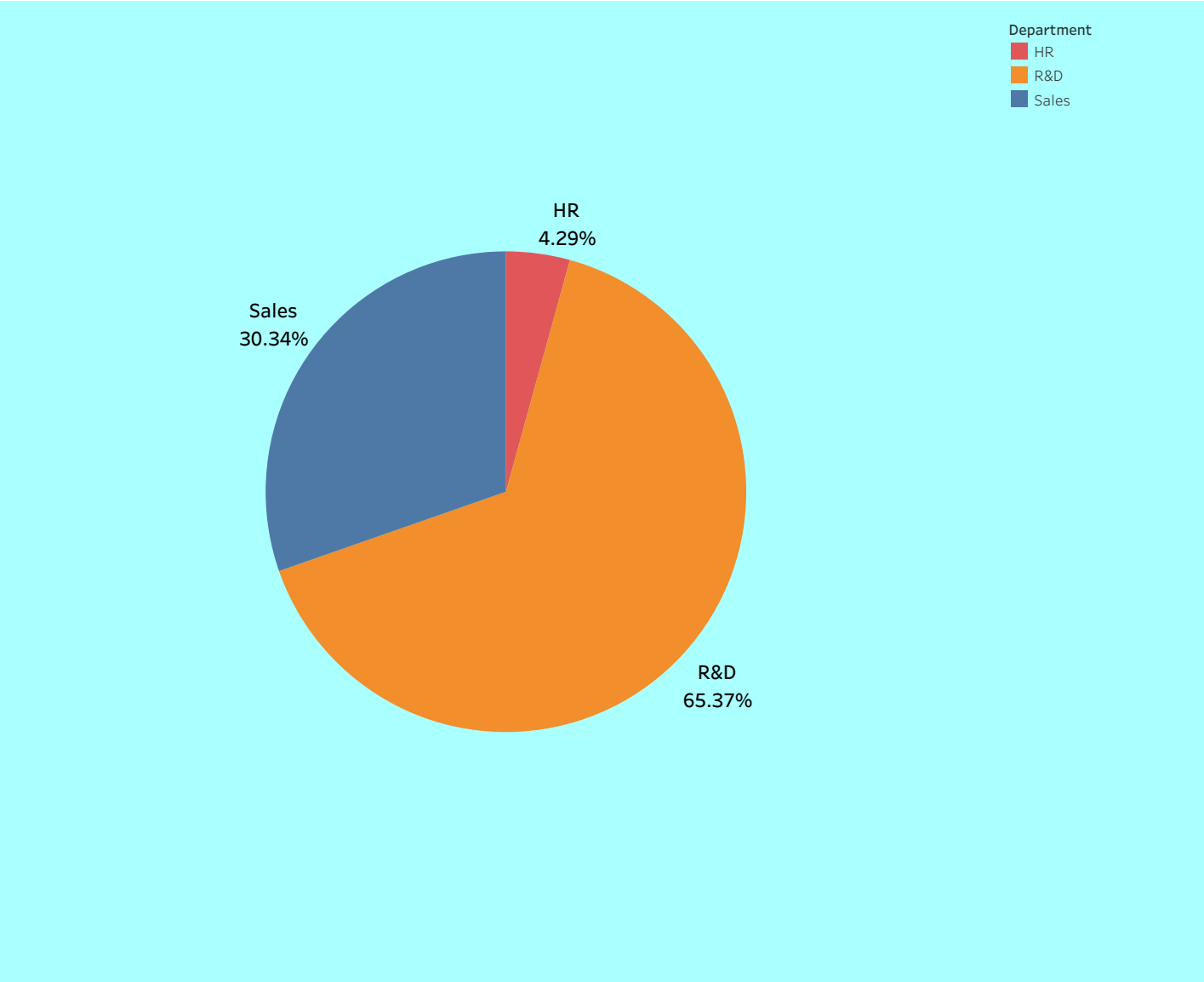


Story 3

R&D department has the highest no. of att..	The highest no. of employees i.e are em..	Employess are expected to be satisf..	Hightest education file in the life of scien..
---	---	---------------------------------------	--



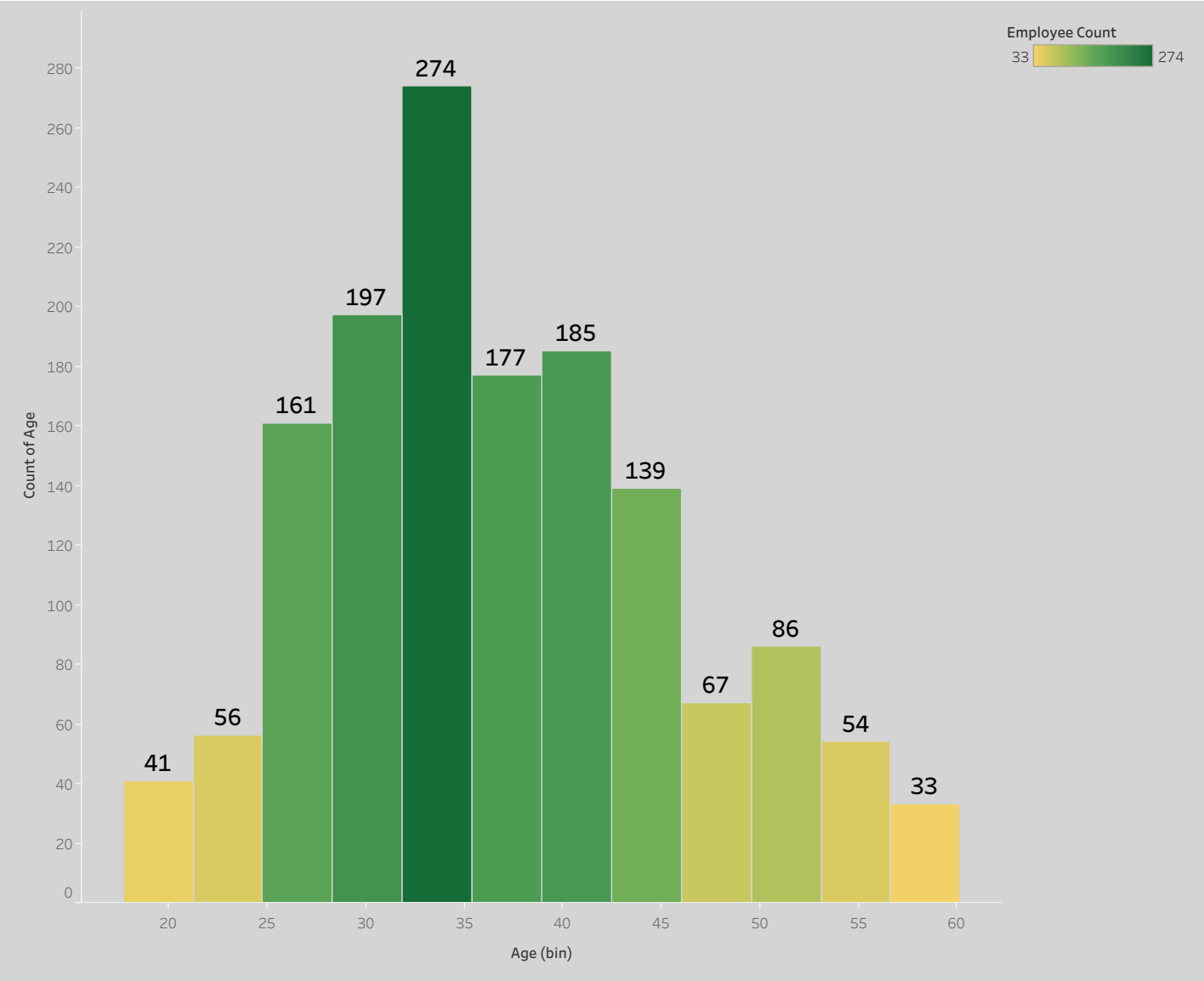
Story 3

R&D department has the highest no. of att..

The highest no. of employees i.e are em..

Employess are expected to be satisf..

Hightest education file in the life of scien..



Story 3

R&D department has the highest no. of att..

The highest no. of employees i.e are em..

Employess are expected to be satisf..

Hightest education file in the life of scien..

Job Role	Employee Count	Job Satisfaction
Healthcare Representative	131.0	365.0
Human Resources	52.0	133.0
Laboratory Technician	259.0	697.0
Manager	102.0	276.0
Manufacturing Director	145.0	389.0
Research Director	80.0	216.0
Research Scientist	292.0	810.0
Sales Executive	326.0	898.0
Sales Representative	83.0	227.0

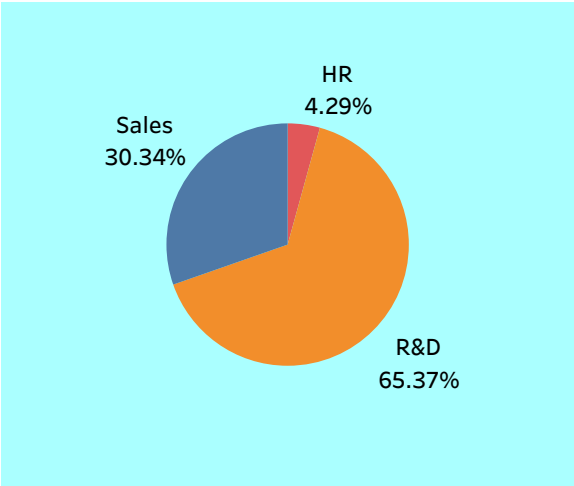
Employee Count

52326

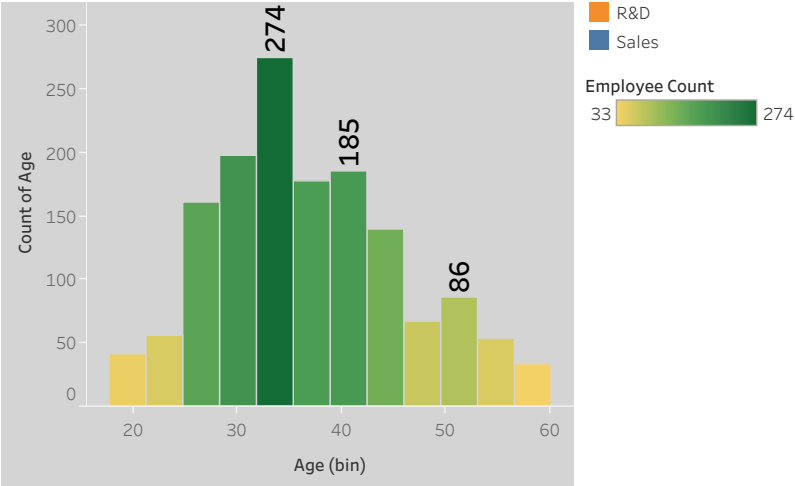
Story 3

R&D department has the highest no. of att..	The highest no. of employees i.e are em..	Employess are expected to be satisf..	Highestest education file in the life of scien..
---	---	---------------------------------------	--

Department



Employee



Measure values

Job Role	Employee Count	Job Satisfaction
Healthcare Representative	131.0	365.0
Human Resources	52.0	133.0
Laboratory Technician	259.0	697.0
Manager	102.0	276.0
Manufacturing Director	145.0	389.0
Research Director	80.0	216.0
Research Scientist	292.0	810.0
Sales Executive	326.0	898.0
Sales Representative	83.0	227.0

Employee count

