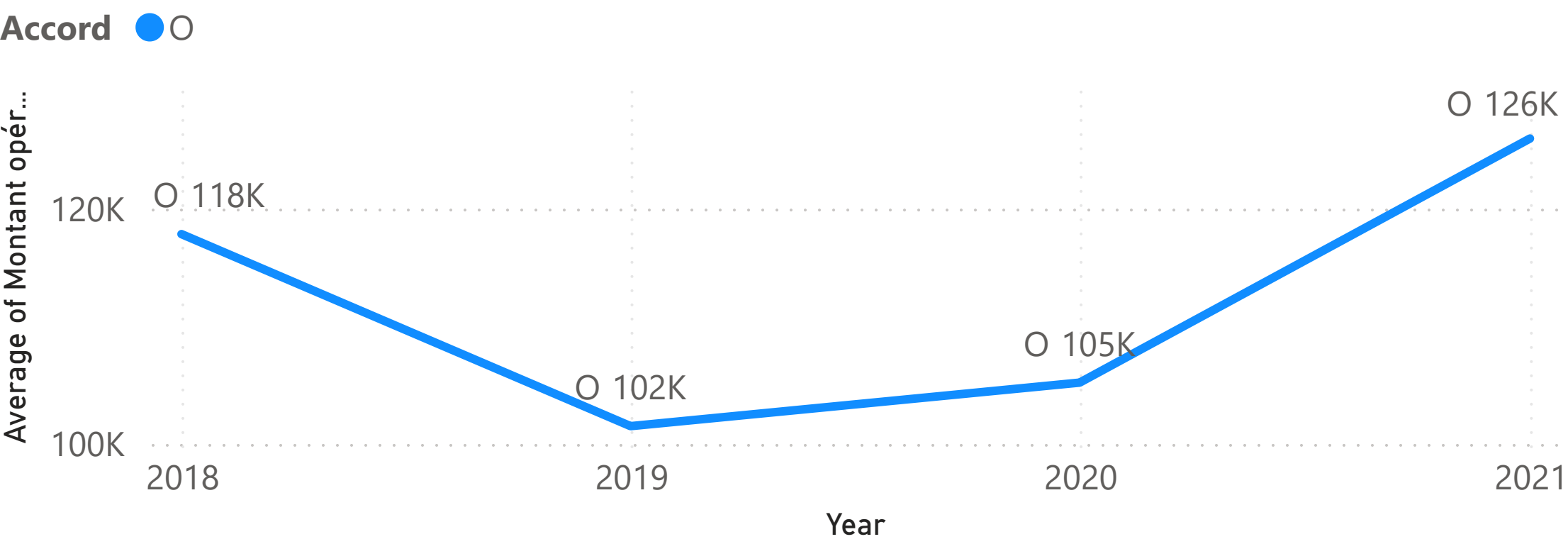
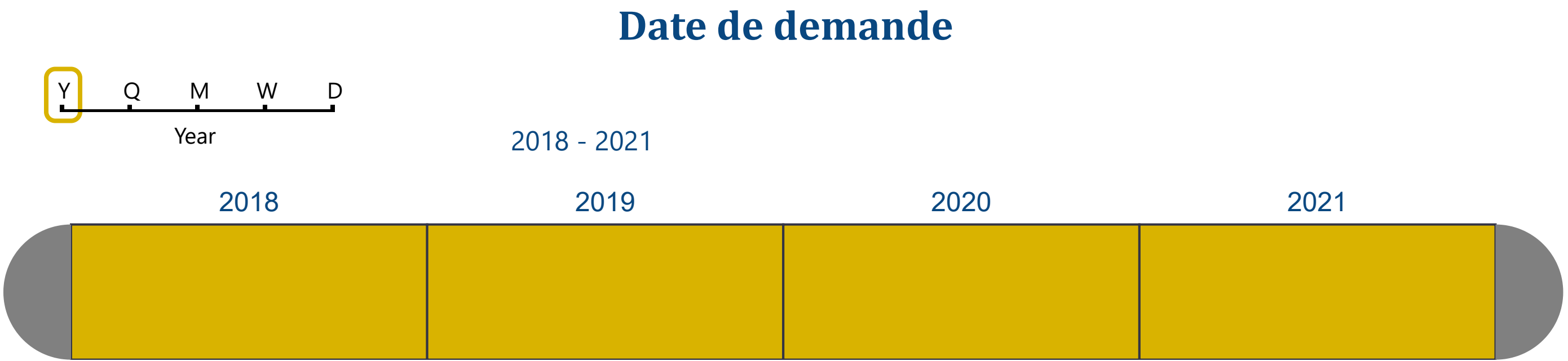
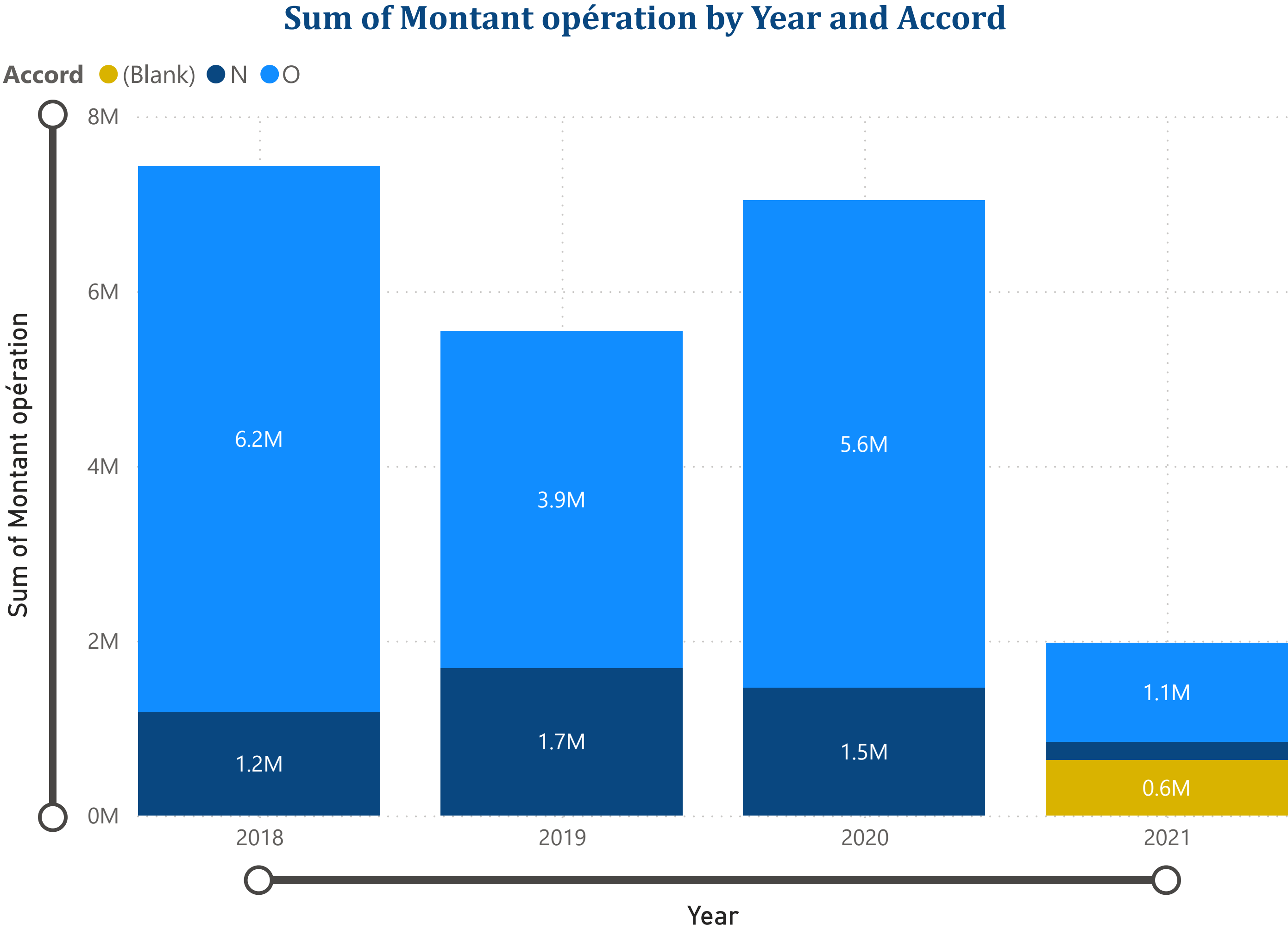
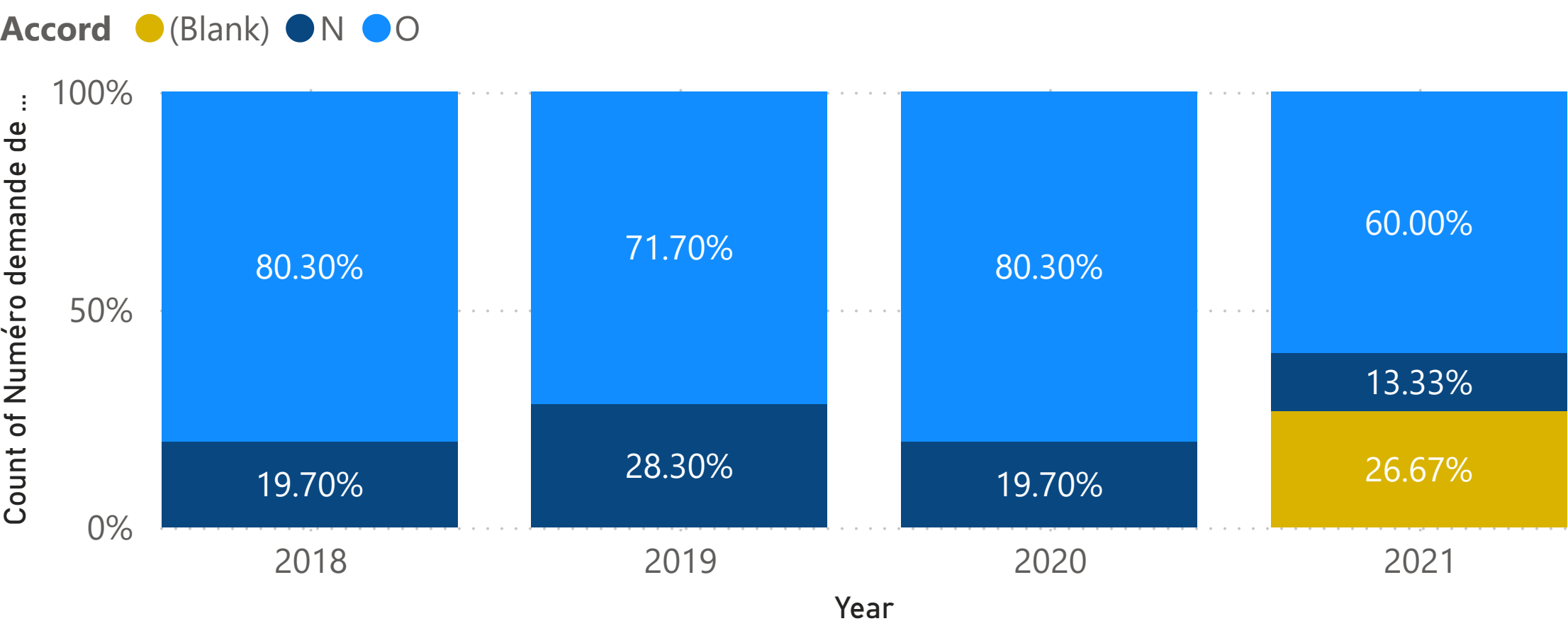


Date de demande	Sum of Montant opération
	279,155.45
Tuesday, March 16, 2021	191,423.89
	163,490.95
<b>Total</b>	<b>634,070.29</b>

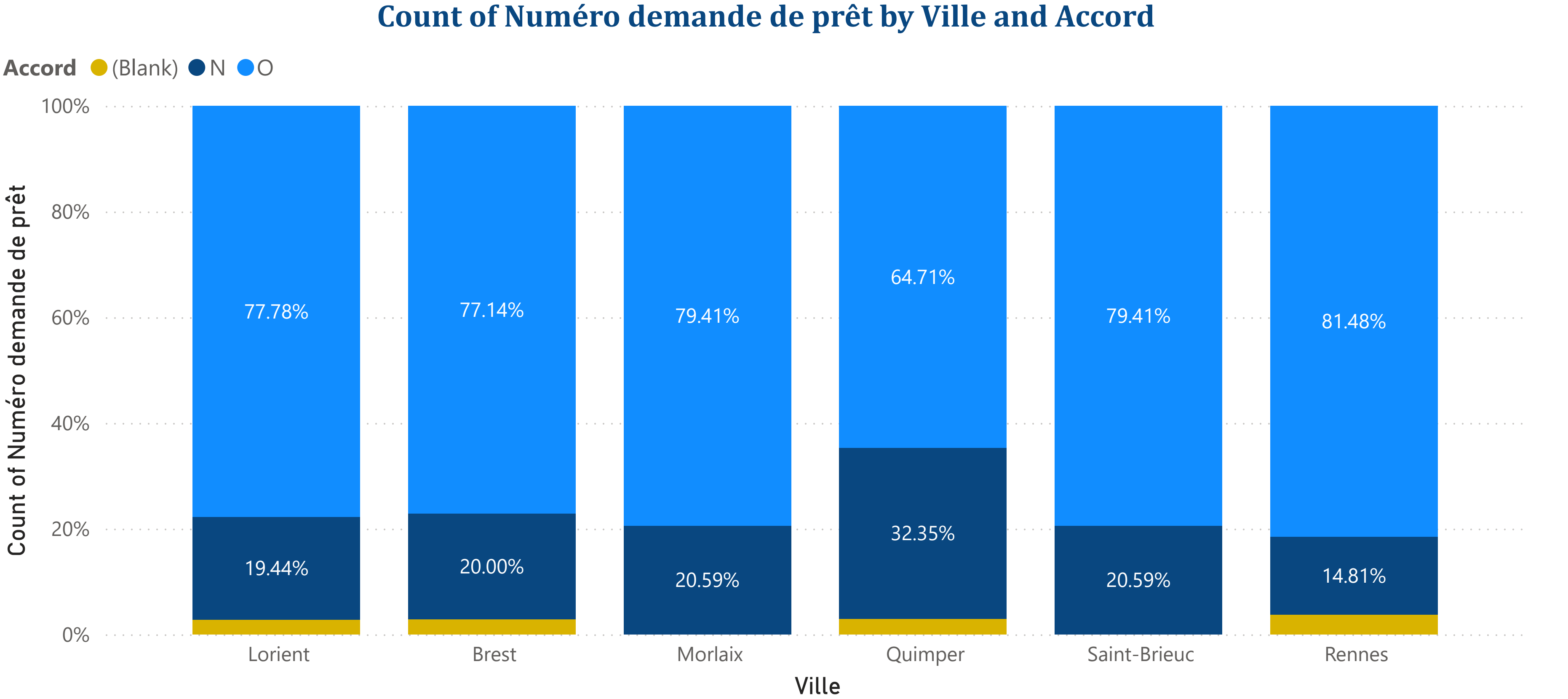
Montant moyen des opération immobilières accordées par le CB



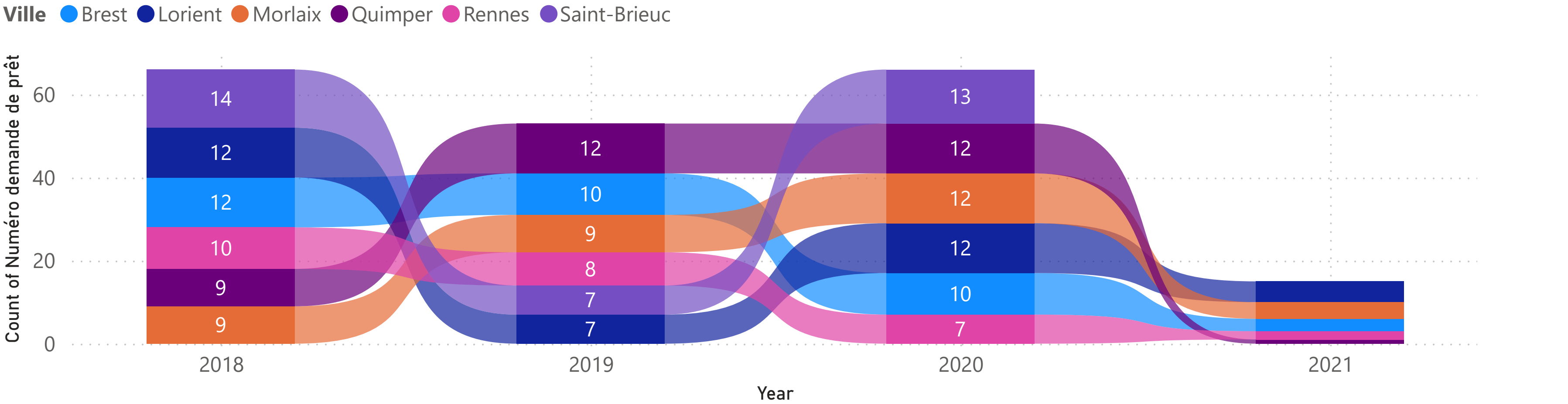
Count of Numéro demande de prêt by Year and Accord



Brest	35	Count of Numéro client
Lorient	36	Count of Numéro client
Morlaix	34	Count of Numéro client
Quimper	34	Count of Numéro client
Rennes	27	Count of Numéro client
Saint-Brieuc	34	Count of Numéro client



Count of Numéro demande de prêt by Year and Ville





Numéro client	Ville	Date de demande	Sum of Montant opération
1	Brest	Wednesday, April 18, 2018	20,668.20
1	Quimper	Sunday, March 10, 2019	143,738.56
2	Saint-Brieuc	Saturday, September 15, 2018	170,767.45
2	Saint-Brieuc	Monday, March 04, 2019	18,550.42
2	Saint-Brieuc	Thursday, December 10, 2020	112,366.31
3	Morlaix	Wednesday, May 06, 2020	52,042.90
5	Morlaix	Tuesday, September 15, 2020	140,784.84
5	Morlaix	Thursday, September 17, 2020	174,985.86
6	Saint-Brieuc	Sunday, December 29, 2019	95,434.36
7	Rennes	Tuesday, January 08, 2019	132,387.71
8	Morlaix	Saturday, June 08, 2019	99,045.66
9	Lorient	Wednesday, May 23, 2018	133,945.91
9	Morlaix	Tuesday, February 19, 2019	145,453.07
10	Saint-Brieuc	Friday, July 13, 2018	110,301.45
10	Rennes	Monday, August 13, 2018	61,763.52
10	Lorient	Thursday, January 03, 2019	173,425.70
10	Lorient	Tuesday, October 27, 2020	161,268.31
11	Saint-Brieuc	Monday, March 23, 2020	59,329.20
12	Rennes	Saturday, October 05, 2019	157,134.18
13	Quimper	Wednesday, December 16, 2020	182,205.52
14	Brest	Tuesday, September 22, 2020	49,507.64
14	Lorient	Sunday, December 27, 2020	136,868.27
15	Rennes	Monday, June 04, 2018	133,422.59
15	Lorient	Wednesday, November 28, 2018	178,595.69
15	Lorient	Friday, September 18, 2020	174,163.64
16	Lorient	Tuesday, November 12, 2019	79,538.27
17	Quimper	Sunday, January 20, 2019	38,032.33
17	Morlaix	Thursday, May 07, 2020	145,748.05
18	Morlaix	Monday, May 14, 2018	180,229.84
18	Quimper	Sunday, July 22, 2018	83,447.49
18	Quimper	Monday, May 18, 2020	103,708.99
19	Saint-Brieuc	Tuesday, July 24, 2018	181,721.80
Total			21,991,097.10