



ACE Patient Hub [Doctor]

Log In

username: d_laboni

password: *****

☐ Remember Me[Login with face recognition](#)



ACE Patient Hub [Doctor]



Dr. Laboni Deb

Active Patients

Reports

...

MRN	PCP	FullName	PreferredName	DateOfBirth	PhoneNumber	Email	Last Appointment
24566	Laboni Deb	Agrita Abele	Agrita	1957-12-19	(415) 575-1182	agrita@example.com	03/02/2017
96714	Laboni Deb	Hudson Onslow	Hudson	1995-11-09	(415) 859-7182	hudsono@wideworldimporters.com	01/01/2019
45674	Laboni Deb	Isabella Rupp	Isabella	1983-06-09	(415) 555-0102	isabellar@wideworldimporters.com	08/02/2018
26875	Laboni Deb	Eva Muirden	Eva	1971-05-23	(415) 555-0102	evam@wideworldimporters.com	04/05/2018
70087	Laboni Deb	Sophia Hinton	Sophia	1993-02-03	(415) 555-0102	sophiah@wideworldimporters.com	07/02/2018

Predict

Edit

New Patient



Active Patients

Reports

...

MRN	PCP	FullName	PreferredName	DateOfBirth	PhoneNumber	Email	Last Appointment
24566	Laboni Deb	Agrita Abele	Agrita	1957-12-19	(415) 575-1182	agrita@example.com	03/02/2017
96714	Laboni Deb	Huds		1995-11-09	(415) 859-7182	hudsono@wideworldimporters.com	01/01/2019
45674	Laboni Deb	Is					018
26875	Laboni Deb	E					018
70087	Laboni Deb	S					018

Hypertension Risk

☐

Description....

inspect

Diabetes Risk

☒

Description....

inspect

Breast Cancer Risk

☐

Description....

inspect

Heart Attack Risk

☐

Description....

inspect

Cancel

Apply

New Patient



Active Patients

Reports

...

MRN	PCP	FullName	PreferredName	DateOfBirth	PhoneNumber	Diabetes	Email	Last Appointment
24566	Laboni Deb	Agrita Abele	Agrita	1957-12-19	(415) 575-1182	76%	agrita@example.com	03/02/2017
96714	Laboni Deb	Hudson Onslow	Hudson	1995-11-09	(415) 859-7182	19%	hudsono@wideworldimporters.com	01/01/2019
45674	Laboni Deb	Isabella Rupp	Isabella	1983-06-09	(415) 555-0102	53%	isabellar@wideworldimporters.com	08/02/2018
26875	Laboni Deb	Eva Muirden	Eva	1971-05-23	(415) 555-0102	72%	evam@wideworldimporters.com	04/05/2018
70087	Laboni Deb	Sophia Hinton	Sophia	1993-02-03	(415) 555-0102	27%	sophiah@wideworldimporters.com	07/02/2018

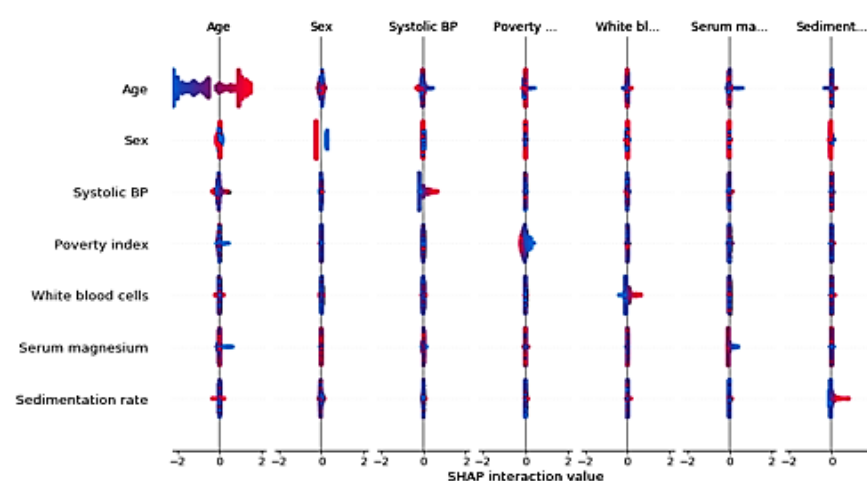
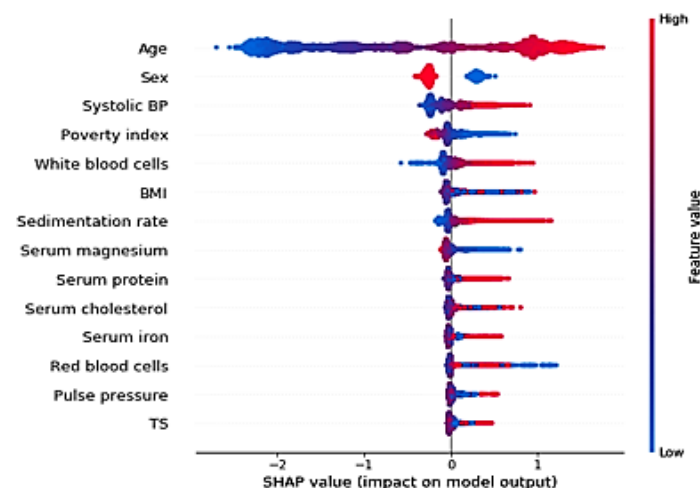
Predict

Edit

New Patient

Prediction Explanations - Entire population

Diabetes Risk





ACE Patient Hub [Doctor]



Dr. Laboni Deb

Active Patients

Reports

...

MRN	PCP	FullName	PreferredName	DateOfBirth	PhoneNumber	Diabetes	Email	Last Appointment
24566	Laboni Deb	Agrita Abele	Agrita	1957-12-19	(415) 575-1182	76%	agrita@example.com	03/02/2017
96714	Laboni Deb	Hudson Onslow	Hudson	1995-11-09	(415) 859-7182	19%	hudsono@wideworldimporters.com	01/01/2019
45674	Laboni Deb	Isabella Rupp	Isabella	1983-06-09	(415) 555-0102	53%	isabellar@wideworldimporters.com	08/02/2018
26875	Laboni Deb	Eva Muirden	Eva	1971-05-23	(415) 555-0102	72%	evam@wideworldimporters.com	04/05/2018
70087	Laboni Deb	Sophia Hinton	Sophia	1993-02-03	(415) 555-0102	27%	sophiah@wideworldimporters.com	07/02/2018

Predict

Edit

New Patient

Dashboard - Eva Muirden

Exams - Assessments

Goals

Problems

Notes

Exams

- + Pneumonia Vaccination Status: Completed (01/02/2019)
- + Breast Cancer Screening: No
- + Colorectal Cancer Screening: Completed (06/01/2018)
- + Diabetes: Eye Exam: Completed (06/01/2018)

Assesments

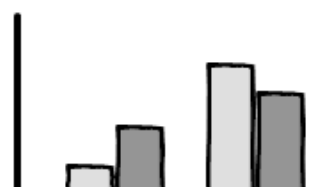
- + Smoking: Yes



BP (SYS/DIA)



HBA1c



Weight Management

Individual Patient Predictions

None

New Prediction



ACE Patient Hub [Doctor]



Dr. Laboni Deb

Active Patients

Reports

...

MRN	PCP	FullName	PreferredName	DateOfBirth	PhoneNumber	Diabetes	Email	Last Appointment
24566	Laboni Deb	Agrita Abele	Agrita	1957-12-19	(415) 575-1182	76%	agrita@example.com	03/02/2017
96714	Laboni Deb	Hudson Onslow	Hudson	1995-11-09	(415) 859-7182	19%	hudsono@wideworldimporters.com	01/01/2019
45674	Laboni Deb	Isabella Rupp	Isabella	1983-06-09	(415) 555-0102	53%	isabellar@wideworldimporters.com	08/02/2018
26875	Laboni Deb	Eva Muirden	Eva	1971-05-23	(415) 555-0102	72%	evam@wideworldimporters.com	04/05/2018
70087	Laboni Deb	Sophia Hinton	Sophia	1993-02-03	(415) 555-0102	27%	sophiah@wideworldimporters.com	07/02/2018

Predict

Edit

New Patient

Dashboard - Eva Muirden

Exams - Assessments

Goals

Problems

Notes

Exams

- + Pneumonia Vaccination Status: Completed (01/02/2019)
- + Breast Cancer Screening: No
- + Colorectal Cancer Screening: Completed (06/01/2018)
- + Diabetes: Eye Exam: Completed (06/01/2018)

Assesments

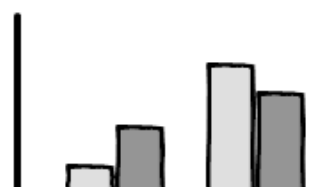
- + Smoking: Yes



BP (SYS/DIA)



HBA1c



Weight Management

Individual Patient Predictions

None

New Prediction



Active Patients

Reports

...

MRN	PCP	FullName	PreferredName	DateOfBirth	PhoneNumber	Diabetes	Email	Last Appointment
24566	Laboni Deb	Agrita	Agrita	1957-12-19	(415) 575-1182	76%	agrita@example.com	03/02/2017
96714	Laboni Deb	Hud						/2019
45674	Laboni Deb	Isab						2/2018
26875	Laboni Deb	Eva						5/2018
70087	Laboni Deb	Sop						2/2018

Hypertension Risk



Description....

inspect

Diabetes Risk



Description....

inspect

Breast Cancer Risk



Description....

inspect

Heart Attack Risk



Description....

inspect

Cancel

Apply

Dashboard - Eva Muir

Individual Patient P

None

New Patient

New Prediction



Active Patients

Reports

...

MRN	PCP	FullName	PreferredName	DateOfBirth	PhoneNumber	Diabetes	Email	Last Appointment
24566	Laboni Deb	Agrita Abele	Agrita	1957-12-19	(415) 575-1182	76%	agrita@example.com	03/02/2017
96714	Laboni Deb	Hudson Onslow	Hudson	1995-11-09	(415) 859-7182	19%	hudsono@wideworldimporters.com	01/01/2019
45674	Laboni Deb	Isabella Rupp	Isabella	1983-06-09	(415) 555-0102	53%	isabellar@wideworldimporters.com	08/02/2018
26875	Laboni Deb	Eva Muirden	Eva	1971-05-23	(415) 555-0102	72%	evam@wideworldimporters.com	04/05/2018
70087	Laboni Deb	Sophia Hinton	Sophia	1993-02-03	(415) 555-0102	27%	sophiah@wideworldimporters.com	07/02/2018

Predict

Edit

New Patient

Dashboard - Eva Muirden

Predictions

Hypertension Risk - High Risk

84%

Factors that increase risk

Factors that decrease risk

Factors that do not affect risk

Age: 48

Smoking Tobacco use status: Current smoker - 2 packs/day

Has Family History of Hypertension: Yes

BMI: 37.2

Systolic BP: 142

Has Diabetes: Yes

Edit

Recommendations

New Prediction



Active Patients

Reports

...

MRN	PCP	FullName	PreferredName	DateOfBirth	PhoneNumber	Diabetes	Email	Last Appointment
24566	Laboni Deb	Agrita Abele	Agrita	1957-12-19	(415) 575-1182	76%	agrita@example.com	03/02/2017
96714	Laboni Deb	Hudson Onslow	Hudson	1995-11-09	(415) 859-7182	19%	hudsono@wideworldimporters.com	01/01/2019
45674	Laboni Deb	Isabella Rupp	Isabella	1983-06-09	(415) 555-0102	53%	isabellar@wideworldimporters.com	08/02/2018
26875	Laboni Deb	Eva Muirden	Eva	1971-05-23	(415) 555-0102	72%	evam@wideworldimporters.com	04/05/2018
70087	Laboni Deb	Sophia Hinton	Sophia	1993-02-03	(415) 555-0102	27%	sophiah@wideworldimporters.com	07/02/2018

Predict

Edit

New Patient

Dashboard - Eva Muirden

Predictions

Hypertension Risk - High Risk

84%

Factors that increase risk

Factors that decrease risk

Factors that do not affect risk

Age: 48

Smoking Tobacco use status: Current smoker - 2 packs/day

Has Family History of Hypertension: Yes

BMI: 37.2

Systolic BP: 142

Has Diabetes: Yes

Edit

Recommendations

New Prediction



ACE Pat

Active Patients

Reports

...

MRN
24566
96714
45674
26875
70087

Dash

Pr

Healthcare Recommendation Modeling [\[Hypertension\]](#)

Current Parameters / Score

Age: 48
Smoking Tobacco use status: Current smoker - 2 packs/day
Has Family History of Hypertension: Yes
BMI: 37.2
Systolic BP: 142
Has Diabetes: Yes

84%

Recommendations

Age: 48
Smoking Tobacco use status: ☐
Has Family History of Hypertension: Yes
BMI: 28.4
Systolic BP: 120
Has Diabetes: Yes

Re-Calculate

Create Patient Health Plan

Exit



Dr. Laboni Deb

tment

New Patient

New Prediction



ACE Pat

Active Patients

Reports

...

MRN
24566
96714
45674
26875
70087

Dash

Pr

Healthcare Recommendation Modeling [\[Hypertension\]](#)

Current Parameters / Score

Age: 48
Smoking Tobacco use status: Current smoker - 2 packs/day
Has Family History of Hypertension: Yes
BMI: 37.2
Systolic BP: 142
Has Diabetes: Yes

84%

Recommendations

Age: 48
Smoking Tobacco use status: ☐
Has Family History of Hypertension: Yes
BMI: 28.4
Systolic BP: 120
Has Diabetes: Yes

58%

Re-Calculate

Create Patient Health Plan

Exit




Dr. Laboni Deb

tment

New Patient

New Prediction



ACE Patient Hub [Data Scientist]

Log In

username: password: ☐ Remember Me[Login with face recognition](#)



ACE Patient Hub [Data Scientist]

4 registered models



Lily Code

Models

Reports

...

Hypertension Risk



Description....



Breast Cancer Risk



Description....



Diabetes Risk



Description....



Heart Attack Risk



Description....



Delete

New Model

Exit



Models

Reports

...

Hypertension Risk



Description....



Breast Cancer Risk



Description....



Diabetes Risk



Description....



Heart Attack Risk



Description....



New Model

Model Name

Prostate Cancer Risk

Description

Model to predict the risk of prostate cancer for males over 50...

Tags

Cancer Risk, Male>50, scikit-learn

Model File

C:\models\hc\prostate_cancer_model.pkl

Browse...

Score script

C:\models\hc\prostate_cancer_score.py

Browse...

Save

Cancel

Delete

New Model

Exit



ACE Patient Hub [Data Scientist]

5 registered models



Lily Code

Models

Reports

...

Hypertension Risk



Description....



Breast Cancer Risk



Description....



Diabetes Risk



Description....



Heart Attack Risk



Description....



Prostate Cancer Risk

Model to predict the risk of prostate
cancer for males over 50...

Delete

New Model

Exit



ACE Patient Hub [Patient]

Log In

username: e_muirden

password: *****

☐ Remember Me[Login with face recognition](#)

[Edit Profile](#)[My Dashboard](#)[Reports](#)

...

Eva Muirden

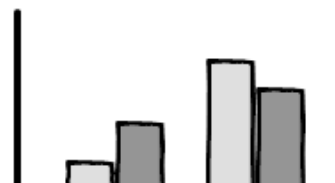
[Exams - Assessments](#)[Goals](#)

Exams

- + Pneumonia Vaccination Status: Completed (01/02/2019)
- + Breast Cancer Screening: **No**
- + Colorectal Cancer Screening: Completed (06/01/2018)
- + Diabetes: Eye Exam: Completed (06/01/2018)

Assessements

- + Smoking: **Yes**



Predictions

Hypertension Risk

84%

Diabetes Risk

72%

[Recommendations](#)

Ask me anything

Hi there! Ask a question using the mic to speak, or type to silently text. If you need more guidance, try one of the following options.



Top 5 questions

Book an appointment

*Learn more about prediction scores
and patient health plans*

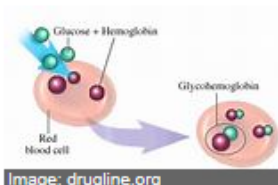


What is HBA1c?



What is HbA1c?

HbA1c is a marker used to measure **long-term blood sugar (glucose) levels**.



[HbA1c and The "Normal" HbA1c Range: Explained For Complete ...](http://www.dietvsdisease.org/normal-hba1c-range/)

www.dietvsdisease.org/normal-hba1c-range/

Is this answer helpful?

Type or ask me something

