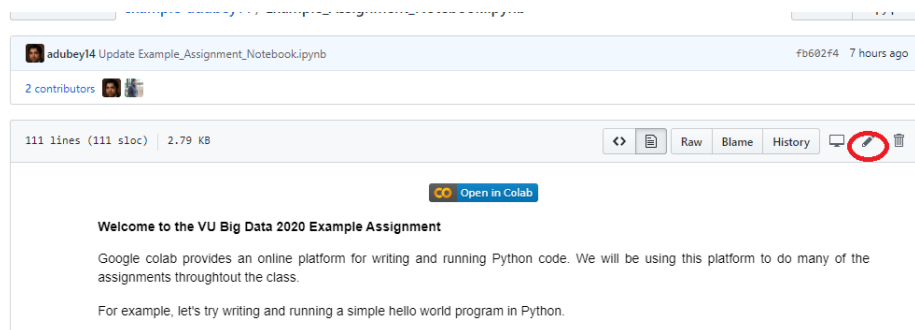


## Accepting an Github classroom assignment and saving it in your Github repository.

1. Accept the assignment invitation from the github classroom sent via mail
2. Click on the assignment ipynb notebook link in github and click the edit as highlighted in red below.




3. In the edit mode replace the red highlighted repository name with your repository name in all the places and commit as shown below.

```
22     "source": [
23       "<a href='\"https://colab.research.google.com/github/vu-bigdata-2020/example-adubey14/\"'>example-adubey14/\">ob/master/Example_Assignment_Notebook.ipyn
24     ]
25   },
26   {
27     "cell_type": "markdown",
28     "metadata": {
29       "id": "UqmD7uXDuZZT",
30       "colab_type": "text"
31     },
32     "source": [
33       "Welcome to the VU Big Data 2020 Example Assignment",
34       "\n",
35       "Google colab provides an online platform for writing and running Python code. We will be using this platform to do many of the a
36     ]
37   },
38   {
39     "cell_type": "markdown",
40     "metadata": {
41       "id": "FKol_-FmWzTQ",
42       "colab_type": "text"
43     },
```

4. After committing you can see the assignment file present under your repository ,you can open that and make your changes and submit it for grading.

Branch: master **example-nithinkumar030** / Example\_Assignment\_Notebook.ipynb






Find file Copy path

 nithinkumar030 Created using Colaboratory

94f4d32 8 minutes ago

3 contributors 

111 lines (111 sloc) | 2.82 KB

  Raw Blame History   

 [Open in Colab](#)

### Welcome to the VU Big Data 2020 Example Assignment

Google colab provides an online platform for writing and running Python code. We will be using this platform to do many of the assignments throughout the class.