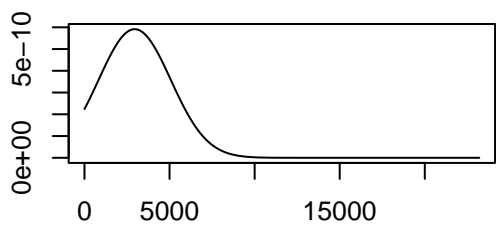
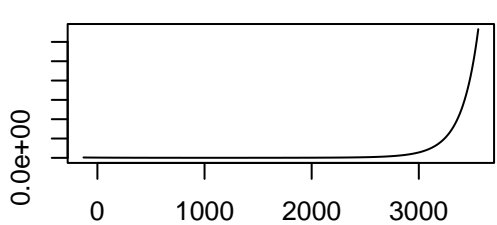
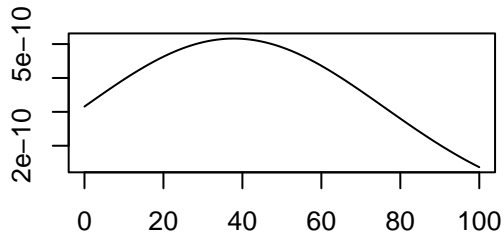


$\lambda(\text{Dist_Water})$ 

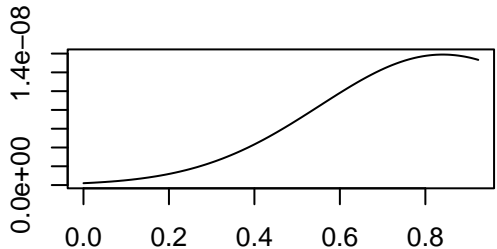
Distance to water

 $\lambda(\text{Elevation})$ 

Elevation

 $\lambda(\text{Forest})$ 

Forest coverage

 $\lambda(\text{HFI})$ 

HFI