


06/2022 US Airlines Domestic Departure Report



 Number of Operators

21

 Total Flights

597,001

 Total Delayed Flights

143,050

 Total Cancelled Flights

15,165

Top 5 Airports with the Highest number of Departing Flights

Hartsfield-Jackson Atlanta International, Georgia | 26814

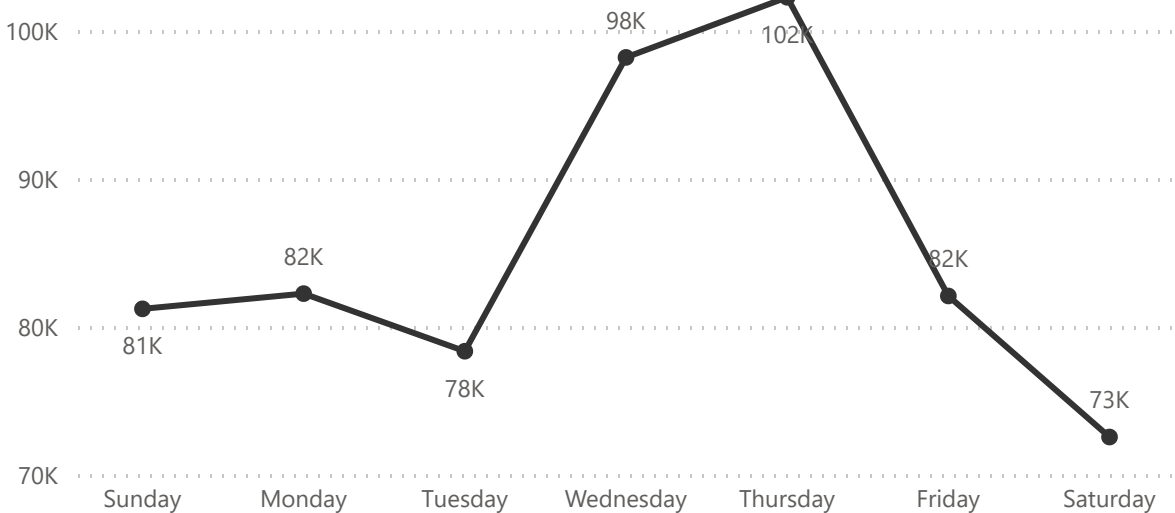
Chicago O'Hare International, Illinois | 25083

Dallas/Fort Worth International, Texas | 24249

Denver International, Colorado | 23791

Charlotte Douglas International, North Carolina | 18953

Flight Volume by Day of the Week



Operators

Southwest Airlines Co.
Delta Air Lines Inc.
American Airlines Inc.
SkyWest Airlines Inc.
United Air Lines Inc.
Republic Airline
JetBlue Airways
Envoy Air
Endeavor Air Inc.
PSA Airlines Inc.
Alaska Airlines Inc.

Total

Total Flights

110,763
76,651
74,564
65,874
51,168
27,532
21,223
20,248
19,822
19,212
18,867
597,001

OTP (%)

66.5%
75.2%
65.0%
82.9%
76.9%
74.2%
61.5%
84.5%
77.5%
75.6%
82.0%
73.6%

Highest Mean Delay Time Operator:

JetBlue Airways

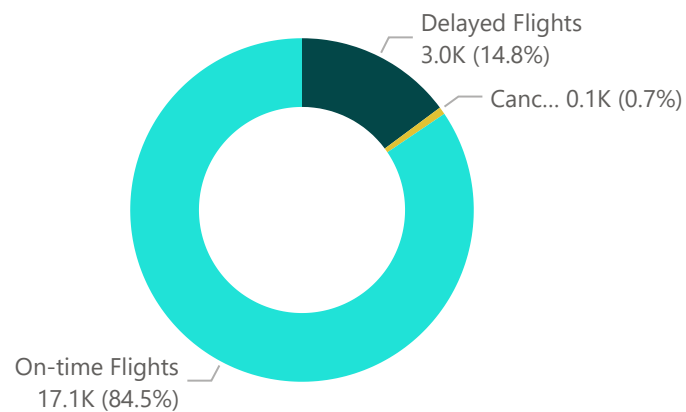
State With The Most Departing Flights:

California

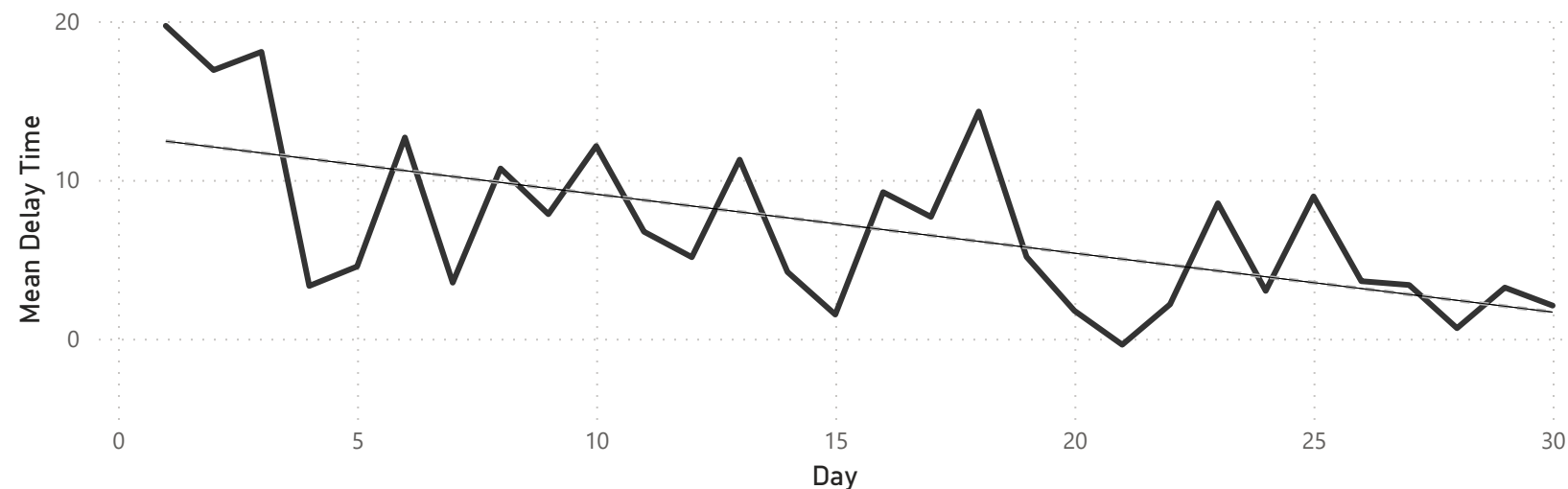


Envoy Air

On-time Performance



Average Delay by Day



Total Flights

20.25K

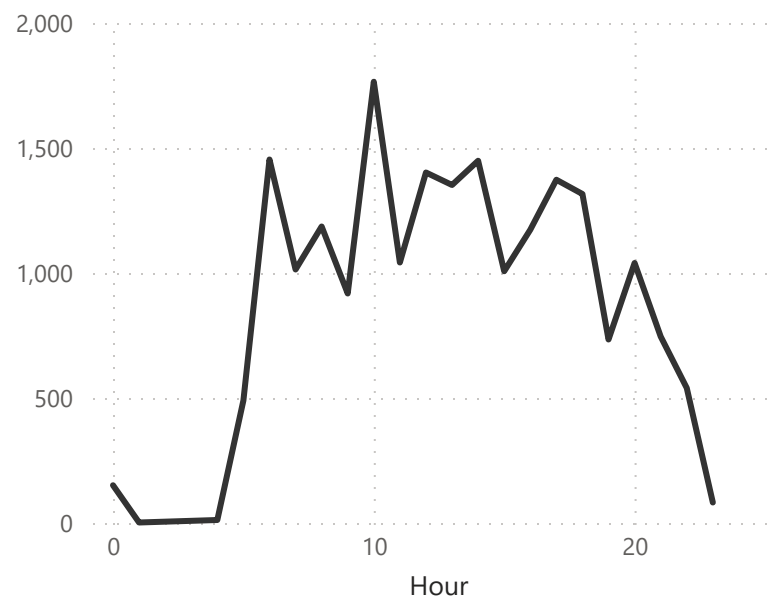
Last Month: 21.29K (-1040 ↓)

Average Delay

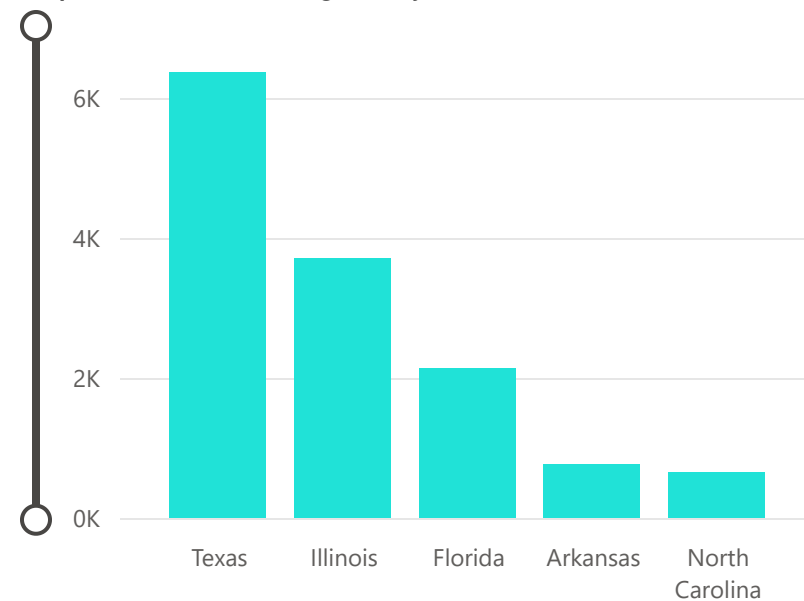
7.1 min

Last Month: 7.0 min (+0.0 ↑)

Departing Flights by Hour



Top 5 Number of Flights by State



597,001

Total Flights

143,050

Delayed Flights

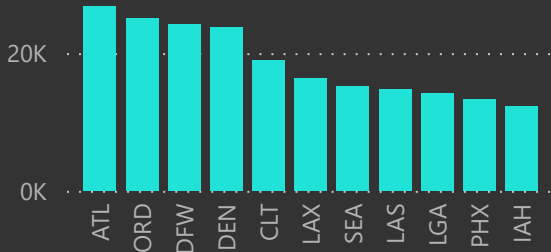
15,165

Cancelled Flights

73.56%

OTP(%)

Flight by Airport



Air Wisconsin Airlines Corp

Avarage Delay Time:

15.3 min

Cancelled Details

