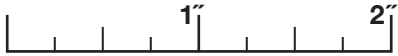


Key Blanks


Inch scale provided as a reference for actual size.



Note: Cross section view is from the tip of the key.

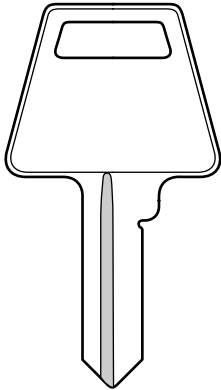
American

10655A111



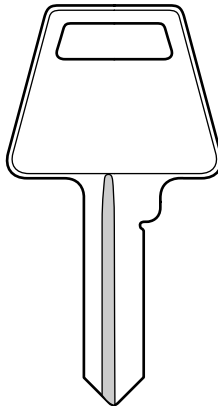
AM1, 1041C

10655A112



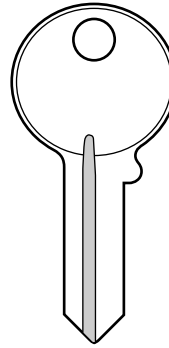
AM3, 1045

10655A113



AML2R, A1045, AM7

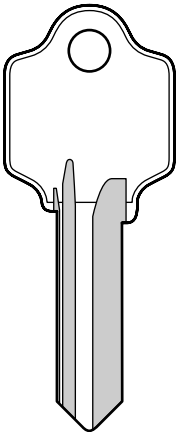
10655A215



1046

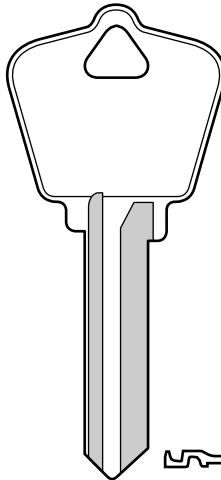
Arrow

10655A115



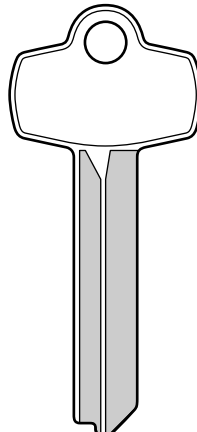
AR1, 1179

10655A116



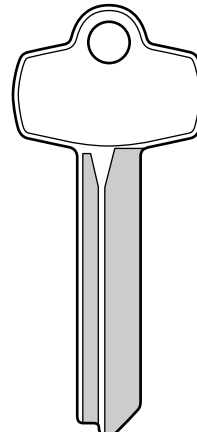
AR4, 1179A

10655A118



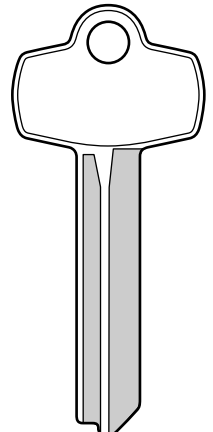
A1114A, BE2

10655A119



A1114B, BES2

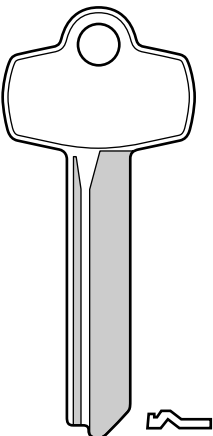
10655A254



A1114C, BES3

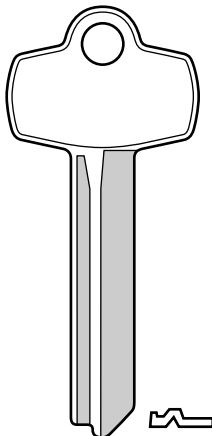
Best

10655A214



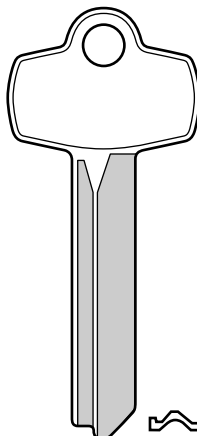
A1114D, BES4

10655A122



A1114E, BES5

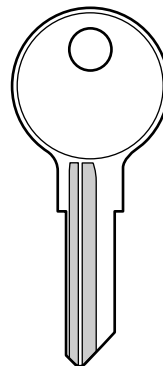
10655A123



A1114FM, BES8, BES12

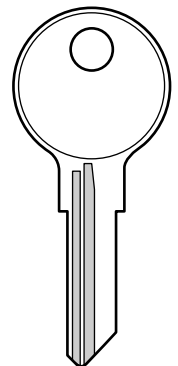
Chicago

10655A128



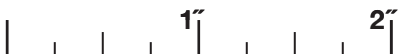
AP1, CH12, K101, 101AM

10655A129



AP2, CH13, K102, 102AM

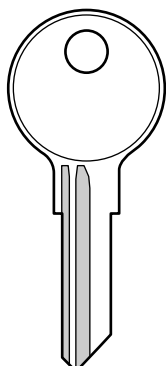
Inch scale provided as a reference for actual size.



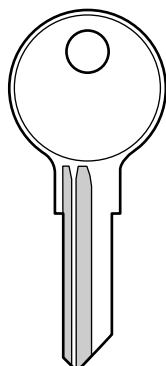
Note: Cross section view is from the tip of the key.

Chicago

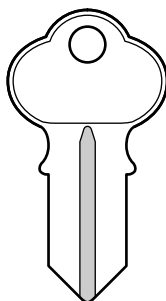
10655A255




10655A131



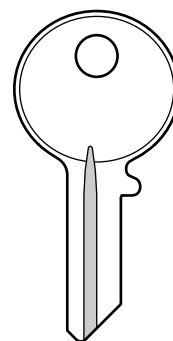
10655A125



10655A126



10655A127



AP3, CH14, K103, 103AM



AP4, CH11, 104AM



CG1, 1041G



CG16, 1041T

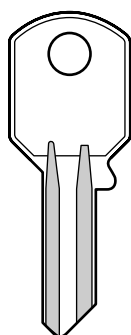


CH24R, KP2, SC1041R

Chicago

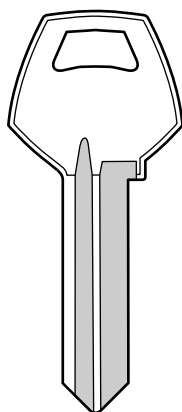
Corbin

10655A217



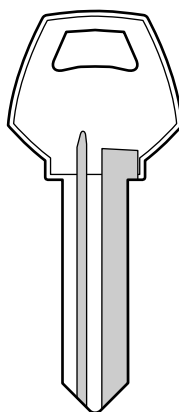
S1041JA

10655A815



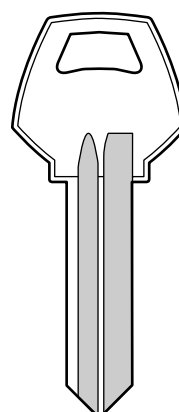
A1001AH, CO91, CR91

10655A138



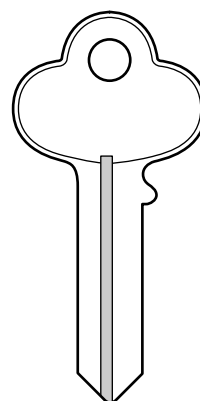
A1001EH, CO88

10655A218



A1001ABM, CO89

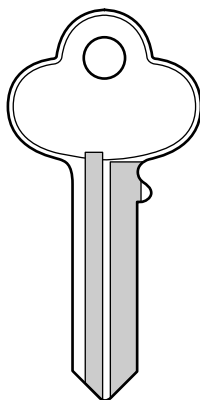
10655A133



CO1, 1000

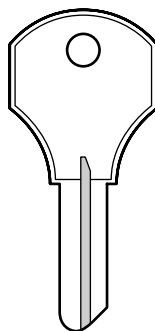
Corbin

10655A135



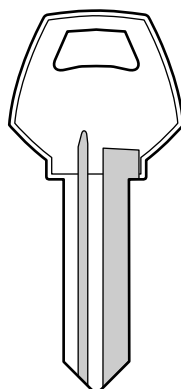
CO7, 1001EN

10655A136



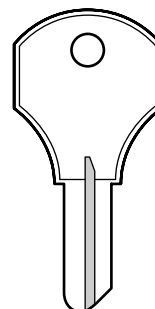
CO26, 1000V

10655A137



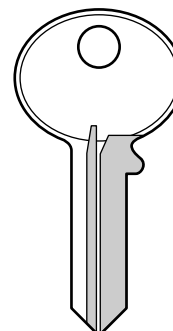
CO87, 1001EH

10655A139



CO68, S1000V

10655A256



CO106, 1003M

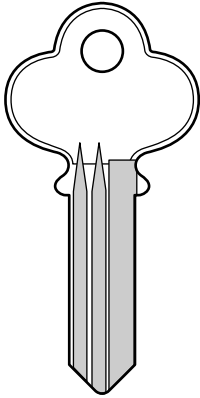
Inch scale provided as a reference for actual size.



Note: Cross section view is from the tip of the key.

Corbin

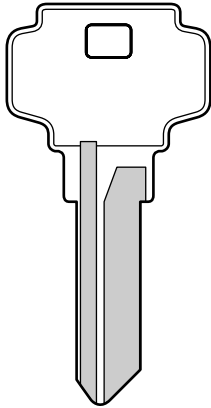
10655A141



R1001EN, SK1

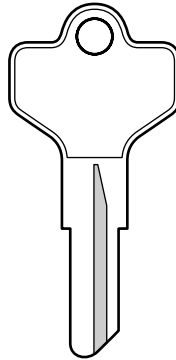
Dexter

10655A143



DE6, D1054K


10655A219



DE4, D1098X

Eagle

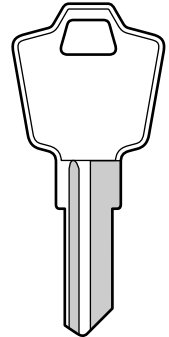
10655A145



EA47, EG2R, O1014S

ESP

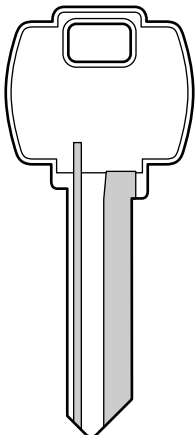
10655A221



1502

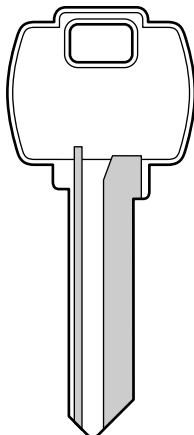
Falcon

10655A247



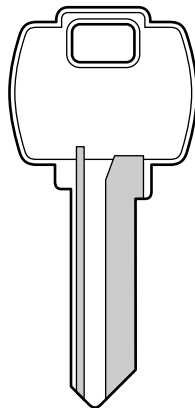
A1054WC, FA2

10655A248



A1054WD

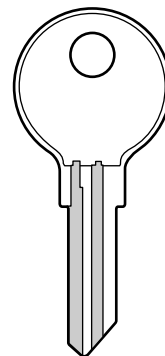
10655A222



1054WD

Fort

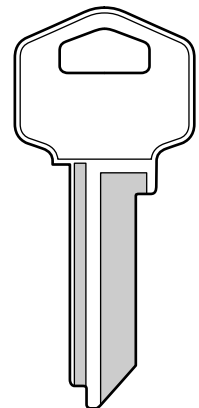
10655A147



FR2, IN86, L1054G

Harloc

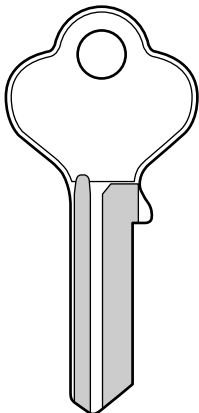
10655A257



HR, TE3

Harloc

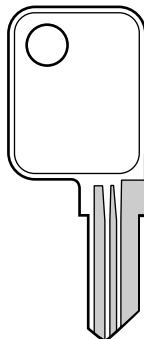
10655A268



HR1, 1014C

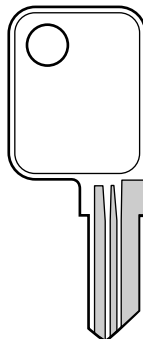
Haworth

10655A914



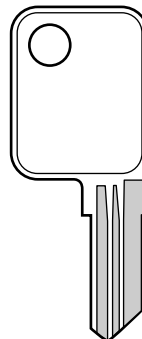
HAW1, 1597

10655A915



HAW2, 1598

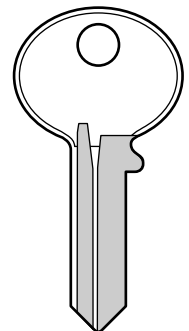
10655A916



HAW3, 1599

Hudson

10655A153



BO1, R1003M

Inch scale provided as a reference for actual size.

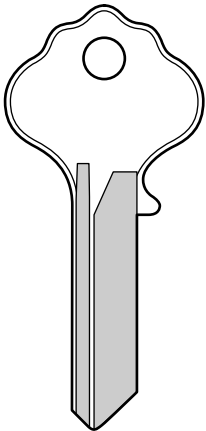


Note: Cross section view is from the tip of the key.

Ilco

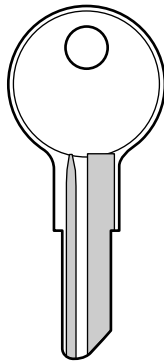
Illinois

10655A155



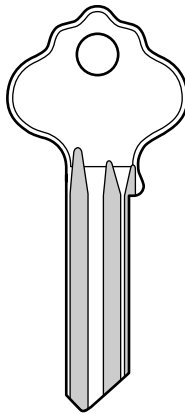
IN3, X1054K

10655A156



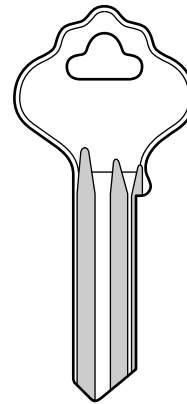
IN8, L1054B

10655A157




IN33, 1054MT

10655A158



IN35, 1054DL

10655A223

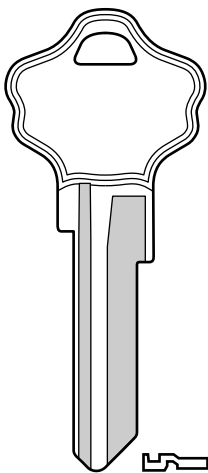


1043B

Kwikset

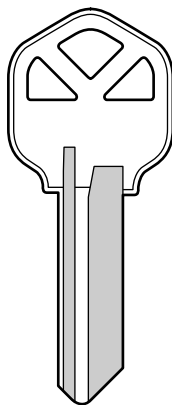
Master

10655A161



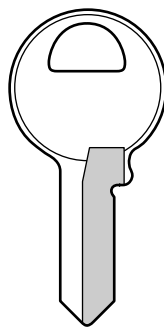
A1176ST, KW10

10655A258




KW1, 1176

10655A163



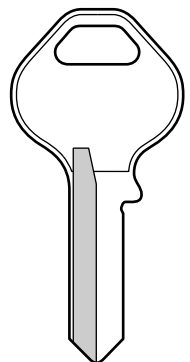
M1, 1092

10655A164



M2, 1092B

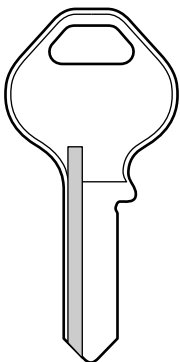
10655A167



M4, 1092V

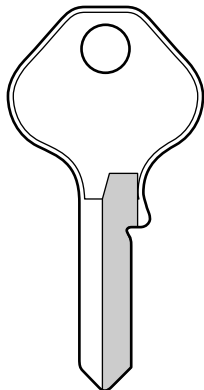
Master

10655A813




M5, 1092VM

10655A165




M10, 1092N

10655A814




M12, 1092D

10655A224



M13, 1092DS

10655A168



MS3R, M1RV, M15, 1092R

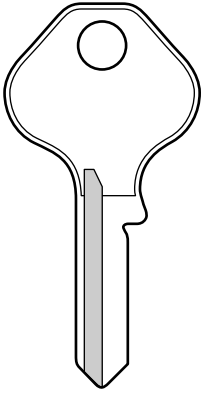
Inch scale provided as a reference for actual size.



Note: Cross section view is from the tip of the key.

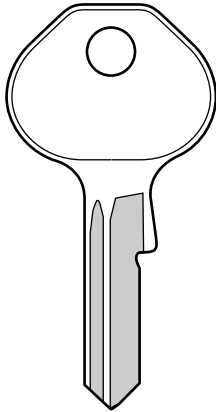
Master

10655A166



MS4R, M16, M27, 1092NR

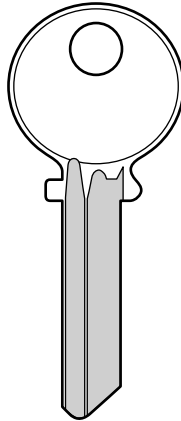
10655A911



M20 M600, 1092-6000

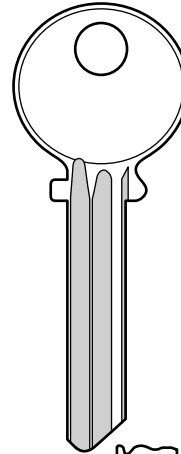
Medeco

10655A259



AIR5, MD7, 1515


10655A171



AIR6, A1515, MD4

National

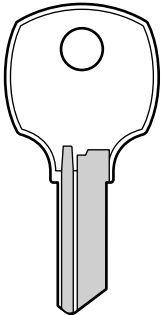
10655A175



D8785, NCR6, RO3, 1069N


National

10655A811



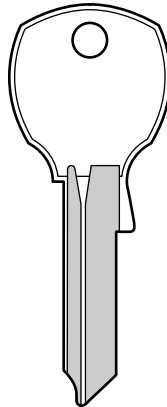
D8787, RO7, 1069G

10655A173



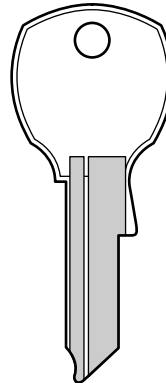
NA6, R1064D

10655A174



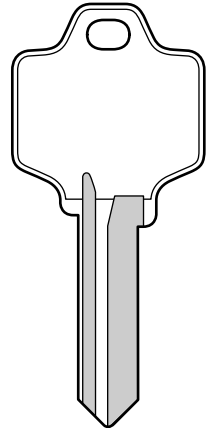
NA12, 1069LB

10655A226



NA14, 1069L

10655A249

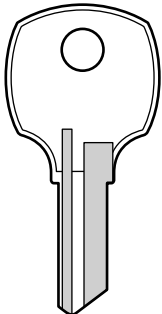


NA25, R1064E

National

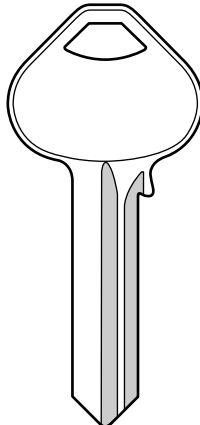
Russwin

10655A225



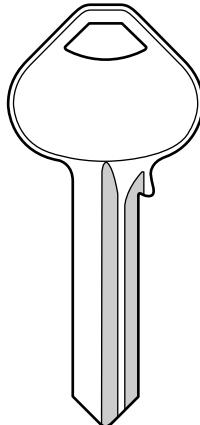
1069H

10655A261



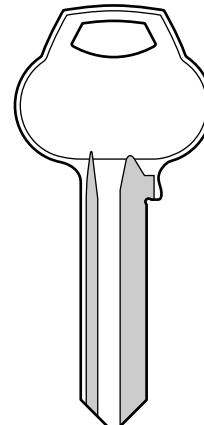
A1011D1, RU46

10655A812



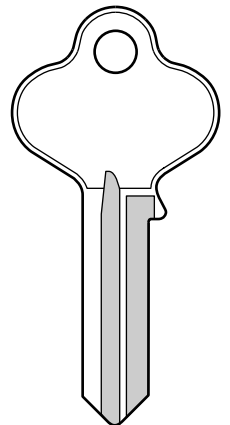
A1011D41, RU46, RU53

10655A181



A1011-L4, CB4, RU101

10655A178



RU4, 1011P

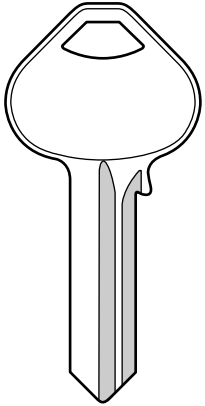
Inch scale provided as a reference for actual size.



Note: Cross section view is from the tip of the key.

Russwin

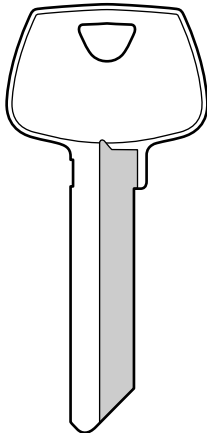
10655A179



RU45, 1011D1

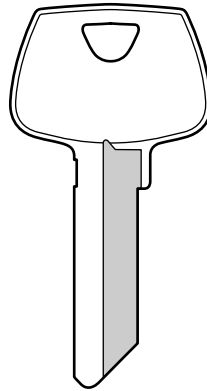
Sargent

10655A183



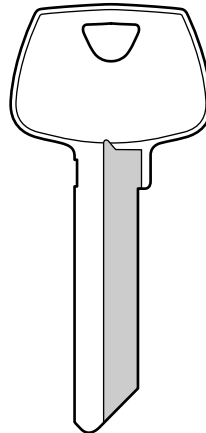
S22, O1007LA

10655A184



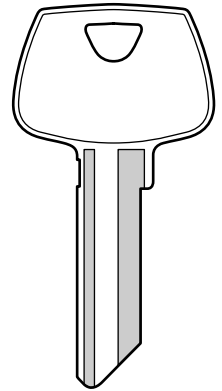
S22½, 1007LA

10655A185



S26, SAR26R, O1007LF

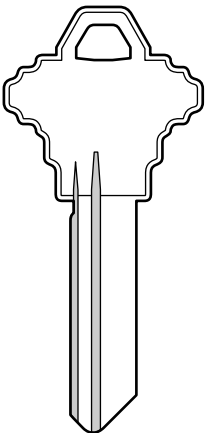
10655A251



S68, 1010N

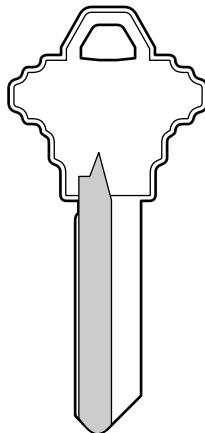
Schlage

10655A192



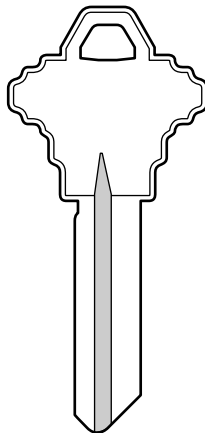
A1145EF, SC24, SH6

10655A194



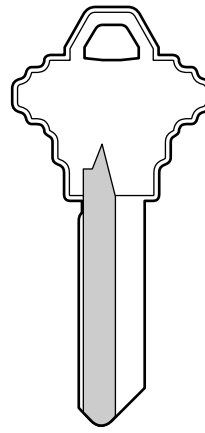
A1145F, SC10, SH7

10655A262



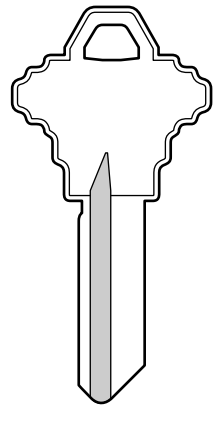
A1145E, SC9

10655A913



A1145L, SC20

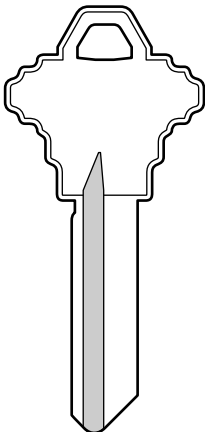
10655A187



SC1, 1145

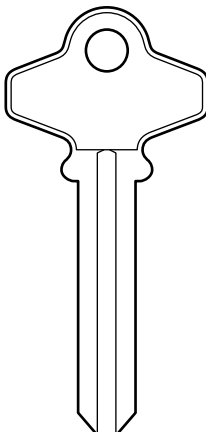
Schlage

10655A188



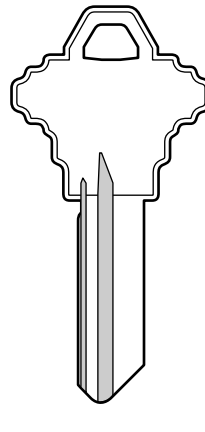
SC4, 1145A

10655A253



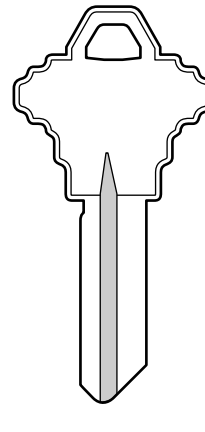
SC6, 1307A

10655A252



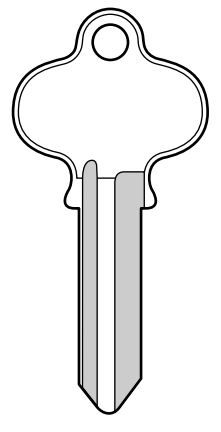
SC7, 1145F

10655A189



SC8, 1145E

10655A193



SE1, 1022

Segal


Inch scale provided as a reference for actual size.



Note: Cross section view is from the tip of the key.

Timberline

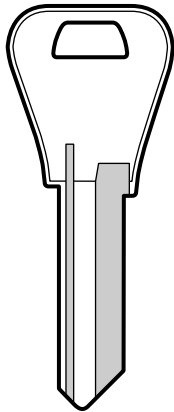
10655A195



IL11, 1043J

Weiser

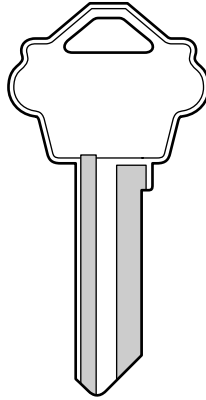
10655A197



WR3, 1054WB

Weslock

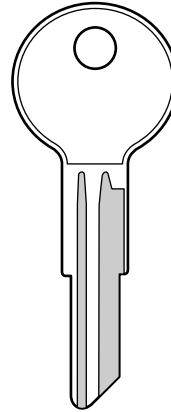
10655A263



WK2, 1175N

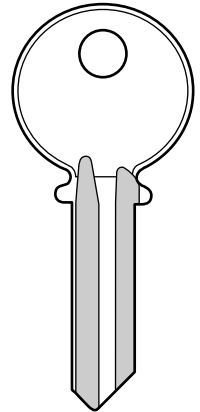
Yale

10655A4



L1122A, YA78, Y101

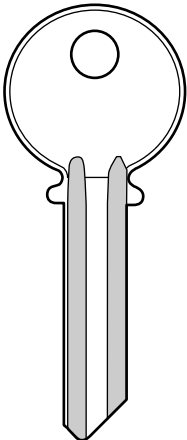
10655A206



Y1, 999

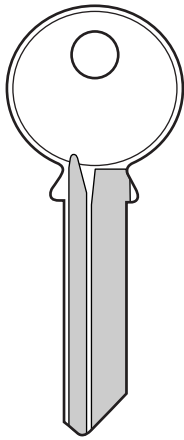
Yale

10655A207



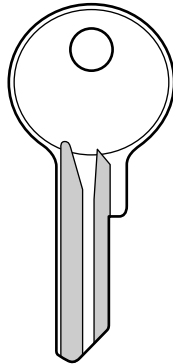
Y2, 999A

10655A817



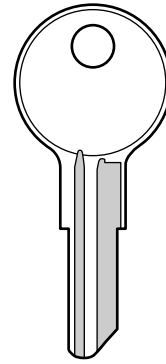
Y4, 998

10655A5




Y6, 997X

10655A208



Y11, O1122


10655A209



Y12, O1122A


Yale

10655A1



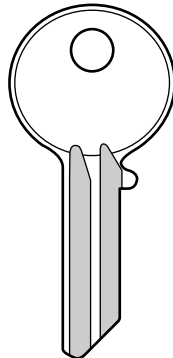
Y13, O1122R

10655A2



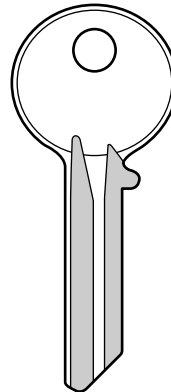
Y14, O122AR

10655A818



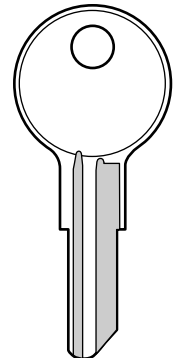
Y52, Y152, 997E

10655A3



Y54, O997E

10655A816



Y103, O1122B