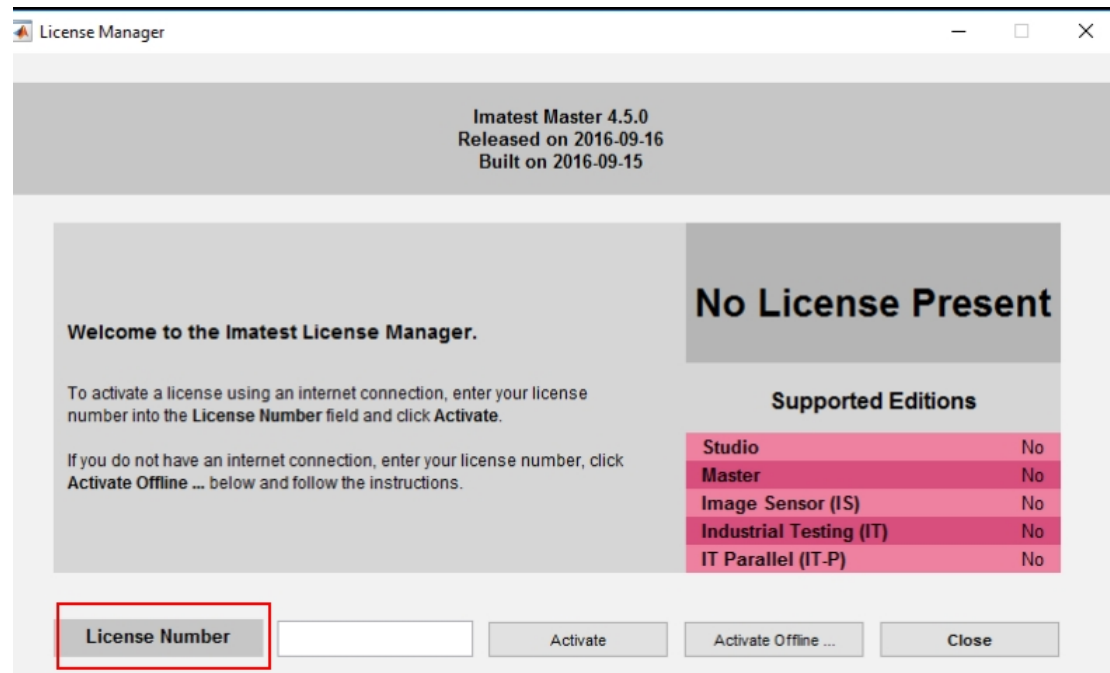


Imatest license 在线激活

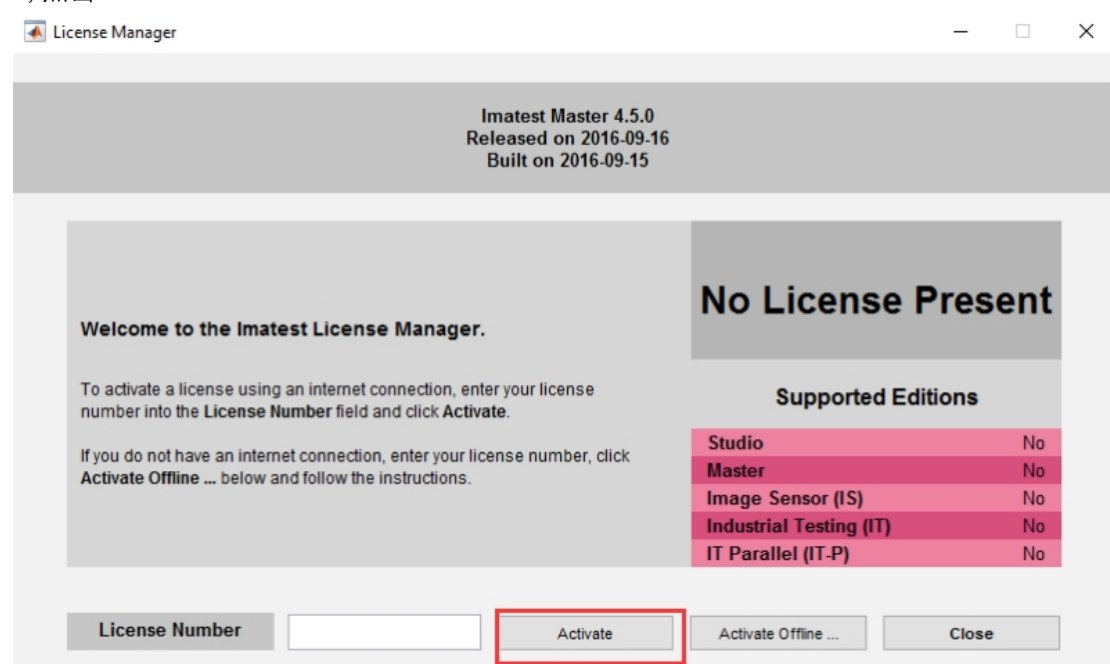
Imatest 可以被安装在很多电脑上，但是 Iatest license 只能同时在一台计算机上激活，如果要运行 Iatest, 你必须提供 license, 如果你的计算机是连接网络，你可以按照一下的步骤进行激活，如果断开网络模式，可以转到离线激活模式。如果你要将已经激活计算机想要转移到另一台计算机，首先要执行在线停用或离线反激活进行 license 停用，[Floating Licenses](#) 跟在线激活一样的步骤。

打开 Master 软件，首先点击 help 打开 Iatest License Manager



输入您购买后邮件发给您的 License number

1, 点击 Activate





The image shows a software window titled "Customer Login". Inside the window, the main heading is "License Registration". Below the heading, there is a text prompt: "Please enter the email address and password for your license. This is the same as your Customer Portal login." There are two input fields: "Email Address:" and "Password:". Below these fields are four buttons: "Login", "Cancel", "Forgot your password?", and "Create New Account".

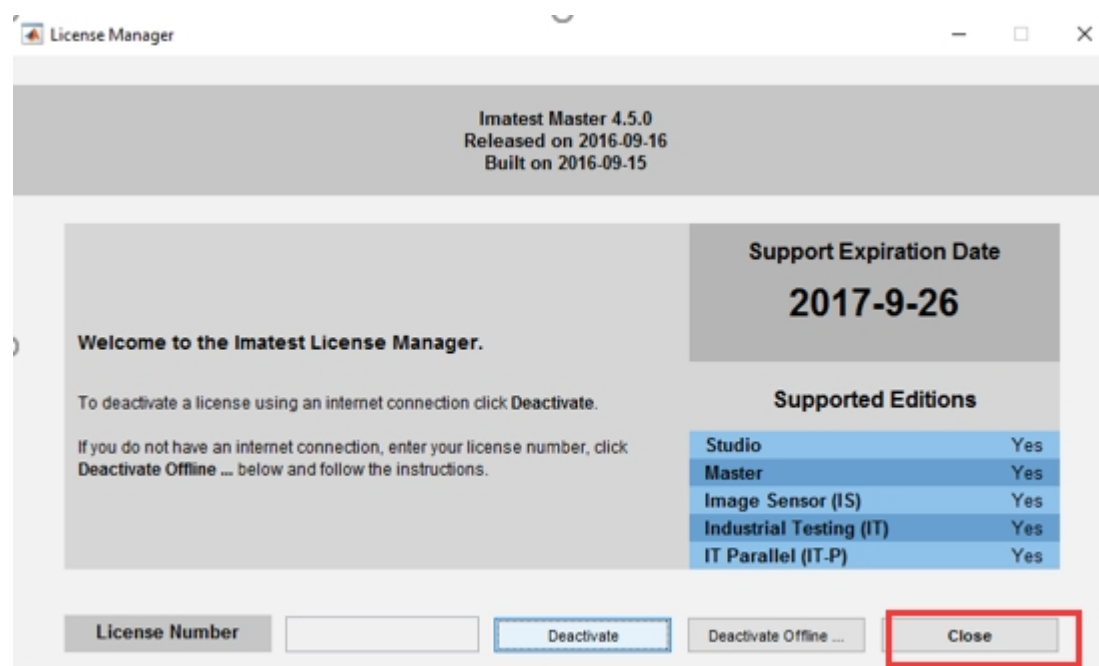
- 2, 如果你已经注册了账号，直接登陆，跳转到第 6 步直接激活，你也可以点击 Forget your password?来恢复密码。如果无法登陆，[请联系 licensing@imatest.com](mailto:licensing@imatest.com)。
- 3, 如果你还没有创建一个账号，点击 Create New Account.

The image shows a "Create an Account" form. It is divided into two sections: "Personal Information" and "Login Information". The "Personal Information" section contains fields for "First Name*", "Last Name*", and "Email Address*". The "Login Information" section contains fields for "Password*" and "Confirm Password*". At the bottom left, there is a button labeled "> SUBMIT". At the bottom right, there is a link labeled "< Back" and a note "* Required Fields".

- 4, 创建一个账号，同时注意记住您的密码。
- 5, 输入账号登陆成功。



6, 激活成功, 点击 close.



如果以上内容操作有疑问, 请联系 Support@rdbuy.com



★ 北京--研鼎办事处

联系人: 路静 Annie
电话: 021-50275682
邮箱: sales@rdbuy.com

★ 上海--上海研鼎信息技术有限公司

联系人: 刘红伟 Jacky
电话: 021-50275655
邮箱: sales@rdbuy.com

★ 深圳--研鼎办事处

联系人: 肖冯力 Leon
电话: 15889619096
邮箱: Leon.xiao@rdbuy.com