

Superstore Sales and Profit Report

66.65M

Sales

9.22M

Profit

654.86K

Units Sold

Products

Select all

Amarilla

Carretera

Montana

Paseo

Velo

VTT

Country

United States of America

Velo

Paseo

Montana

Mexico

Velo

Paseo

Montana

Germany

Velo

Paseo

Montana

France

Velo

Paseo

Montana

Canada

Velo

Paseo

Montana

Total

Channel Partners

Enterprise

Gove

154,223.94

3,198,745.00

4,64

26,199.60

1,299,215.00

6

83,878.98

865,668.75

2,8

44,145.36

1,033,861.25

1,1

150,620.52

2,083,281.25

4,83

28,434.00

672,087.50

6

53,551.80

1,071,283.75

3,5

68,634.72

339,910.00

6

148,790.28

2,050,410.00

6,54

60,088.68

437,547.50

2,8

43,462.80

1,115,385.00

1,9

45,238.80

497,477.50

1,7

190,751.58

1,997,206.25

6,00

33,886.44

379,543.75

2,3

108,600.78

1,250,380.00

2,5

48,264.36

367,282.50

1,1

254,896.68

2,134,298.75

6,10

34,315.32

792,843.75

1,3

165,020.04

965,142.50

3,9

55,561.32

376,312.50

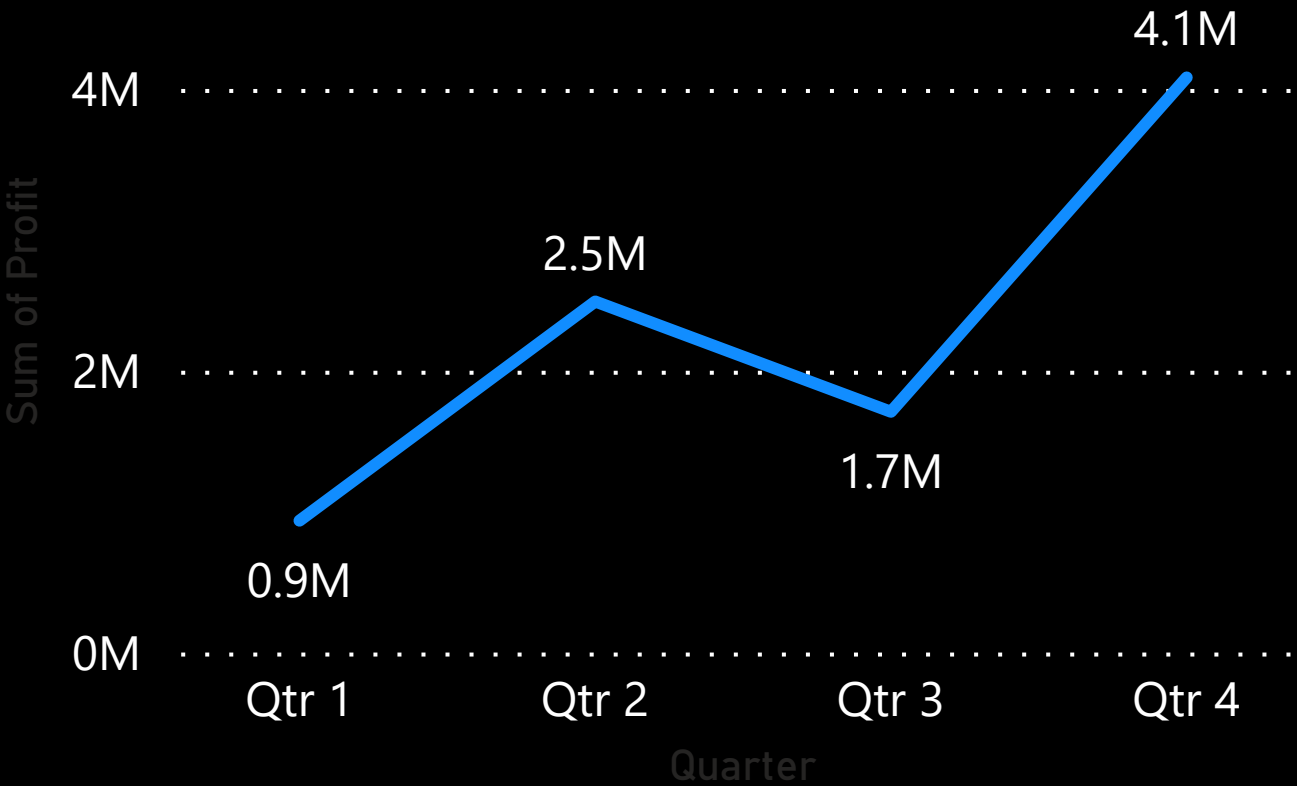
8

899,283.00

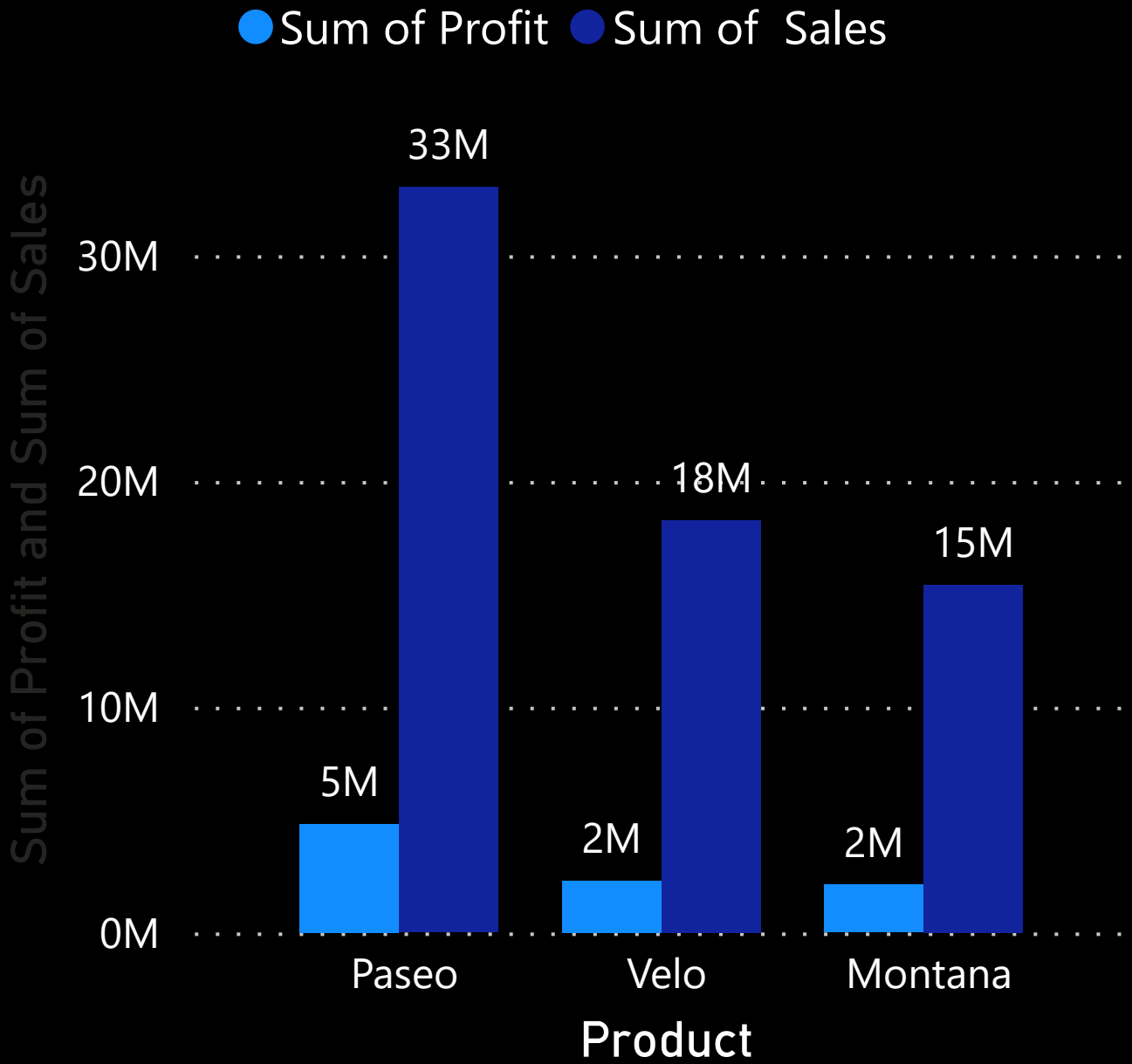
11,463,941.25

28,24

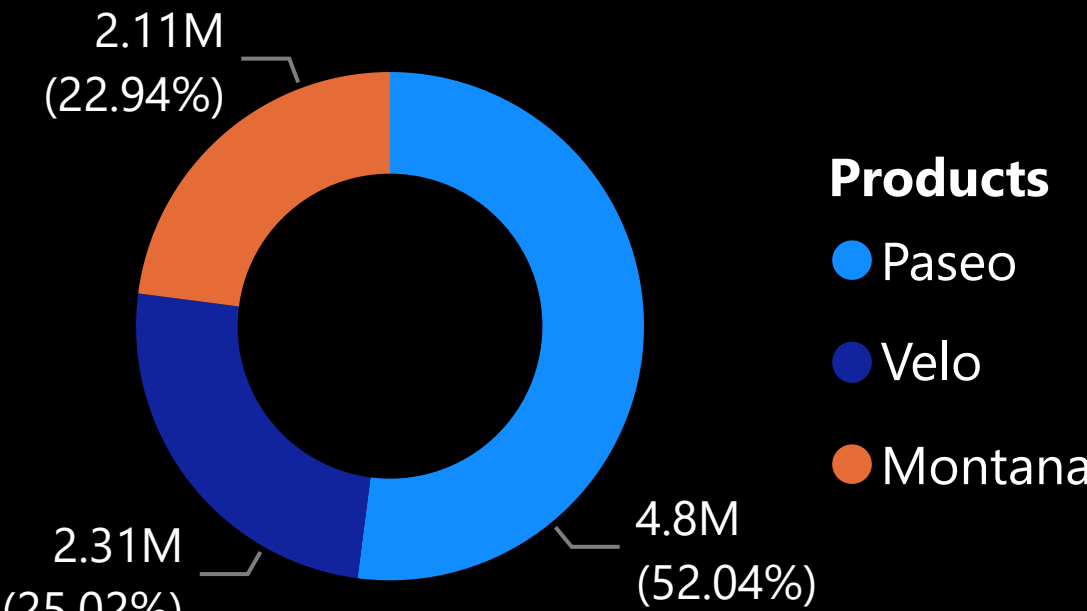
Profit by Quarter



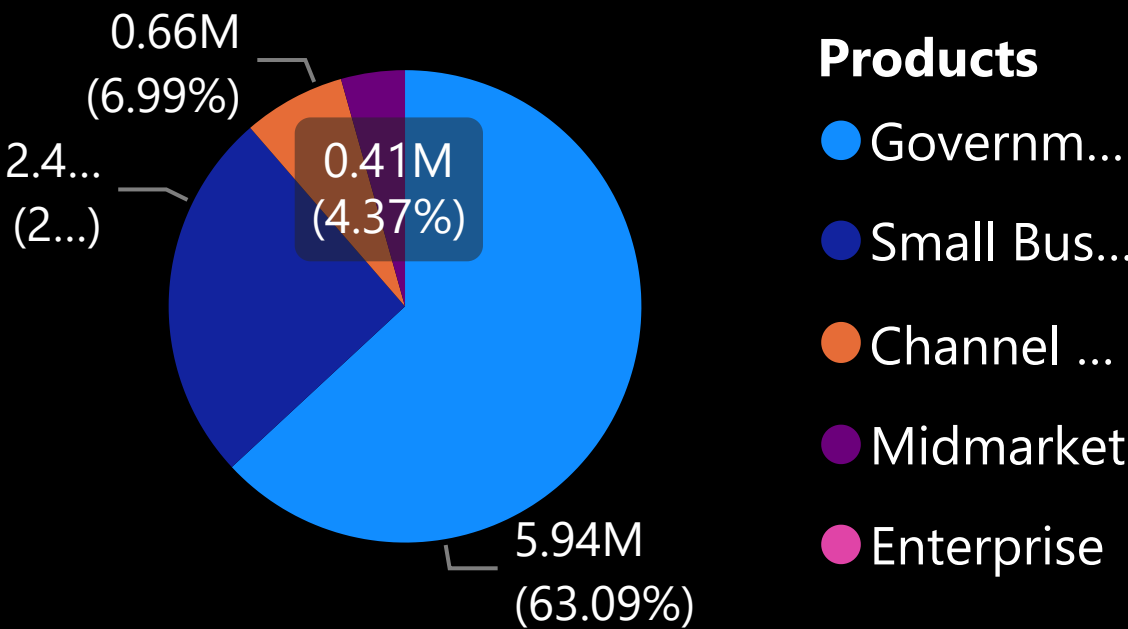
Profit and Sales by Product



Profit by Product



Profit by Segment



Profit by Region

