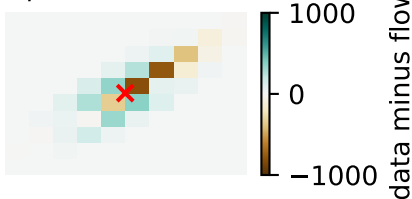
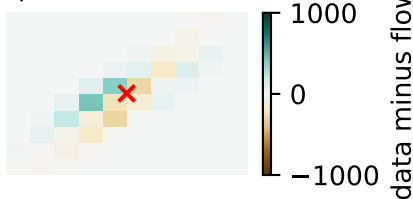


difference between histograms of test set and flow samples (#samples = 10k)

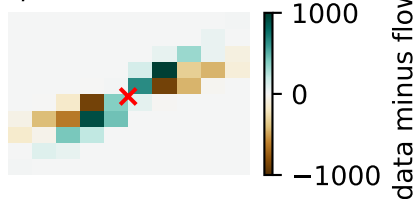
$$\mu = [15.2, 9.5]$$



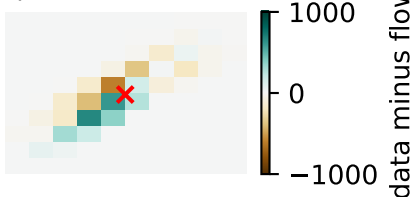
$$\mu = [6.67, 12.3]$$



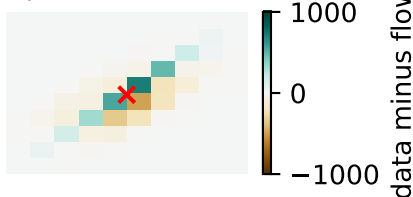
$$\mu = [12.3, 15.2]$$



$$\mu = [6.67, 15.2]$$



$$\mu = [3.83, 9.5]$$



$$\mu = [6.67, 3.83]$$

